

Run Statistics May 2021

Engine Responses: 644 Total Calls

Medical Aid- 379

Fire- 50

Traffic Collision- 71

Public Assist- 47

Misc- 69

Move/Cover - 28

Medic Units: 1,085 Total Calls

Medical Aid- 580

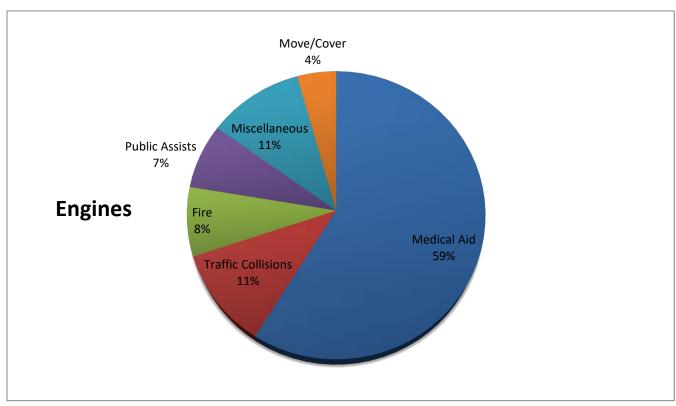
<u>Fire-</u> 24

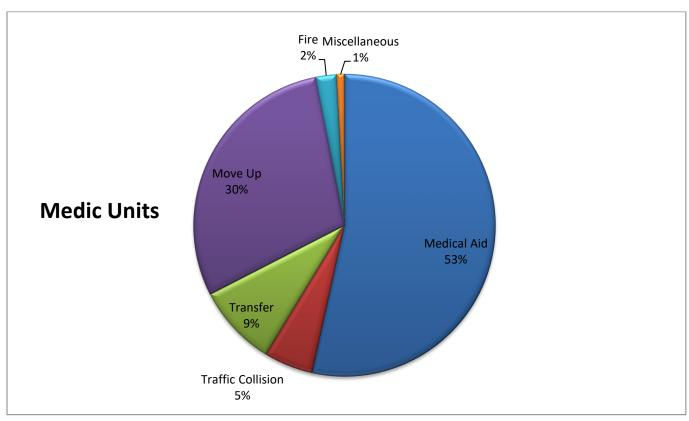
Traffic Collision- 57

Transfer- 95

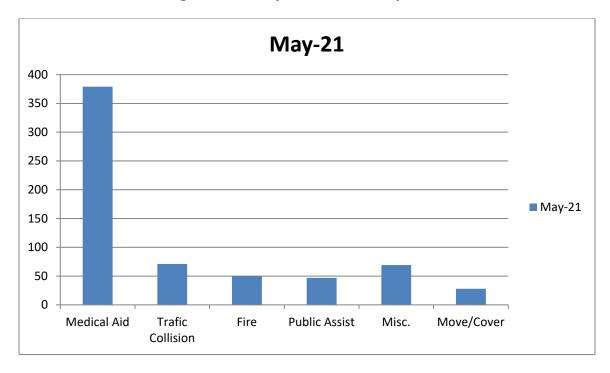
<u>Misc-</u> 9

Move/Cover - 320

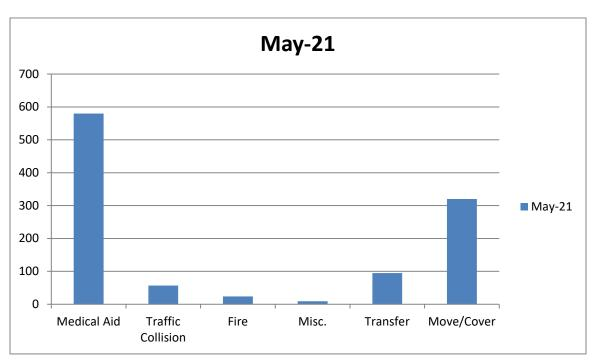




Engine Monthly Statistics Comparison



Medic Unit Monthly Statistics Comparison





Station 17 Run Review May 2021

ENGINE 17: 101 Total Calls

Medical Aid- 58

Fire- 8

Traffic Collision- 11

Public Assist- 9

Misc- 15

Move/Cover - 0

MEDIC 17: 119 Total Calls

Medical Aid- 101

Fire- 4

Traffic Collision- 11

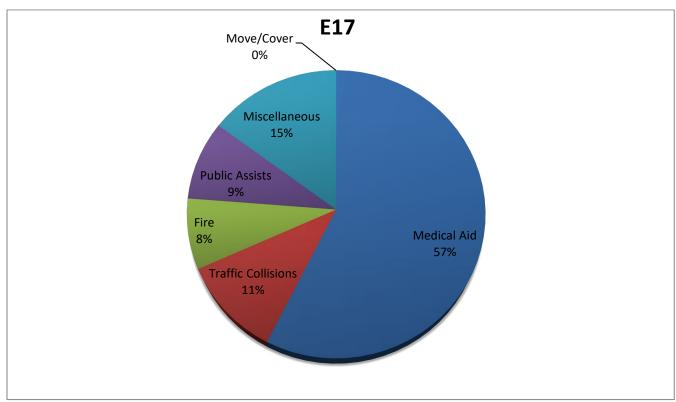
Transfer- 22

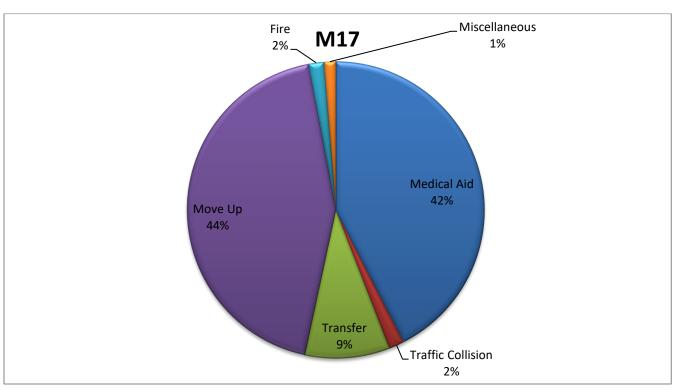
Misc- 3

Move/Cover - 104

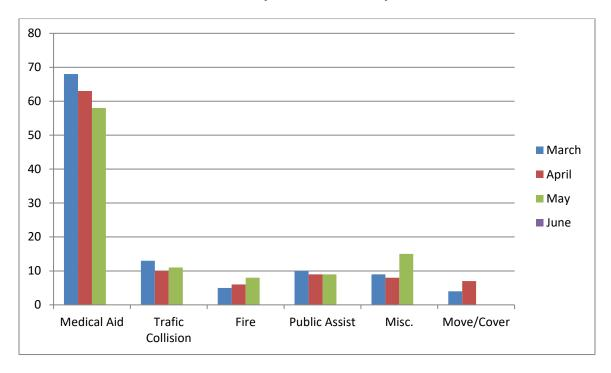
M17 CQI Statistics: 85/85 - 100%

E17 CQI Statistics: 14/14 - 100%

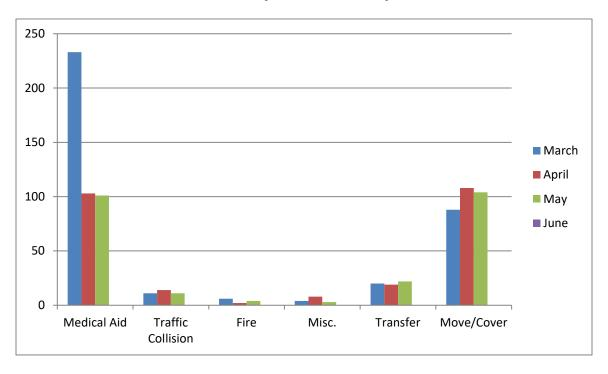




E17 Monthly Statistics Comparison



M17 Monthly Statistics Comparison





Station 19 Run Review May 2021

ENGINE 19: 89 Total Calls

Medical Aid- 47

Fire- 6

Traffic Collision-9

Public Assist- 6

Misc- 12

Move/Cover - 9

MEDIC 19: 126 Total Calls

Medical Aid- 110

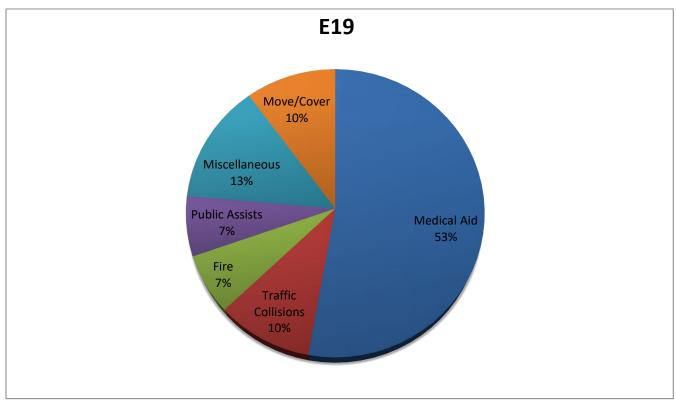
Fire- 2

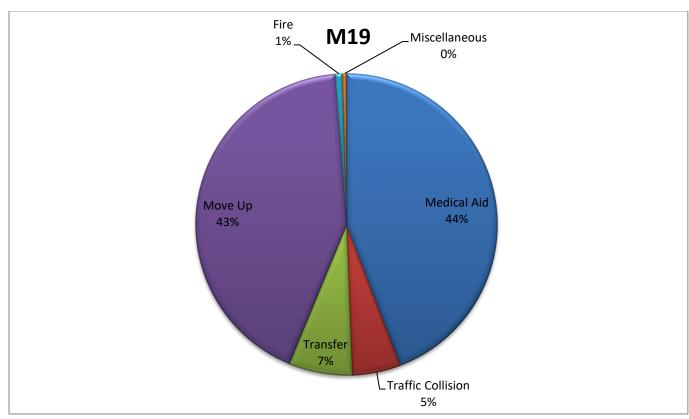
Traffic Collision- 13

Transfer- 17

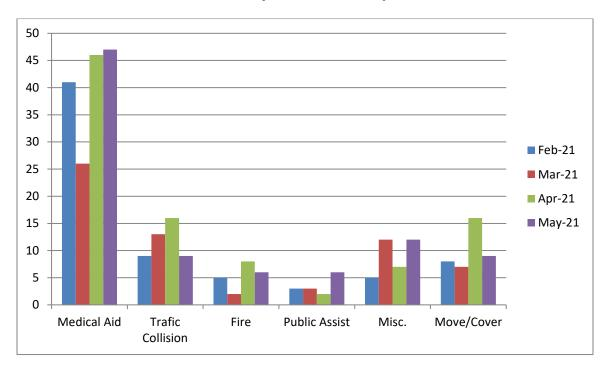
Misc- 1

Move/Cover - 106

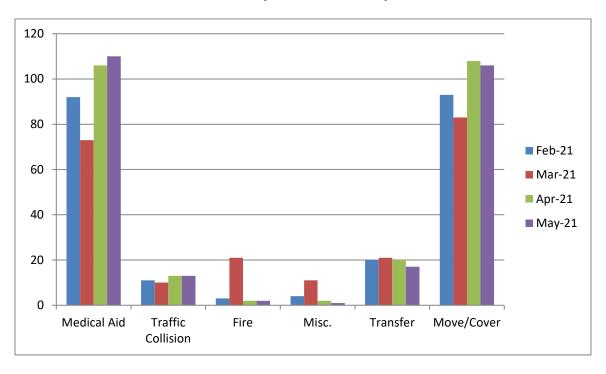




E19 Monthly Statistics Comparison



M19 Monthly Statistics Comparison





El Dorado County Fire Protection

District

Station 25 Run Review May 2021

ENGINE 25: 280 Total Calls

Medical Aid- 188

Fire- 16

Traffic Collision- 21

Public Assist- 25

Misc- 22

Move/Cover - 5

MEDIC 25: 263 Total Calls

Medical Aid- 218

Fire- 7

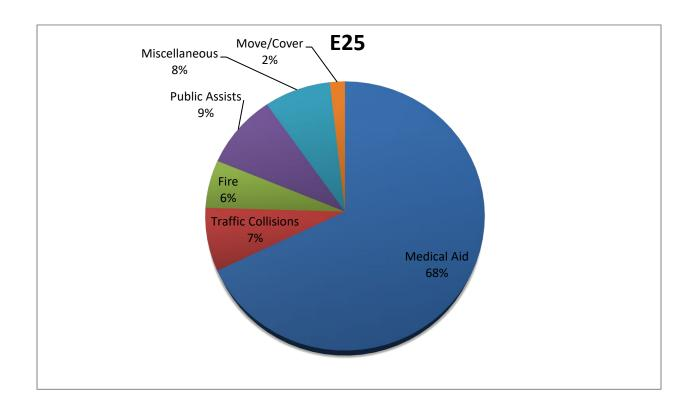
Traffic Collision- 16

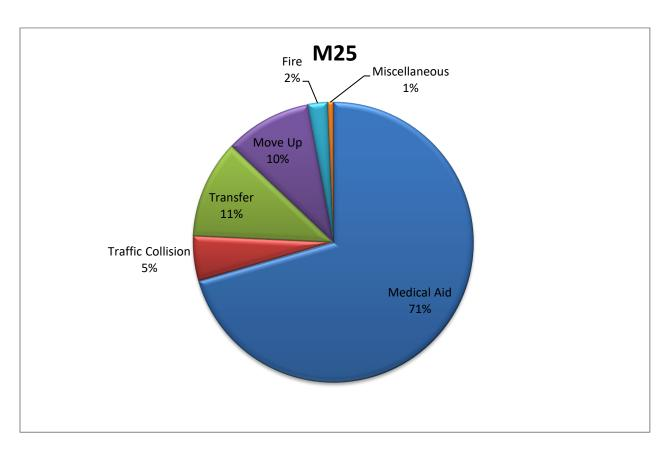
Transfer- 35

Misc-1

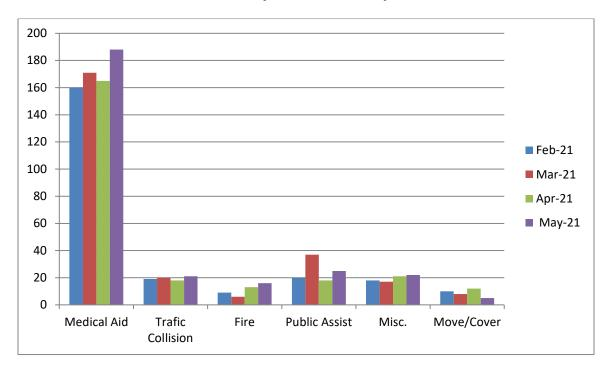
Move/Cover - 31

CQI Statistics: 192/195 – 98%

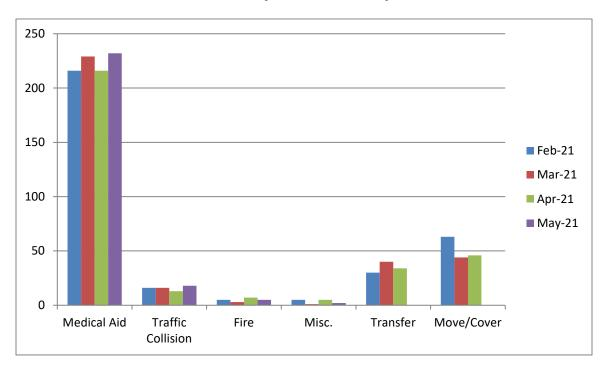




E25 Monthly Statistics Comparison



M25 Monthly Statistics Comparison





Station 28 Run Review May 2021

ENGINE 28: 134 Total Calls

Medical Aid- 60

<u>Fire-</u> 17

Traffic Collision- 25

Public Assist- 6

Misc- 12

Move/Cover - 14

MEDIC 28: 283 Total Calls

Medical Aid- 151

<u>Fire-</u> 11

Traffic Collision- 17

Transfer- 21

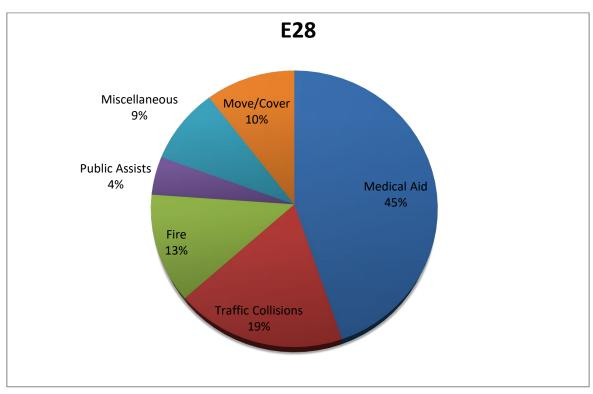
Misc- 4

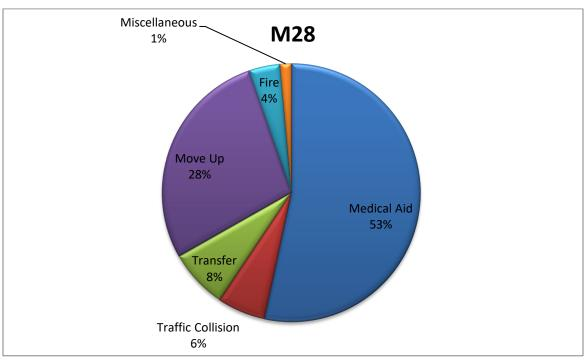
Move/Cover - 79

CQI Statistics:

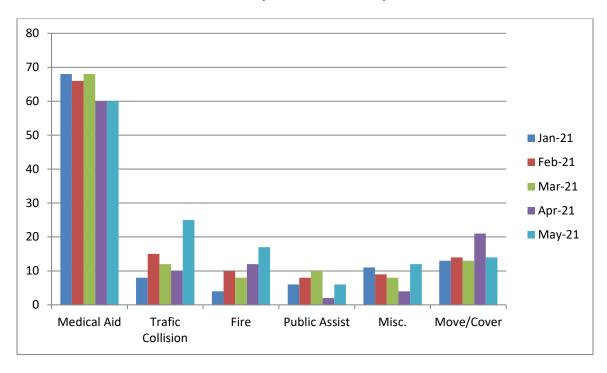
M28: 97/106 - 92%

<u>E28</u>: 1/7 − 0.7%

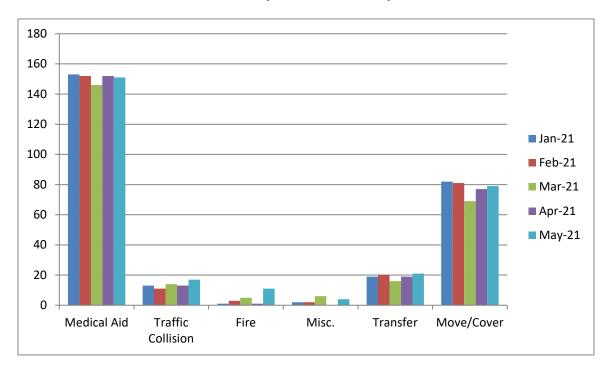




E28 Monthly Statistics Comparison



M28 Monthly Statistics Comparison





Station 72 Run Review MAY

ENGINE 72: 43 Total Calls

Medical Aid- 26

Fire- 3

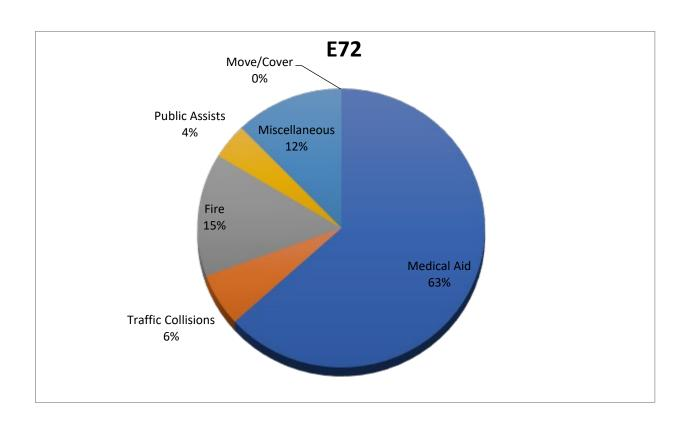
Traffic Collision- 5

Public Assist- 1

Misc- 8

Move/Cover - 0

CQI Statistics: 5/5 – 100%



E72 Monthly Statistics Comparison

