

February 2024

Run Statistics – Engines & Medics



Engine Companies:

Engine 17: 98 Engine 19: 60 Engine 25: 303 Engine 28: 105 Engine 72: 31 **Total Respon39ses: 597** Medic Units: Medic 17: 242 Medic 19: 201 Medic 25: 301 Medic 28: 231 Medic 49: 265 *Total Responses: 1240*



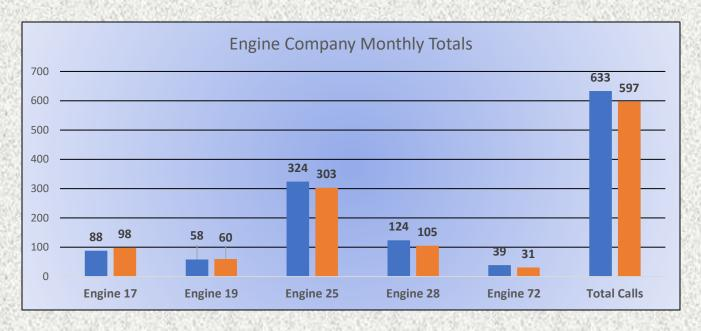


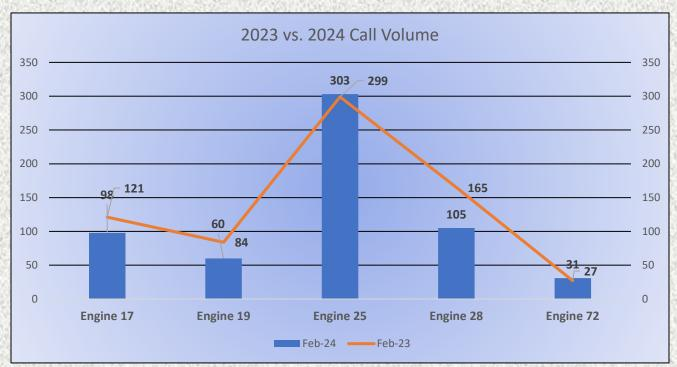






Monthly Run Statistics and Yearly Comparison February 2024 Engine Companies and Medic Units

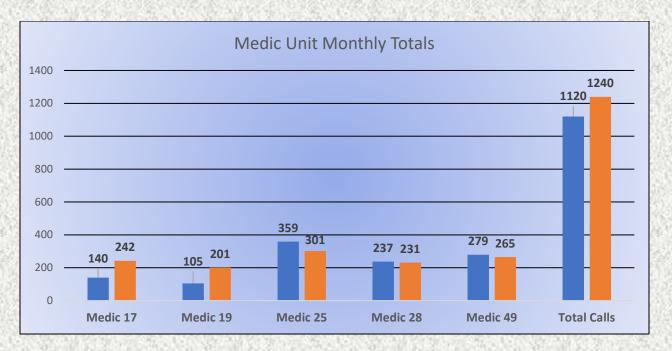


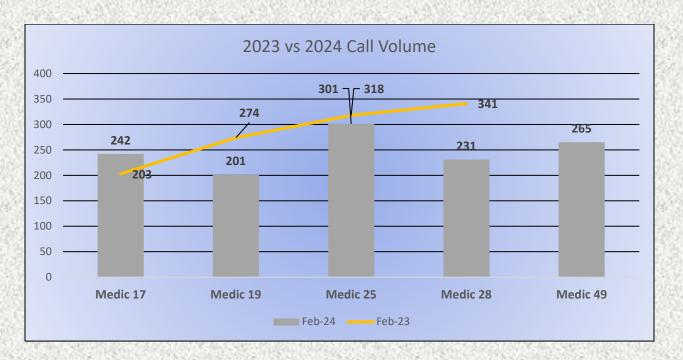


날옷 물법도 전자 아님은 물법도 전자 아님은 물법도 전자.



Monthly Run Statistics and Yearly Comparison February 2024 Engine Companies and Medic Units







Station 25 Run Statistics February 2024



ENGINE 25: 303 Total Calls Medical Aid- 235 Fire- 2 Traffic Collision- 12 Public Assist - 17 Misc. - 29 Move/Cover - 8



MEDIC 25: 301 Total Calls Medical Aid- 243 Fire- 6 Traffic Collision- 7 Transfer -11 Misc.- 6 Move/Cover - 28





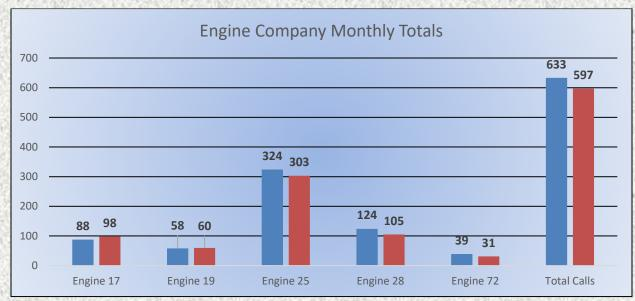


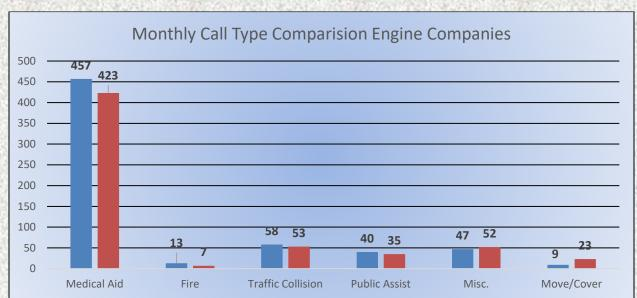




Monthly Run Statistics and Call Break Down February 2024 Engine Companies and Medic Units

Total Responses for Engine Companies: 597



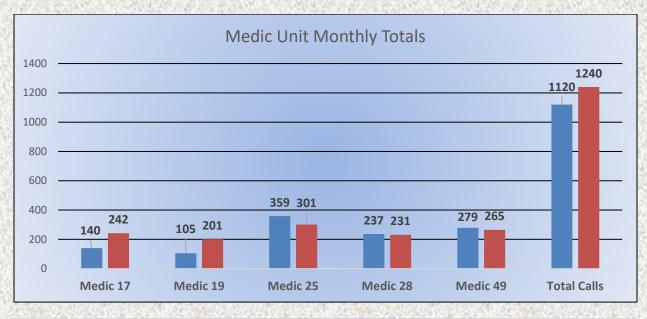








Total Responses for Medic Units: 1,240



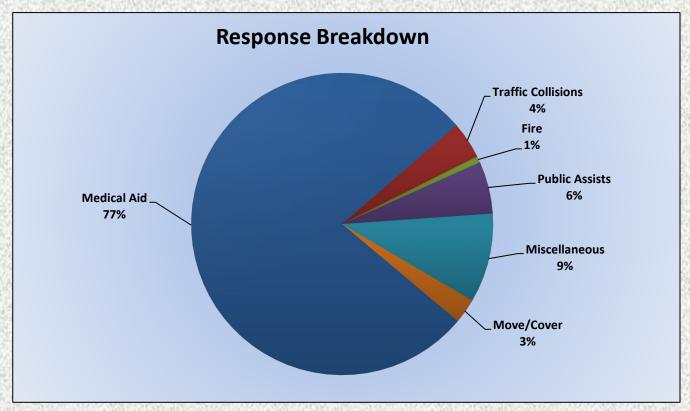
292 315 8 11 **Medical Aid** Fire **Traffic Collision** Transfer Misc Move / Cover

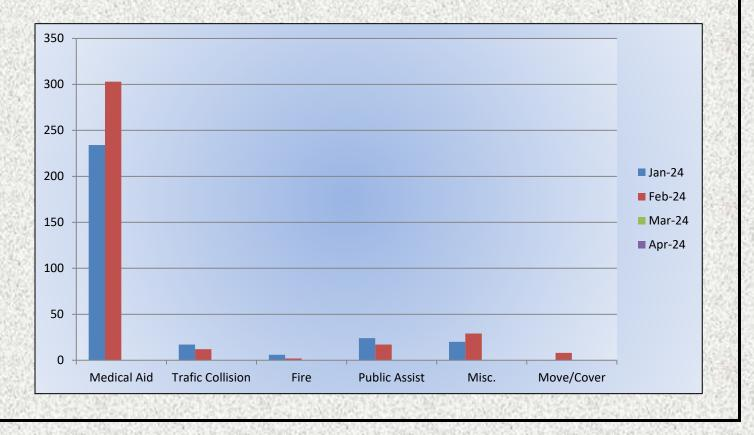
Monthly Call Type Comparision Medic Units



Engine 25 Monthly Statistics Comparison



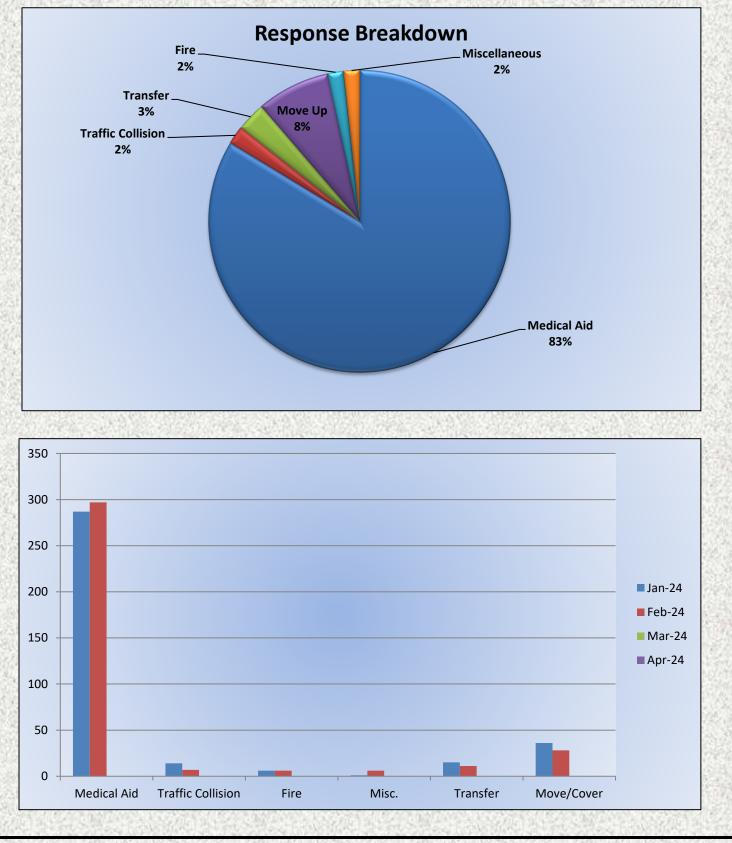






Medic 25 Monthly Statistics Comparison



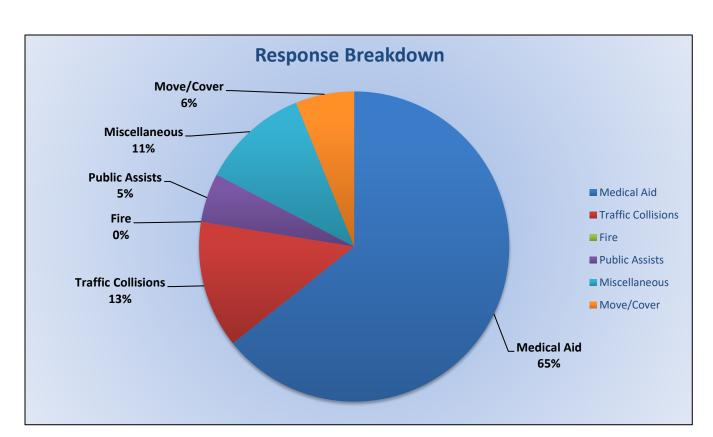




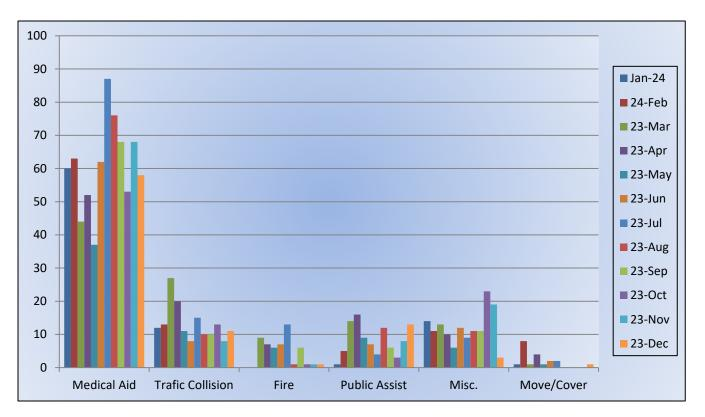
Station 17 Run Review February 2024

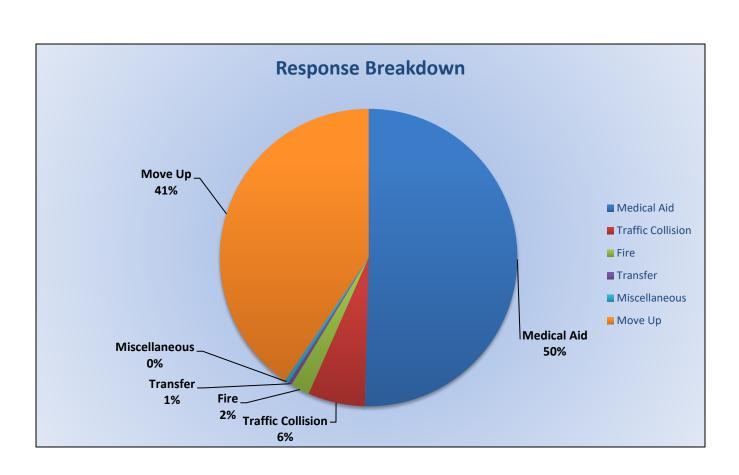
ENGINE 17: 98 Total Calls <u>Medical Aid-</u> 63 <u>Fire-</u> 0 <u>Traffic Collision-</u> 13 <u>Public Assist-</u> 5 <u>Misc-</u> 11 <u>Move/Cover - 6</u>

MEDIC 17: 242 Total Calls <u>Medical Aid</u>- 122 <u>Fire- 5</u> <u>Traffic Collision-</u> 15 <u>Transfer-</u> 1 <u>Misc-</u> 1 <u>Move/Cover -</u> 98

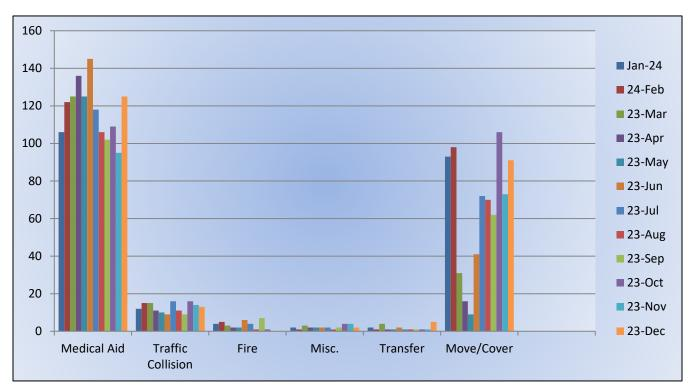


E17 Monthly Statistics Comparison





M17 Monthly Statistics Comparison

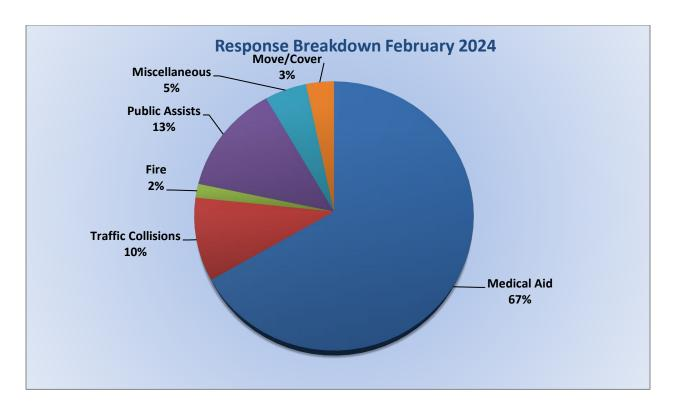




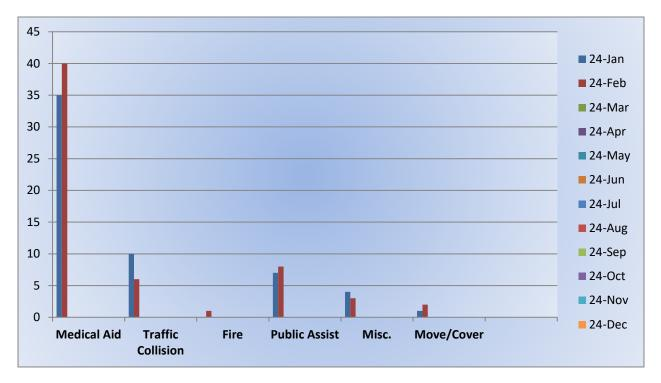
Station 19 Run Review February 2024

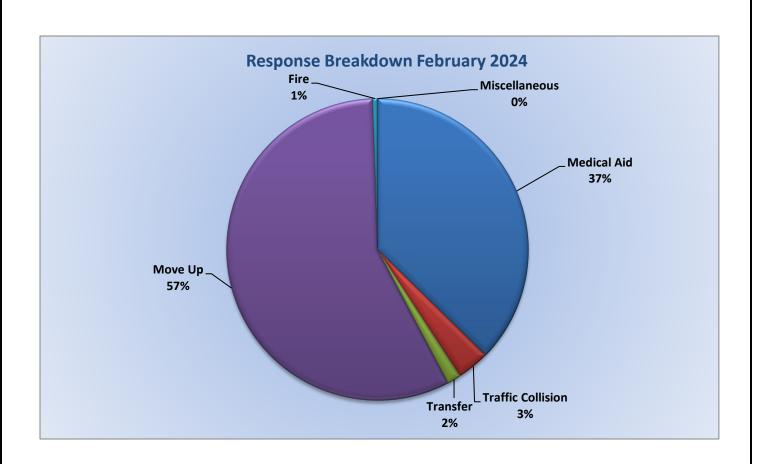
ENGINE 19: 60 Total Calls <u>Medical Aid-</u> 40 <u>Fire-</u> 1 <u>Traffic Collision-</u> 6 <u>Public Assist-</u> 8 <u>Misc-</u> 3 <u>Move/Cover -</u> 2

MEDIC 19: 201 Total Calls <u>Medical Aid-</u> 75 <u>Fire-</u> 1 <u>Traffic Collision-</u> 7 <u>Transfer-</u> 3 <u>Misc-</u> 0 <u>Move/Cover -</u> 115

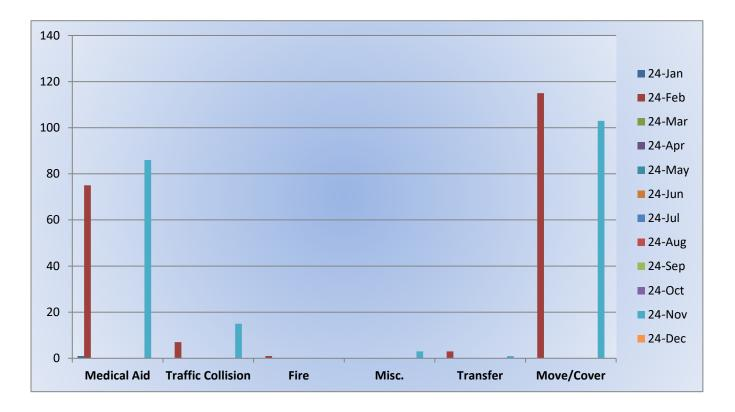


E19 Monthly Statistics Comparison





M19 Monthly Statistics Comparison

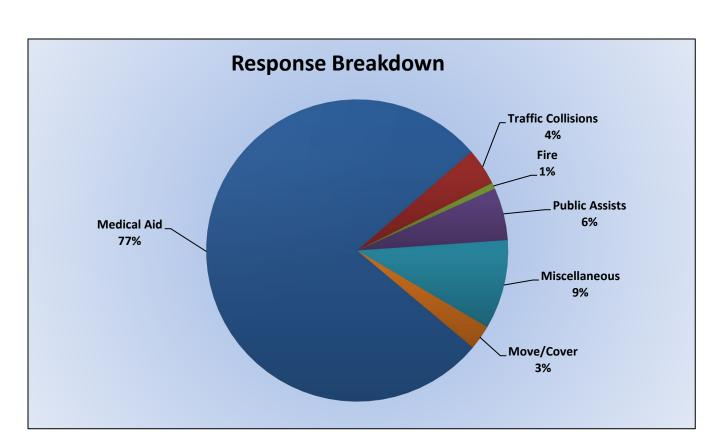




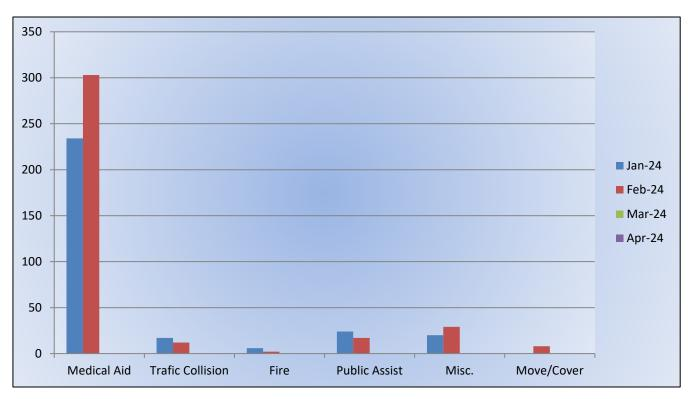
Station 25 Run Review February 2024

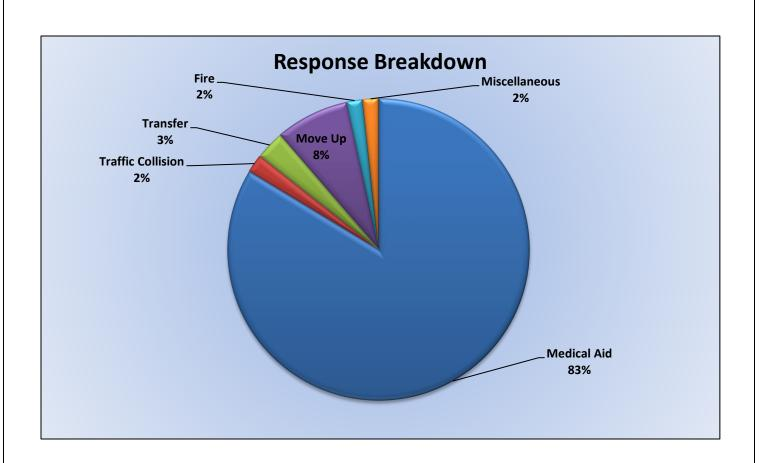
ENGINE 25: 303 Total Calls <u>Medical Aid-</u> 235 <u>Fire-</u> 2 <u>Traffic Collision-</u> 12 <u>Public Assist-</u> 17 <u>Misc-</u> 29 <u>Move/Cover -</u> 8

MEDIC 25: 301 Total Calls <u>Medical Aid-</u> 243 <u>Fire-</u> 6 <u>Traffic Collision-</u> 7 <u>Transfer-</u> 11 <u>Misc-</u> 6 <u>Move/Cover –</u> 28

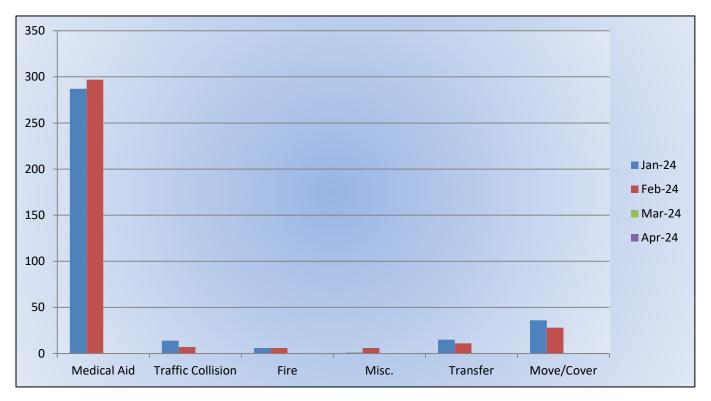


E25 Monthly Statistics Comparison





M25 Monthly Statistics Comparison

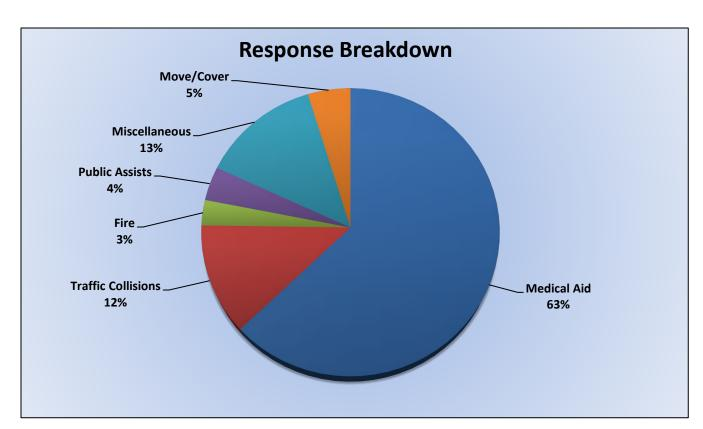




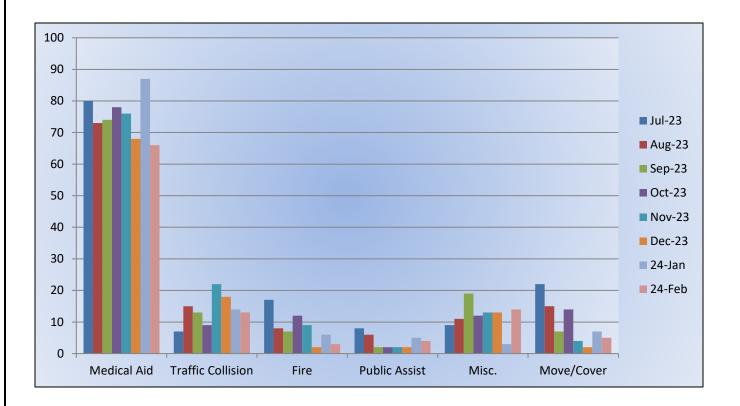
Station 28 Run Review February 2024

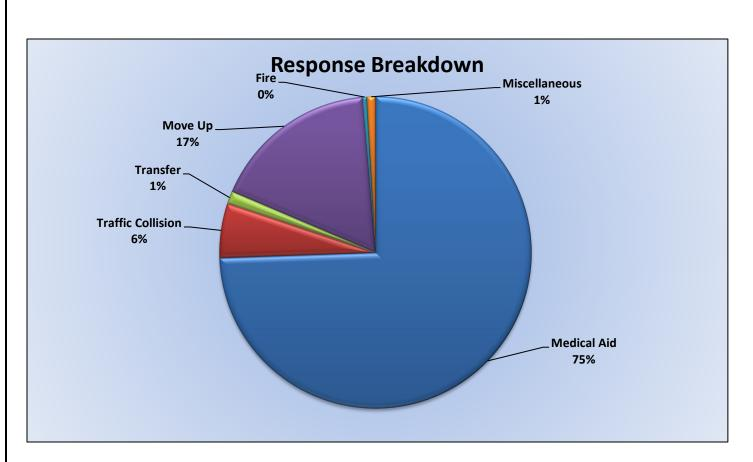
ENGINE 28: 105 Total Calls <u>Medical Aid -</u> 66 <u>Fire -</u> 3 <u>Traffic Collision -</u> 13 <u>Public Assist -</u> 4 <u>Misc -</u> 14 <u>Move/Cover -</u> 5

MEDIC 28: 231 Total Calls <u>Medical Aid-</u> 172 <u>Fire-</u> 1 <u>Traffic Collision-</u>13 <u>Transfer-</u> 3 <u>Misc-</u> 2 <u>Move/Cover –</u> 40

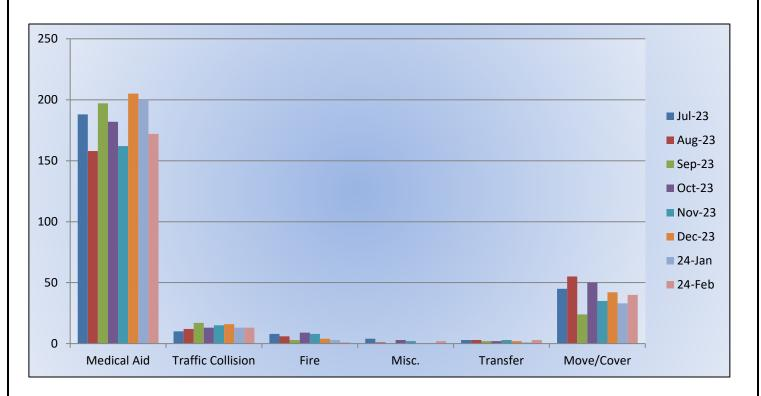


E28 Monthly Statistics Comparison





M28 Monthly Statistics Comparison





Station 72 and Medic 49 Run Review February 2024

ENGINE 72: 31 Total Calls

Medical Aid – 19

<u>Fire</u> – 1

<u>Traffic Collision</u> – 7

<u>Pubilc Assist</u> – 1

<u>Misc</u> – 1

<u>Move/Cover</u> – 2

MEDIC 49: 265 Total Calls

Medical Aid – 207

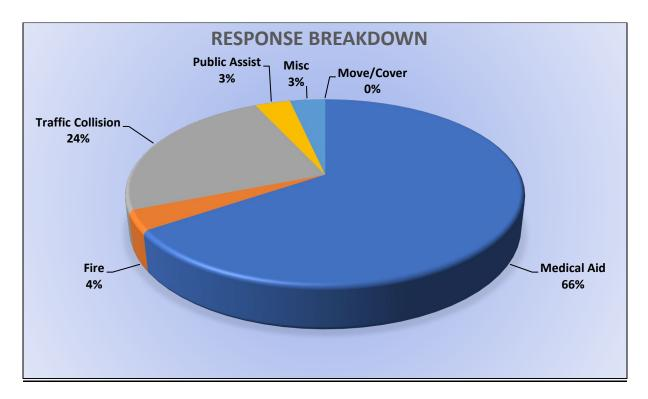
<u>Fire</u> – 2

Traffic Collision – 13

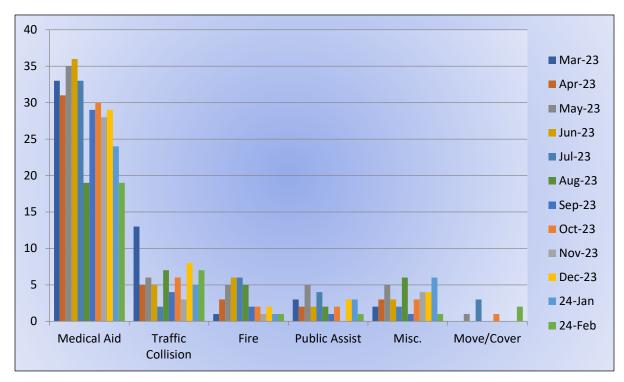
<u>Transfer</u> – 7

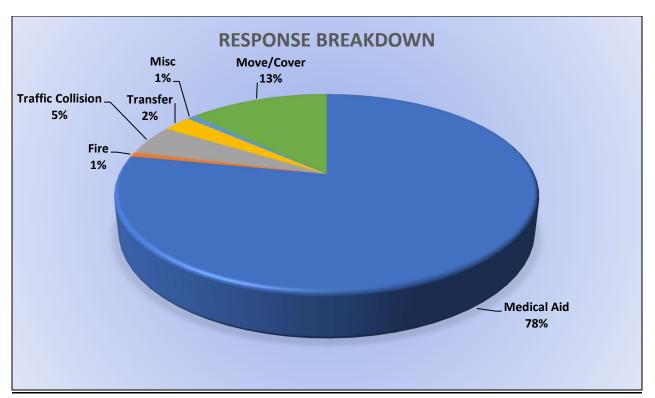
<u>Misc</u> – 2

Move/Cover - 34



E72 Monthly Statistics Comparison





M49 Monthly Statistics Comparison

