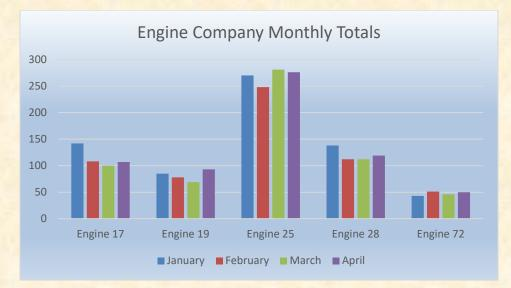
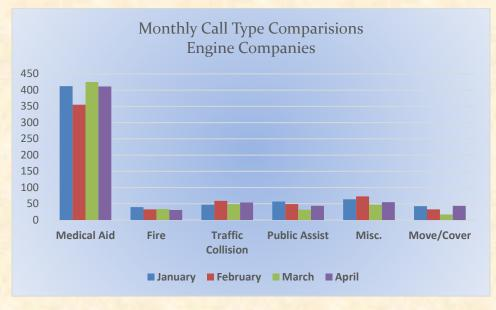
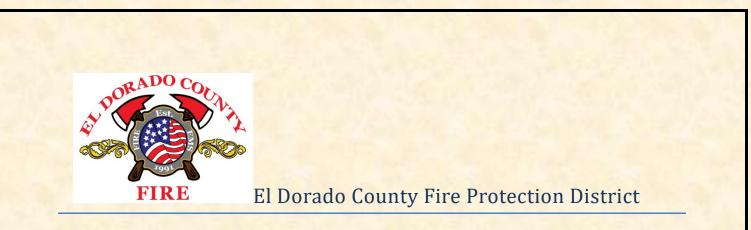


Monthly Run Statistics and Call Break Down – April 2022 Engine Companies and Medic Units

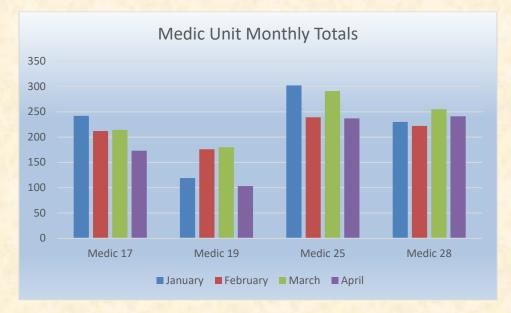
Total Responses for Engine Companies: 645







Total Responses for Medic Units: 754



Monthly Call Type Comparision Medic Units





Station 25 Run Review April 2022

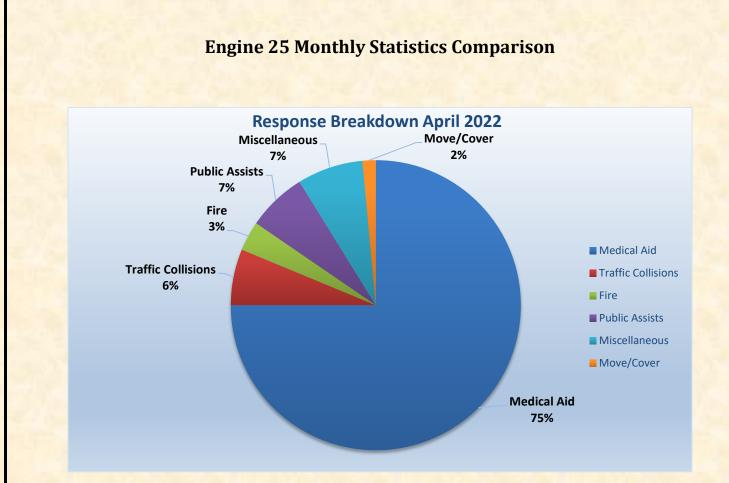


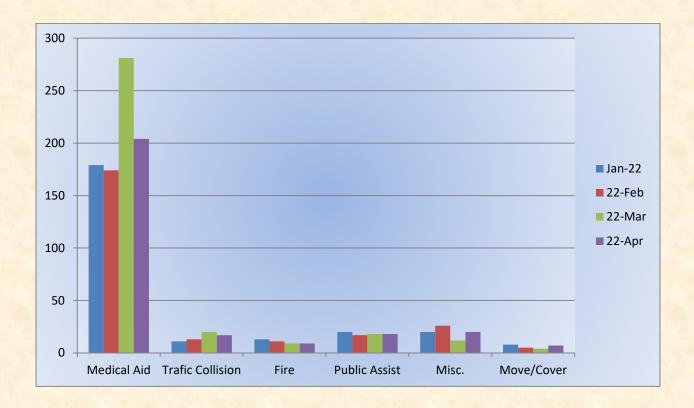
ENGINE 25: 281 Total Calls Medical Aid- 215 Fire- 9 Traffic Collision- 20 Public Assist- 18 Misc- 12 Move/Cover - 4

MEDIC 25: 291 Total Calls Medical Aid- 26 Fire- 7 Traffic Collision- 17 Transfer- 48 Misc-2 Move/Cover – 32

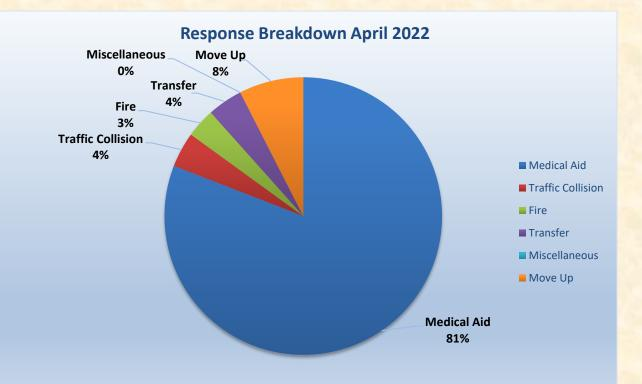


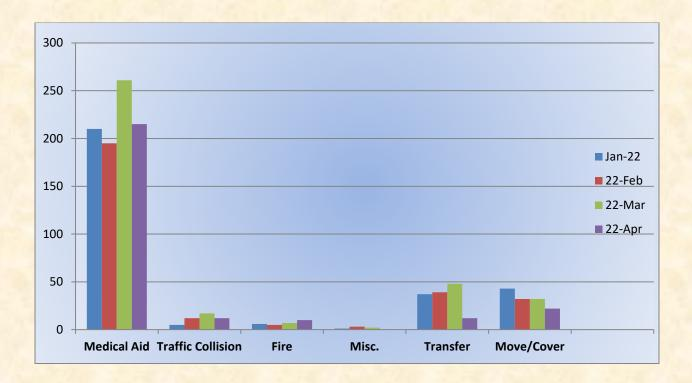






Medic 25 Monthly Statistics Comparison



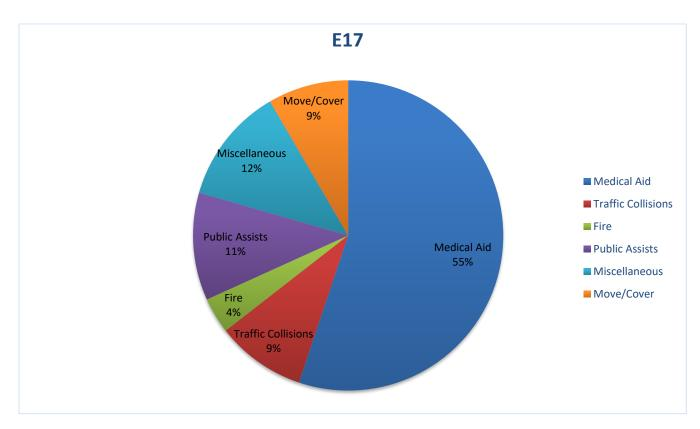


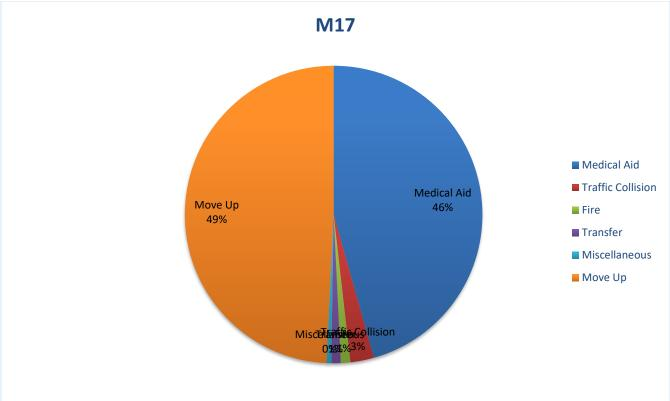


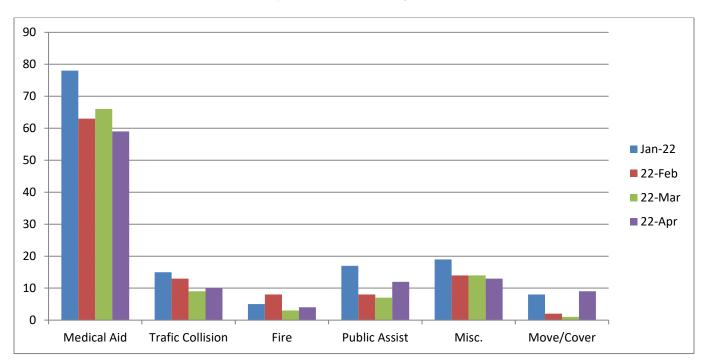
Station 17 Run Review April 2022

ENGINE 17: 107 Total Calls <u>Medical Aid-</u> 59 <u>Fire-</u> 4 <u>Traffic Collision-</u> 10 <u>Public Assist-</u> 12 <u>Misc.-</u> 13 <u>Move/Cover -</u> 9

MEDIC 17: 173 Total Calls <u>Medical Aid-</u> 89 <u>Fire-</u> 2 <u>Traffic Collision-</u> 5 <u>Transfer-</u> 2 <u>Misc.- 1</u> <u>Move/Cover -</u> 74

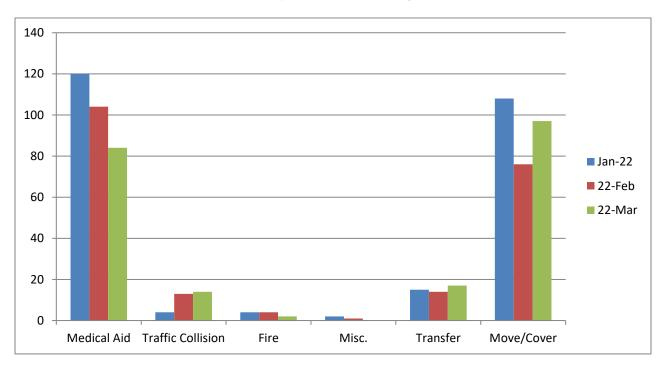






E17 Monthly Statistics Comparison

M17 Monthly Statistics Comparison

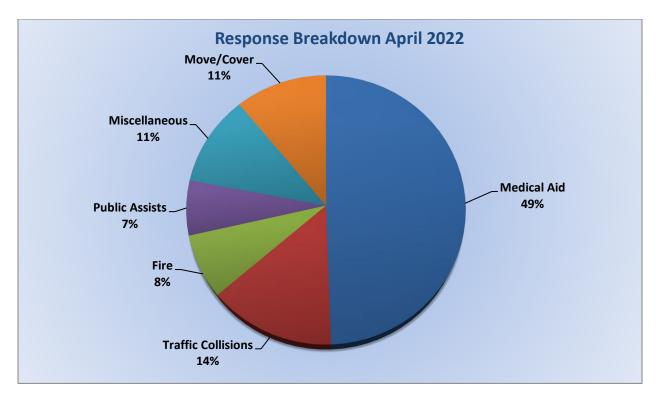




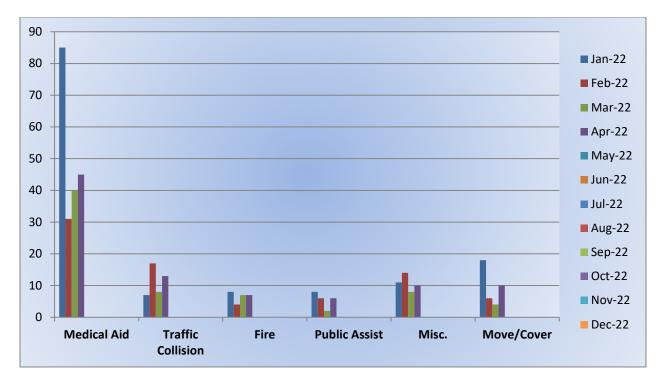
Station 19 Run Review April 2022

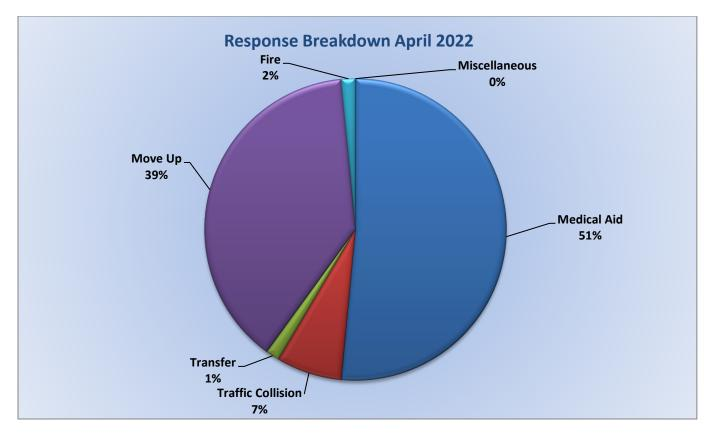
ENGINE 19: 93 Total Calls <u>Medical Aid -</u> 45 <u>Fire -</u> 7 <u>Traffic Collision -</u> 13 <u>Public Assist -</u> 6 <u>Misc -</u> 10 <u>Move/Cover -</u> 10

MEDIC 19: 103 Total Calls <u>Medical Aid-</u> 85 <u>Fire-</u> 3 <u>Traffic Collision-</u> 14 <u>Transfer-</u> 3 <u>Misc-</u> 1 <u>Move/Cover -</u> 77

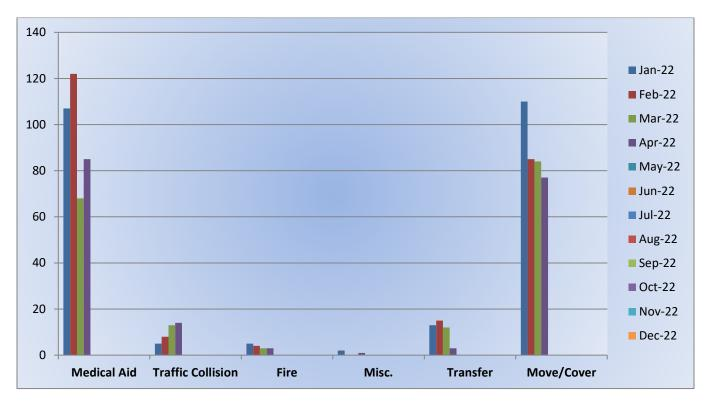


E19 Monthly Statistics Comparison





M19 Monthly Statistics Comparison

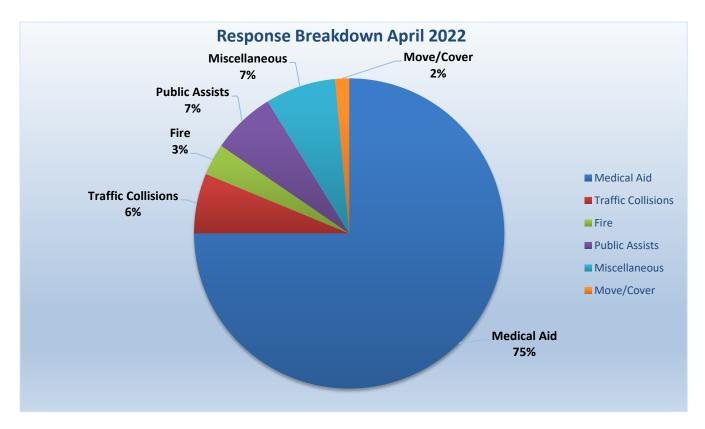




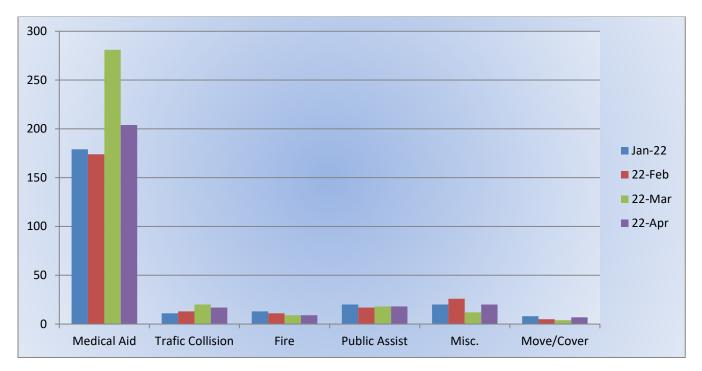
Station 25 Run Review April 2022

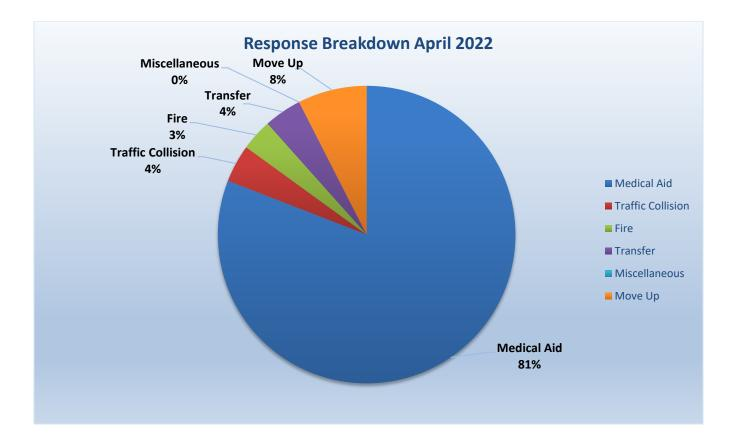
ENGINE 25: 276 Total Calls <u>Medical Aid-</u> 204 <u>Fire-</u> 9 <u>Traffic Collision-</u> 17 <u>Public Assist-</u> 18 <u>Misc-</u> 20 <u>Move/Cover -</u> 7

MEDIC 25: 237 Total Calls <u>Medical Aid-</u> 215 <u>Fire-</u> 10 <u>Traffic Collision-</u> 12 <u>Transfer-</u> 12 <u>Misc-</u> 0 <u>Move/Cover -</u> 22

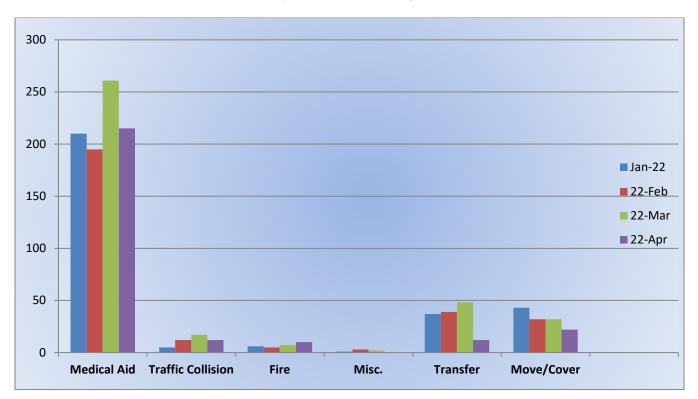


E25 Monthly Statistics Comparison





M25 Monthly Statistics Comparison





Station 28 Run Review April 2022

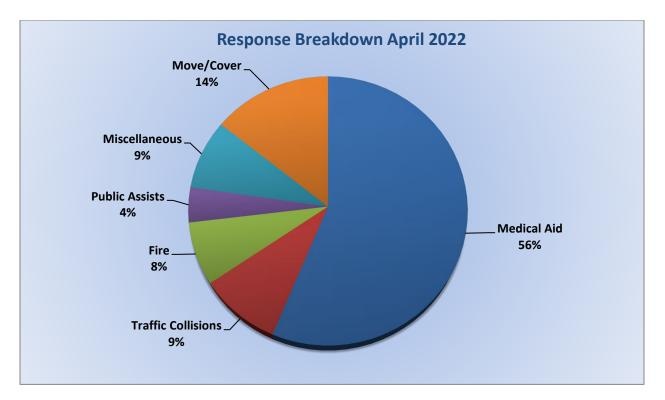
ENGINE 28: 119 Total Calls <u>Medical Aid -</u> 67 <u>Fire -</u> 9 <u>Traffic Collision -</u> 11 <u>Public Assist -</u> 5 <u>Misc -</u> 10 <u>Move/Cover -</u> 17

MEDIC 28: 241 Total Calls <u>Medical Aid-</u> 152 <u>Fire-</u> 4 <u>Traffic Collision-</u> 9 <u>Transfer-</u> 2 <u>Misc-</u> 0 <u>Move/Cover -</u> 74

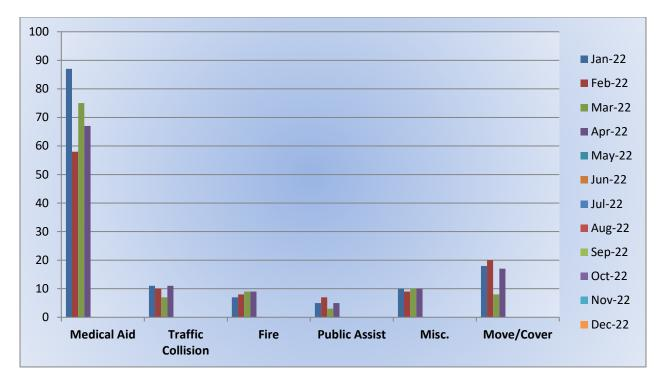
CQI Statistics:

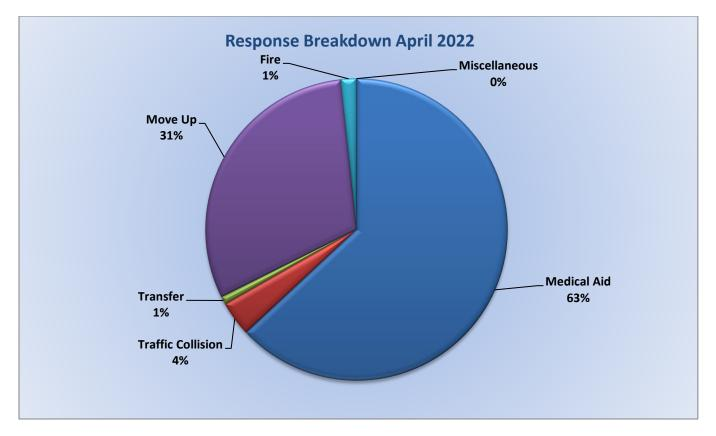
<u>M28</u>: 103/103 - 100%

<u>E28</u>: 11/11-100%

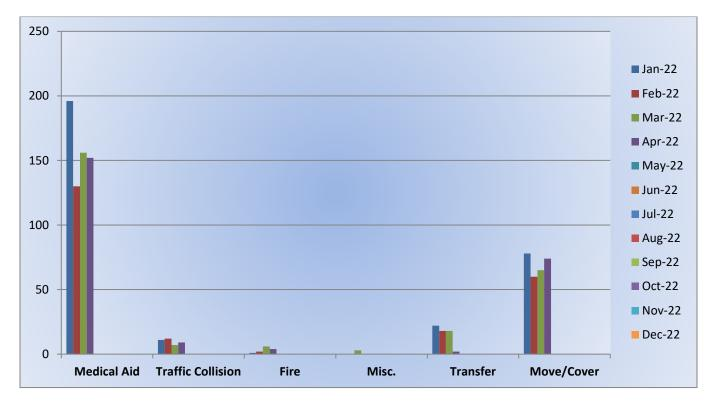


E28 Monthly Statistics Comparison





M28 Monthly Statistics Comparison

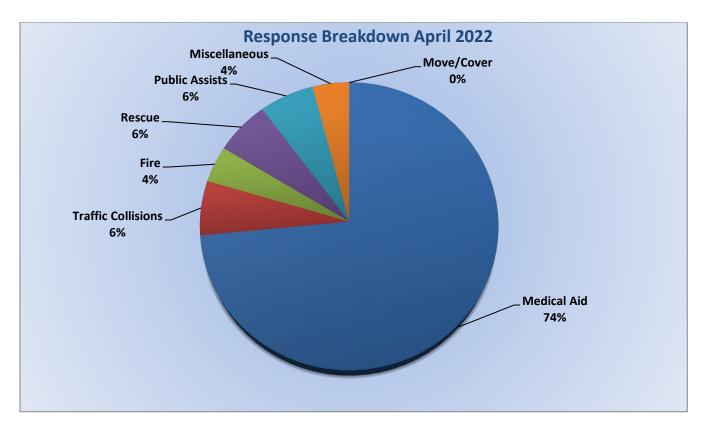




Station 72 Run Review April 2022

ENGINE 72: 50 Total Calls <u>Medical Aid-</u> 36 <u>Fire-</u> 2 <u>Traffic Collision-</u> 3 <u>Rescues-</u> 3 <u>Public Assist-</u> 3 <u>Misc-</u> 2 <u>Move/Cover -</u> 1

CQI Statistics: 6/6 – 100%



E72 Monthly Statistics Comparison

