

Station 17 Run Review November

ENGINE 17: 85 Total Calls

Medical Aid- 56

<u>Fire-</u> 11

Traffic Collision- 8

Public Assist- 9

Misc- 1

Move/Cover - 0

MEDIC 17: 255 Total Calls

Medical Aid- 106

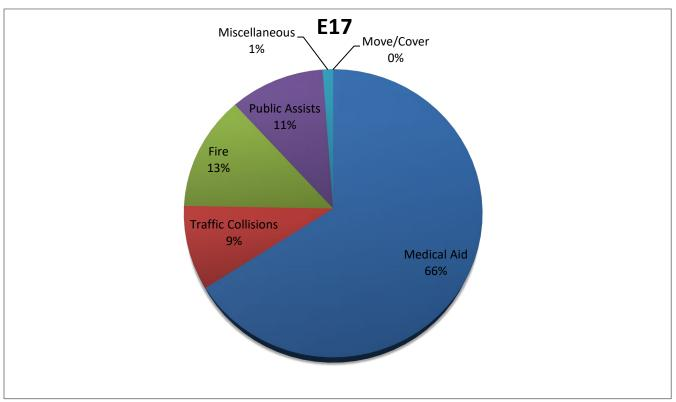
Fire- 6

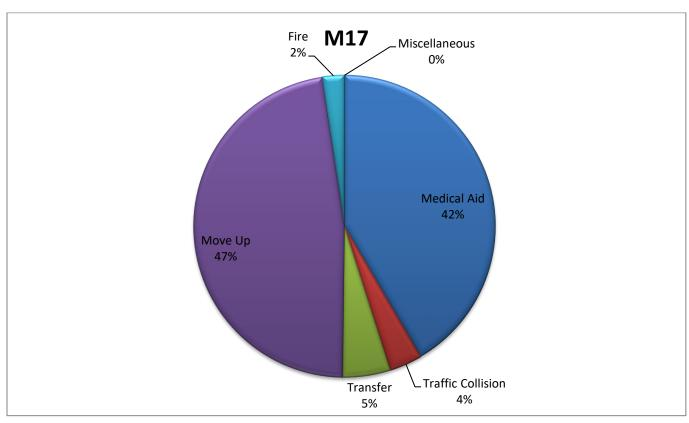
Traffic Collision- 9

Transfer- 13


Misc- 0

Move/Cover - 121






EXX Quarterly Statistics Comparison



MXX Quarterly Statistics Comparison





Station 19 Run Review November 2020

ENGINE 19: 51 Total Calls

Medical Aid- 30

Fire- 5

Traffic Collision- 4

Public Assist- 5

Misc- 4

Move/Cover - 1

MEDIC 19: 212 Total Calls

Medical Aid- 78

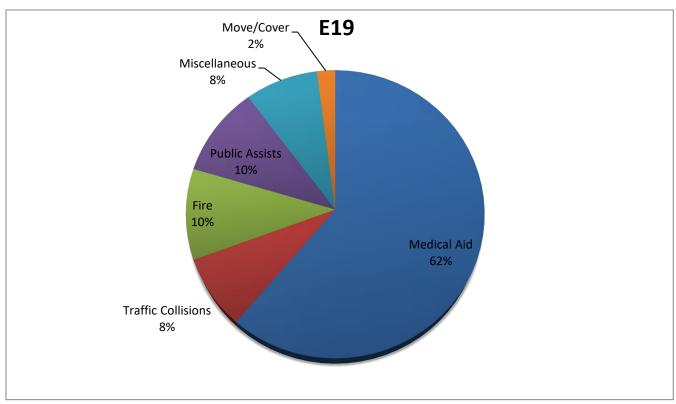
Fire- 2

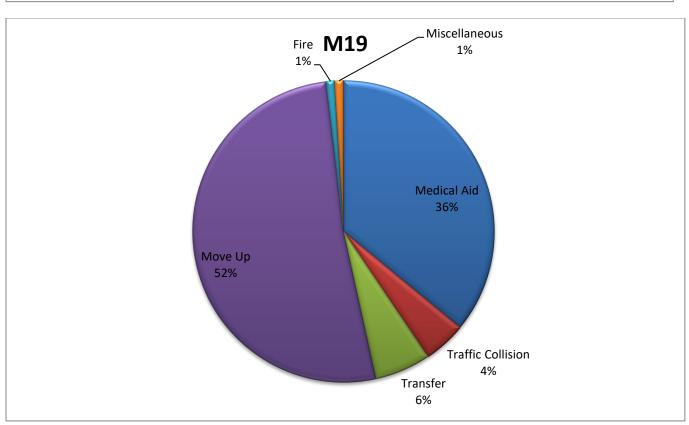
Traffic Collision- 10

Transfer- 13

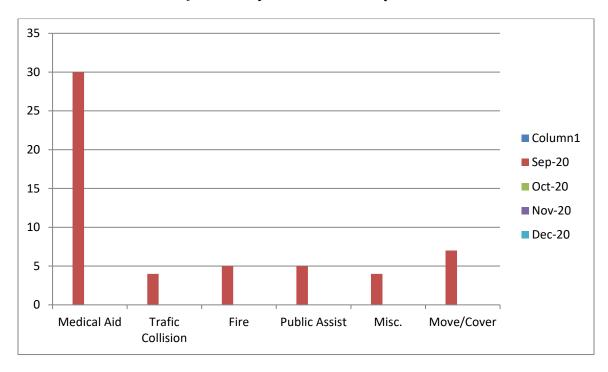
Misc- 2

Move/Cover - 112

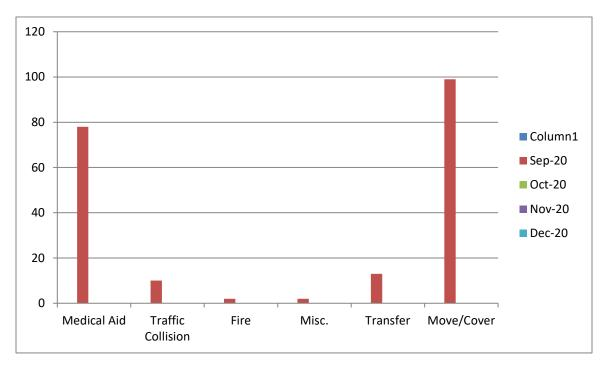




E19 Monthly Statistics Comparison



M₁₉ Monthly Statistics Comparison





Station 21 Run Review November 2020

ENGINE 21: 88 Total Calls

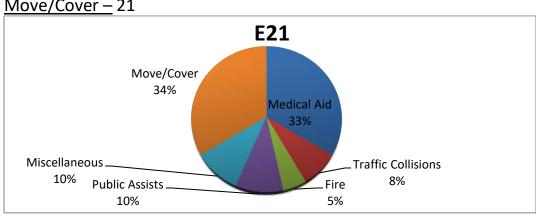
Medical Aid- 34

Fire- 5

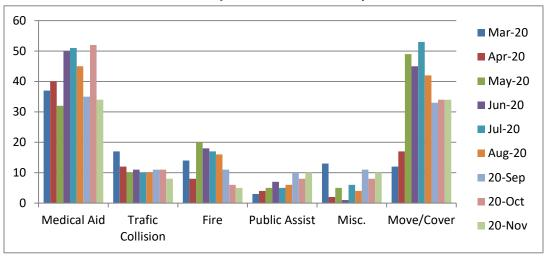
Traffic Collision-8 Public Assist- 10

Misc- 10

Move/Cover - 21



E21 Monthly Statistics Comparison





Downtown Placerville Station 25 Run Review November 2020

ENGINE 25: 282 Total Calls

Medical Aid- 205

Fire- 8

<u>Traffic Collision-</u> 13

Public Assist- 28

Misc- 27

Move/Cover - 1

MEDIC 25: 277 Total Calls

Medical Aid- 262

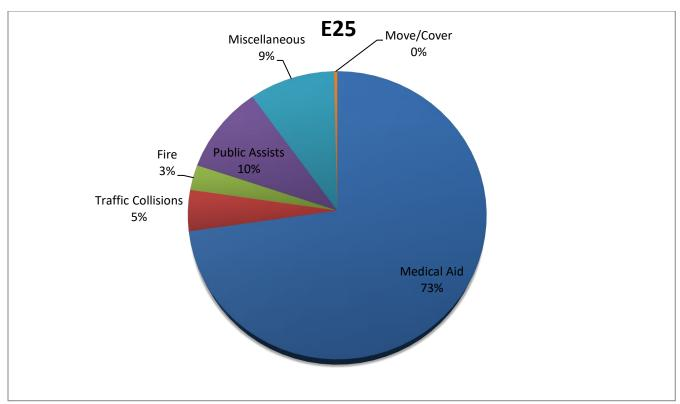
Fire- 2

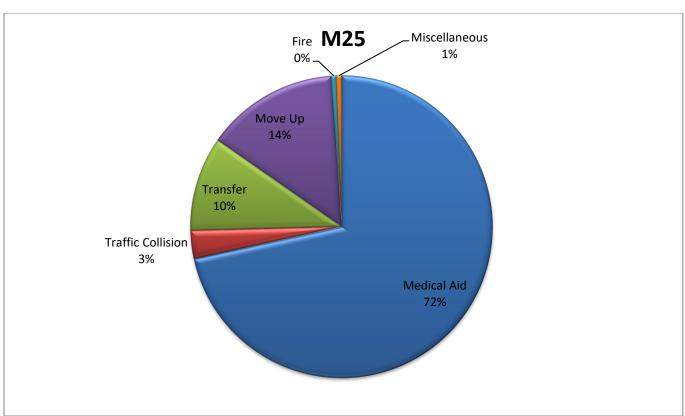
Traffic Collision- 11

Transfer- 37

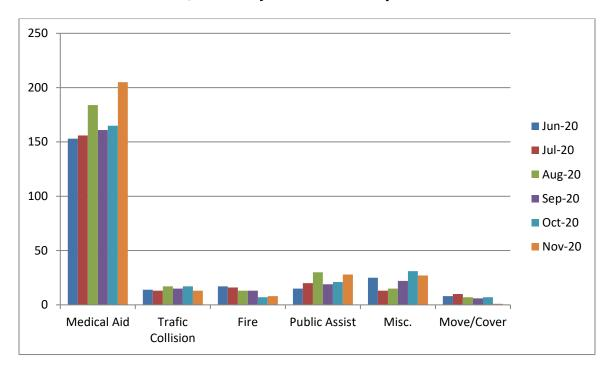
Misc- 2

Move/Cover – 52

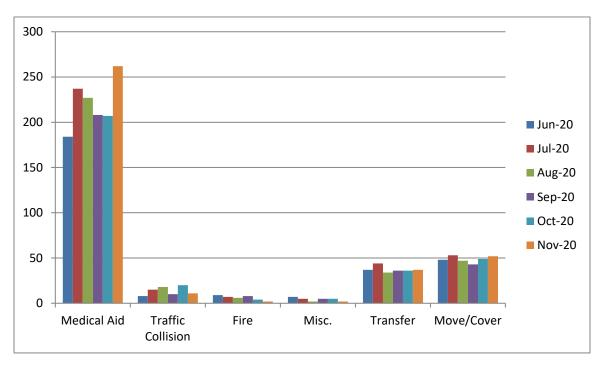




E25 Monthly Statistics Comparison



M25 Monthly Statistics Comparison





Station 28 Run Review November 2020

ENGINE 28: Total Calls - 96

Medical Aid- 45

Fire- 11

Traffic Collision- 15

Public Assist- 7

Misc- 14

Move/Cover - 4

MEDIC 28: Total Calls - 269

Medical Aid- 146

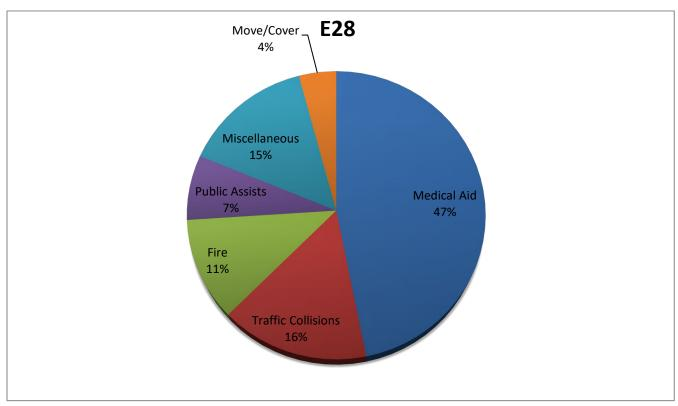
Fire- 6

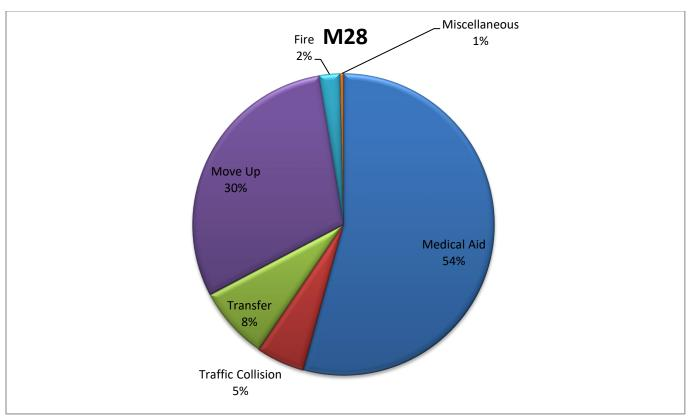
Traffic Collision- 14

Transfer- 21

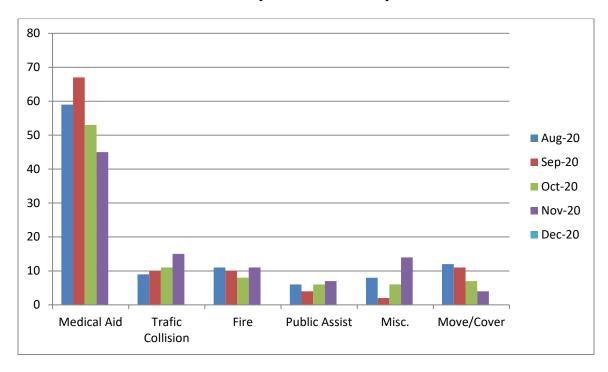
Misc- 1

Move/Cover - 81

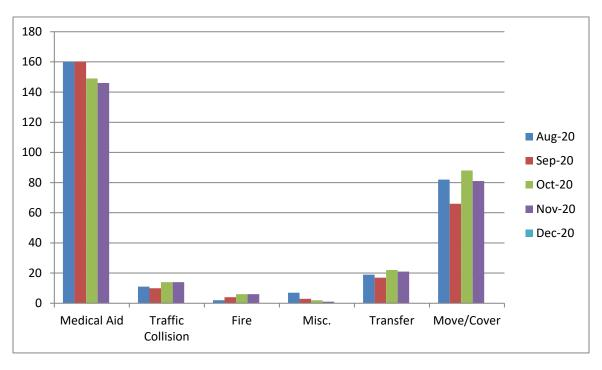




E28 Monthly Statistics Comparison



M28 Monthly Statistics Comparison





Station 72 Run Review November 2020

ENGINE 72: 46 Total Calls

Medical Aid- 33

Fire- 3

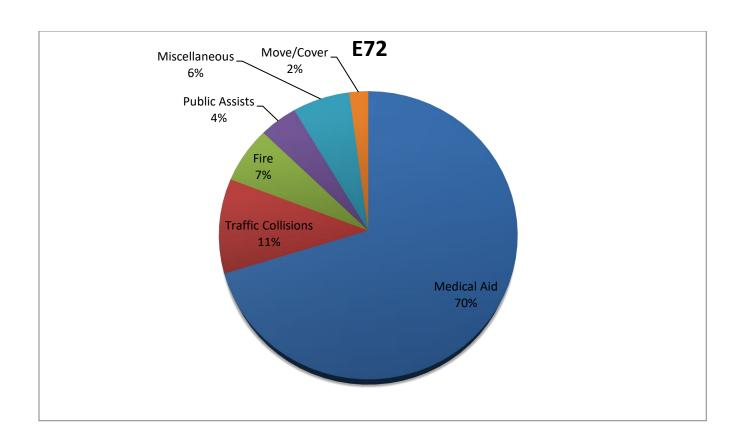
Traffic Collision- 5

Public Assist- 2

Misc- 3

Move/Cover - 0

CQI Statistics: 8/8 – 100%



E72 Quarterly Statistics Comparison

