

March 2023

Run Statistics – Engines & Medics



Engine Companies:

Engine 17: 108 Engine 19: 84 Engine 25: 304 Engine 28: 118 Engine 72: 53 **Total Responses: 667**

Medic Units: Medic 17: 146 Medic 19: 274 Medic 25: 311 Medic 28: 308 Medic 49: 121 (3/19 thru 3/31) Total Responses: 1,160



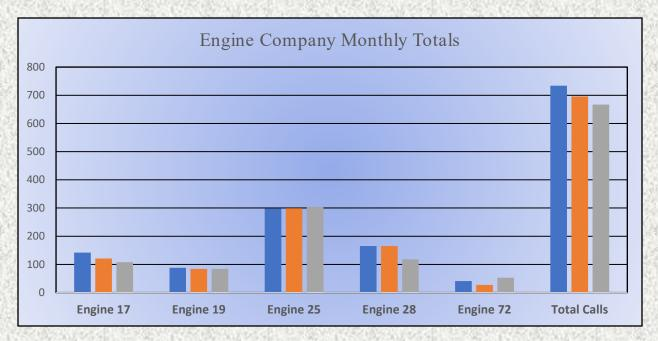


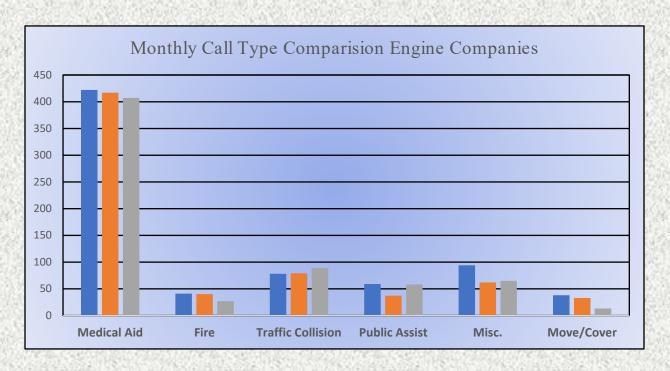






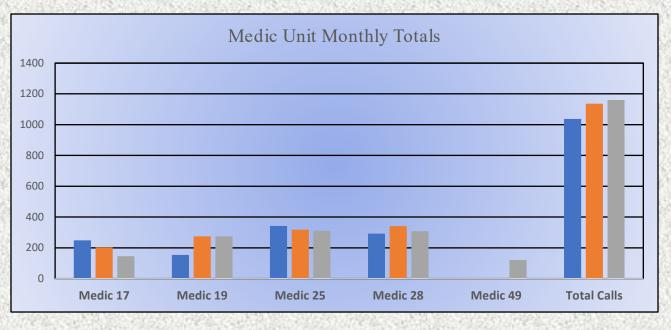
Monthly Run Statistics and Call Break Down March 2023 Engine Companies and Medic Units

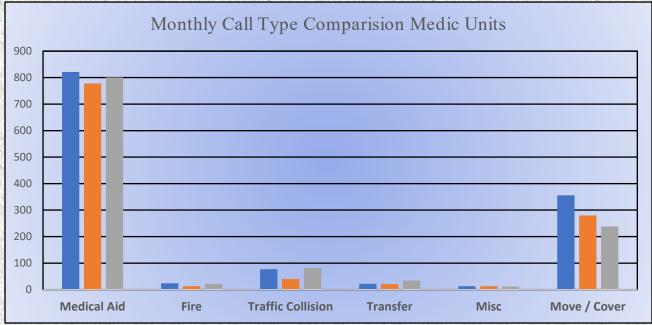






Monthly Run Statistics and Call Break Down March 2023 Engine Companies and Medic Units







Station 25 Run Statistics March 2023



ENGINE 25: 304 Total Calls Medical Aid- 218 Fire- 8 Traffic Collision- 20 Public Assist - 27 Misc - 31 Move/Cover - 0





MEDIC 25: 311 Total Calls Medical Aid- 232 Fire- 7 Traffic Collision- 22 Transfer - 16 Misc.- 4 Move/Cover - 30



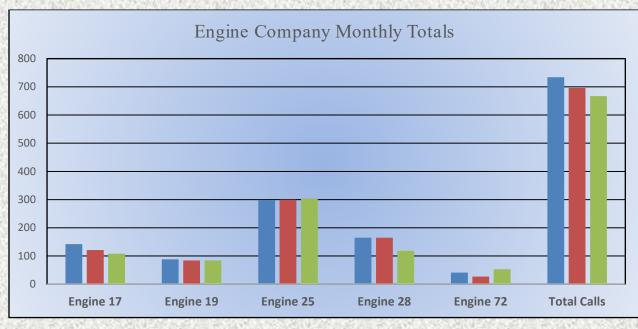


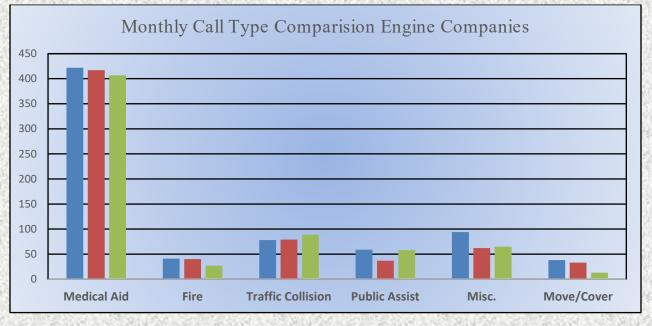




Monthly Run Statistics and Call Break Down March 2023 Engine Companies and Medic Units

Total Responses for Engine Companies: 667

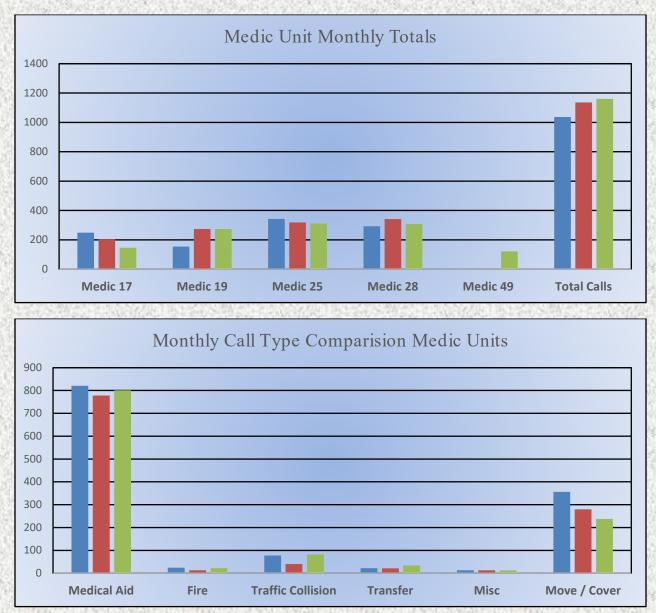


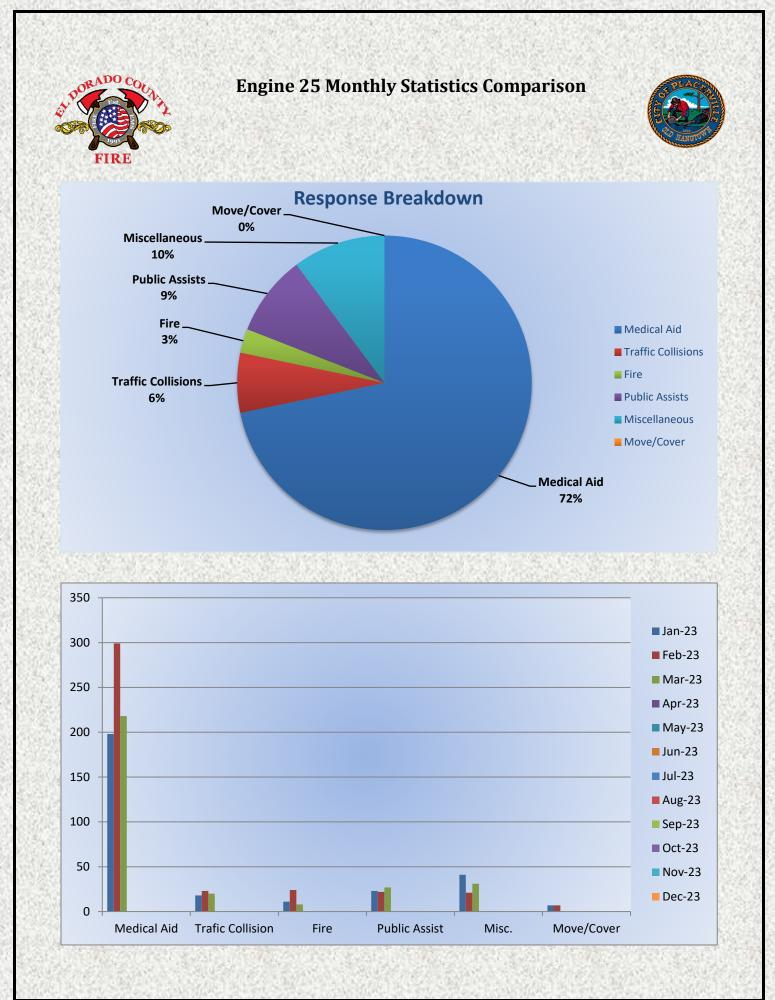


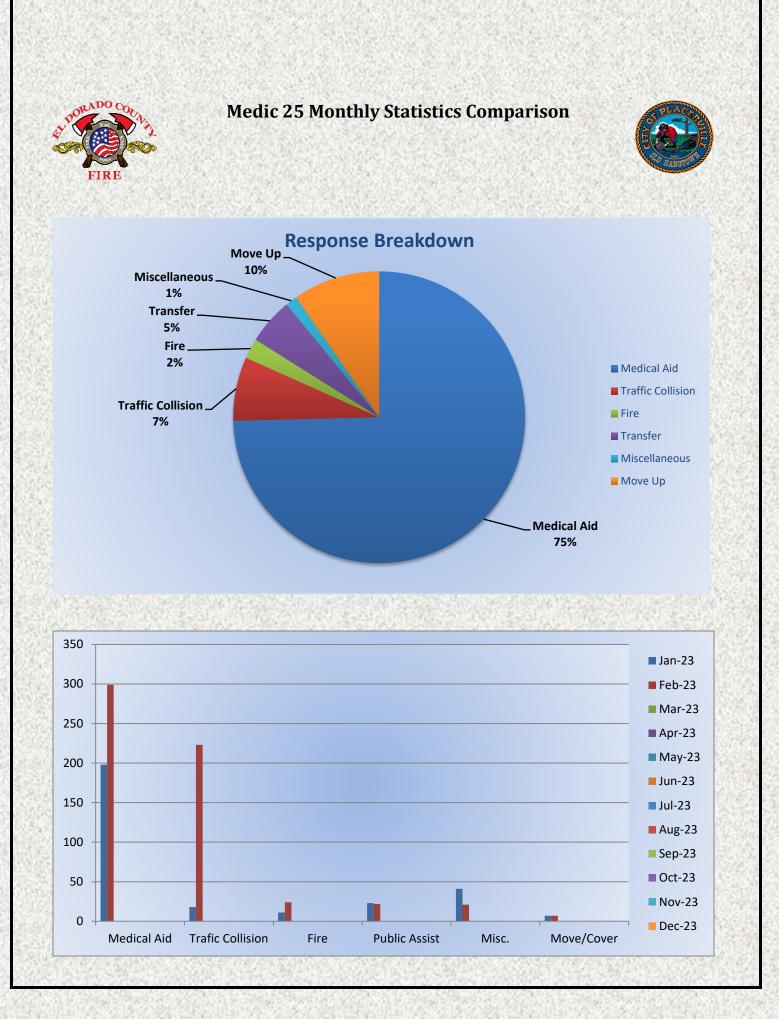




Total Responses for Medic Units: 1160





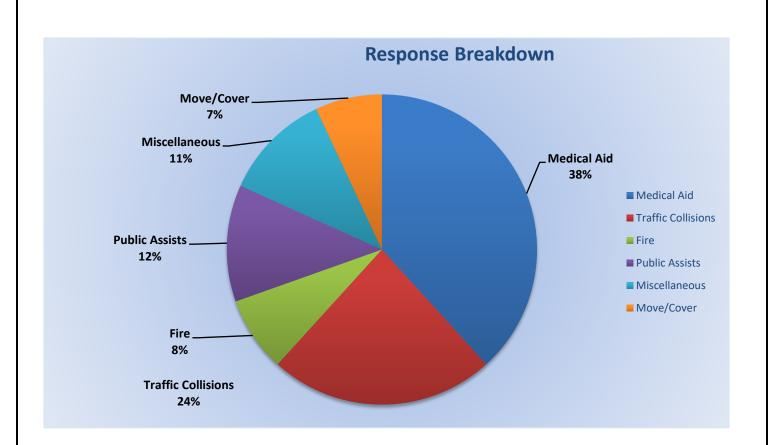




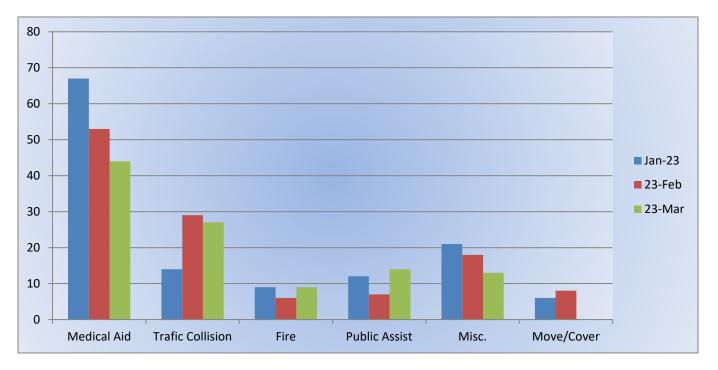
Station 17 Run Review March 2023

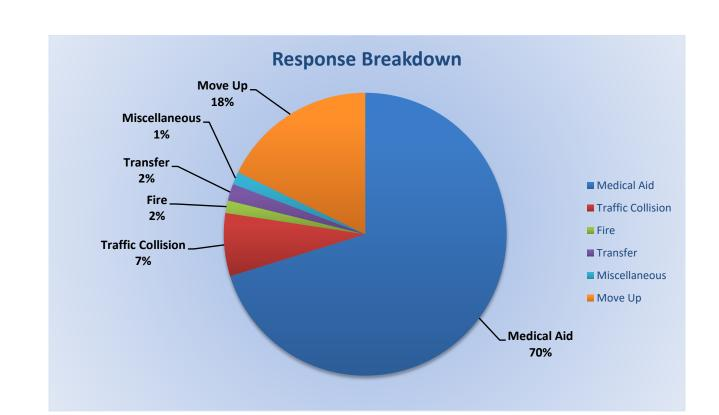
ENGINE 17: 108 Total Calls <u>Medical Aid-</u> 44 <u>Fire-</u> 9 <u>Traffic Collision-</u> 27 <u>Public Assist-</u> 14 <u>Misc-</u> 13 <u>Move/Cover -</u> 1

MEDIC 17: 146 Total Calls <u>Medical Aid</u>- 125 <u>Fire-</u> 3 <u>Traffic Collision-</u> 15 <u>Transfer-</u> 4 <u>Misc-</u> 3 <u>Move/Cover -</u>31

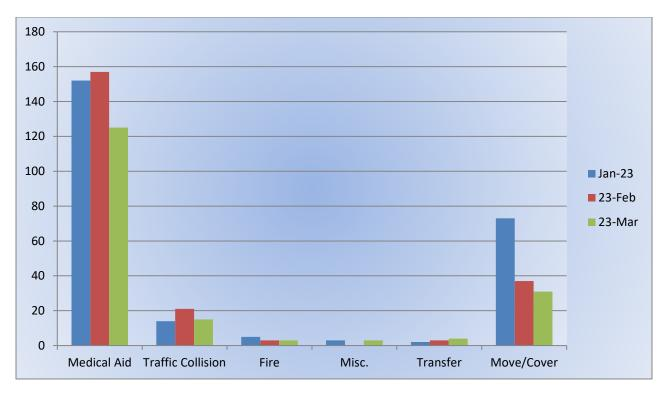


E17 Monthly Statistics Comparison





M17 Monthly Statistics Comparison

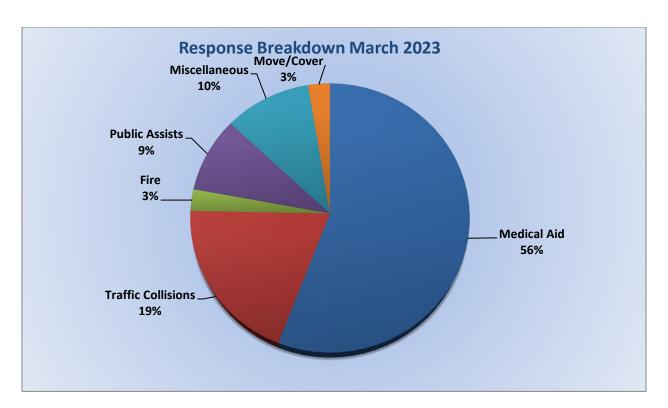




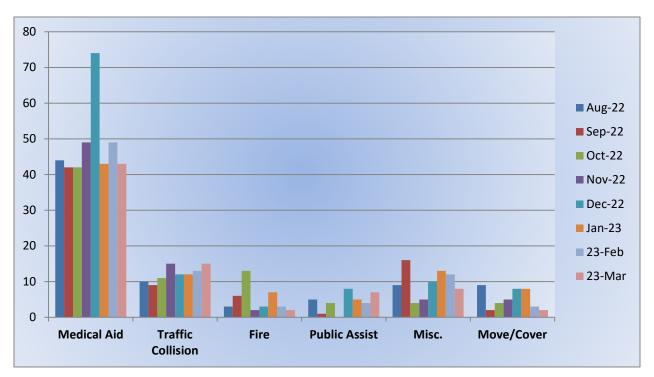
Station 19 Run Review March 2023

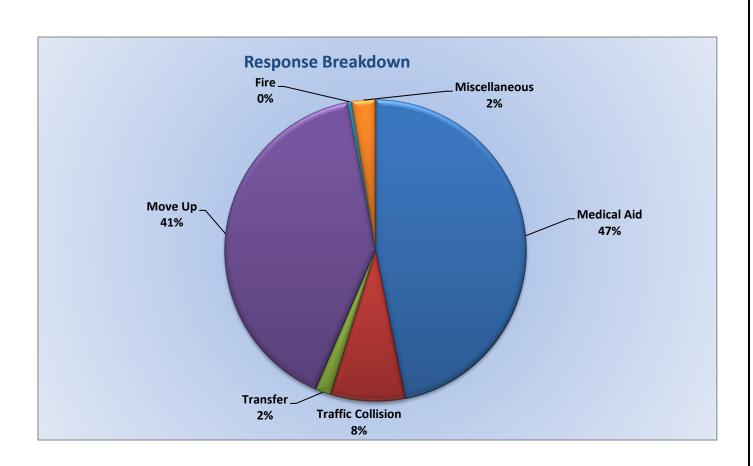
ENGINE 19: 84 Total Calls <u>Medical Aid -</u> 43 <u>Fire -</u> 2 <u>Traffic Collision -</u> 15 <u>Public Assist -</u> 7 <u>Misc. -</u> 8 <u>Move/Cover -</u> 2

MEDIC 19: 274 Total Calls <u>Medical Aid-</u> 112 <u>Fire-</u> 1 <u>Traffic Collision-</u> 19 <u>Transfer-</u>4 <u>Misc.-</u> 2 <u>Move/Cover -</u> 97

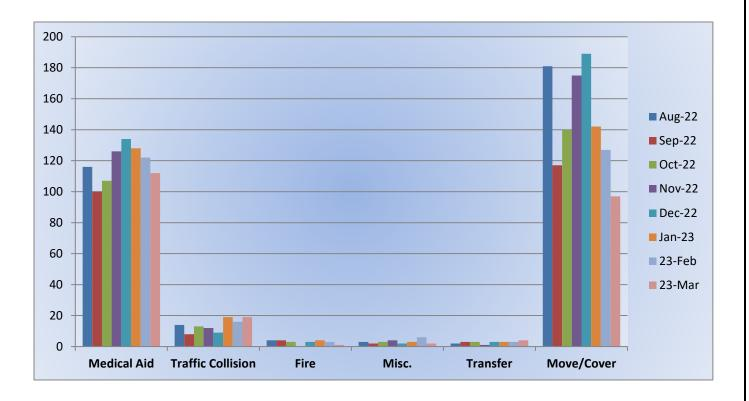


E19 Monthly Statistics Comparison





M19 Monthly Statistics Comparison

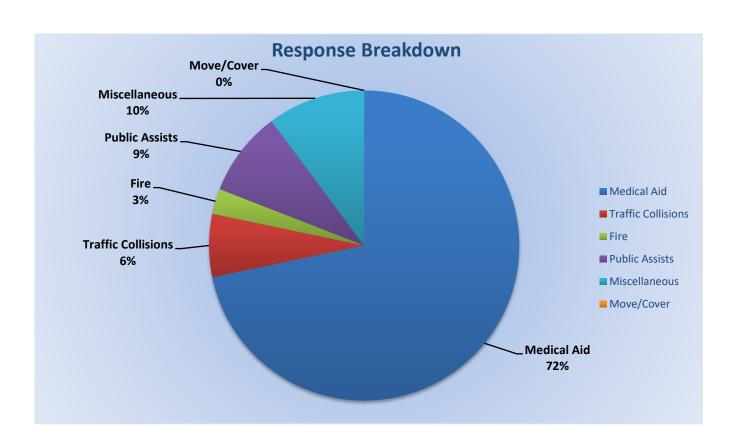




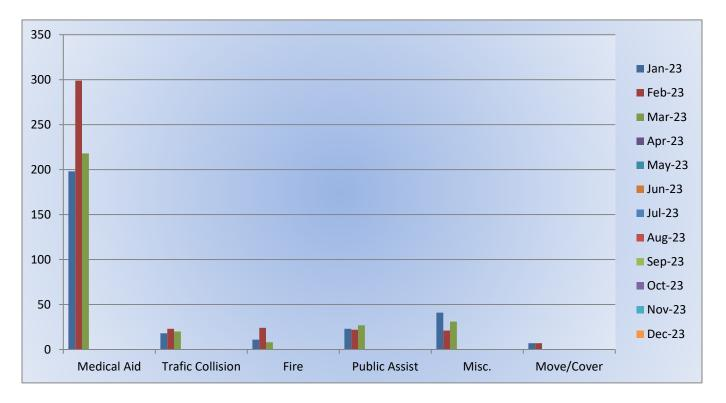
Station 25 Run Review March 2023

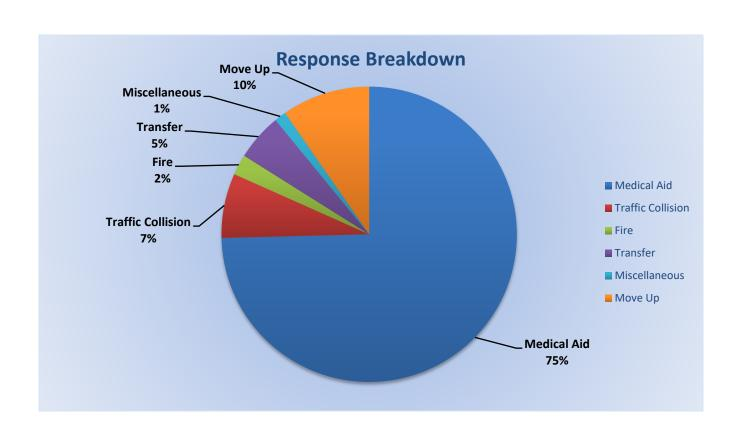
ENGINE 25: 304 Total Incidents <u>Medical Aid-</u> 218 <u>Fire-</u> 8 <u>Traffic Collision-</u> 20 <u>Public Assist-</u> 27 <u>Misc-</u> 31 <u>Move/Cover -</u> 0

MEDIC 25: 311 Total Incidents <u>Medical Aid-</u> 232 <u>Fire-</u> 7 <u>Traffic Collision-</u> 22 <u>Transfer-</u> 16 <u>Misc-</u> 4 <u>Move/Cover –</u> 30

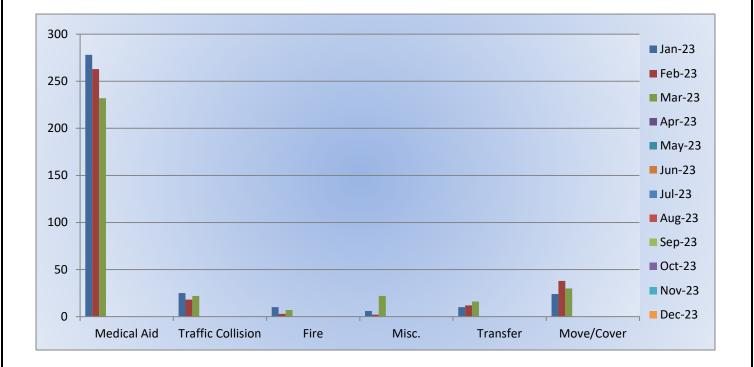


E25 Monthly Statistics Comparison





M25 Monthly Statistics Comparison

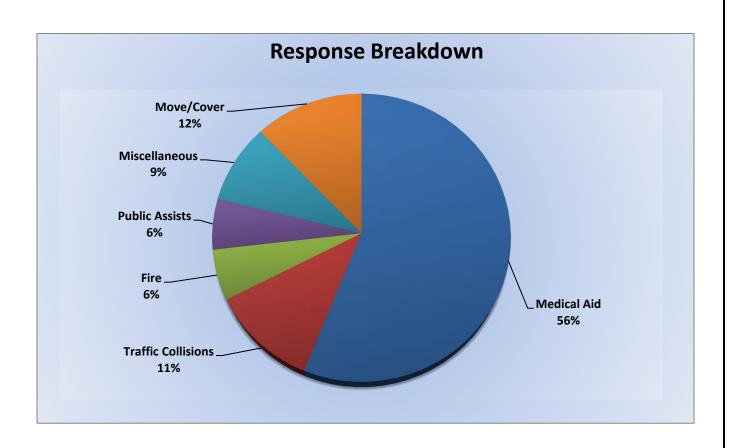




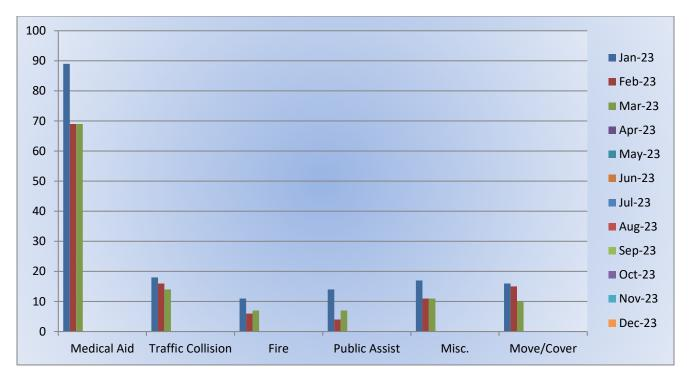
Station 28 Run Review March 2023

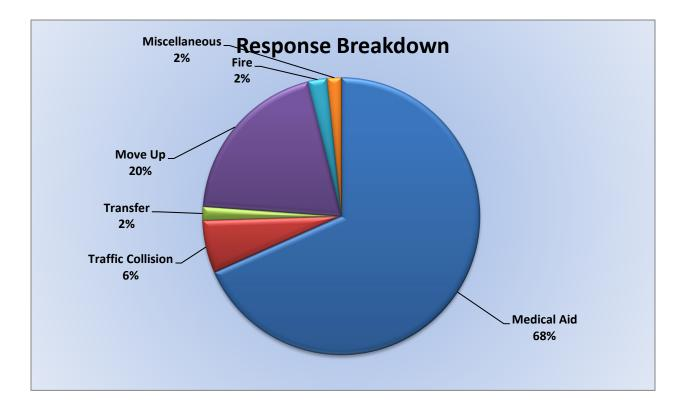
ENGINE 28: 118 Total Calls <u>Medical Aid -</u> 69 <u>Fire -</u> 7 <u>Traffic Collision -</u> 14 <u>Public Assist -</u> 7 <u>Misc -</u> 11 <u>Move/Cover -</u> 10

MEDIC 28: 308 Total Calls <u>Medical Aid-</u> 212 <u>Fire-</u> 7 <u>Traffic Collision-</u> 19 <u>Transfer-</u> 5 <u>Misc-</u> 3 <u>Move/Cover –</u> 62

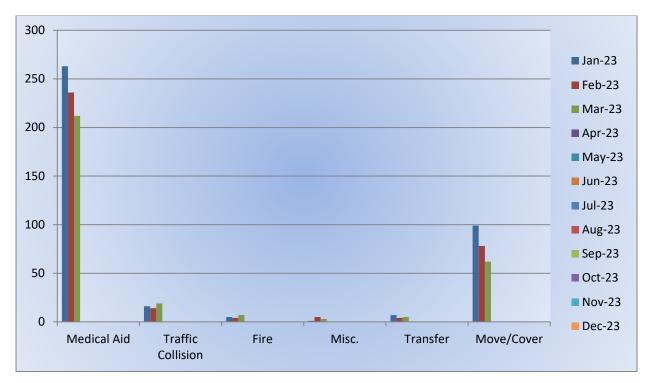


E28 Monthly Statistics Comparison





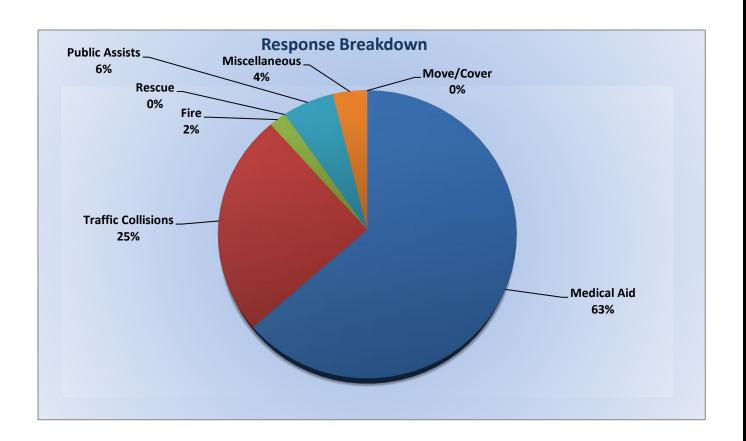
M28 Monthly Statistics Comparison





Station 72 Run Review March 2023

ENGINE 72: 53 Total Calls <u>Medical Aid-</u> 33 <u>Fire-</u> 1 <u>Traffic Collision-</u> 13 <u>Rescues-</u> 0 <u>Public Assist-</u> 3 <u>Misc-</u> 2 <u>Move/Cover -</u> 0



E72 Monthly Statistics Comparison

