

Station 17 Run Review December 2020

ENGINE 17: 80 Total Calls

Medical Aid- 43

Fire- 5

<u>Traffic Collision-</u> 8 <u>Public Assist-</u> 13

Misc- 8

Move/Cover - 3

MEDIC 17: 252 Total Calls

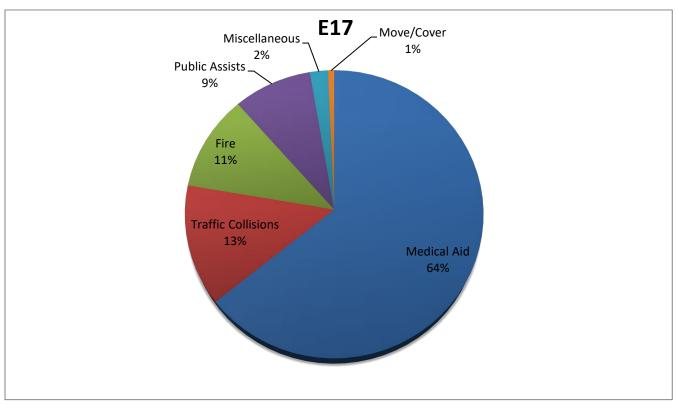
Medical Aid- 134

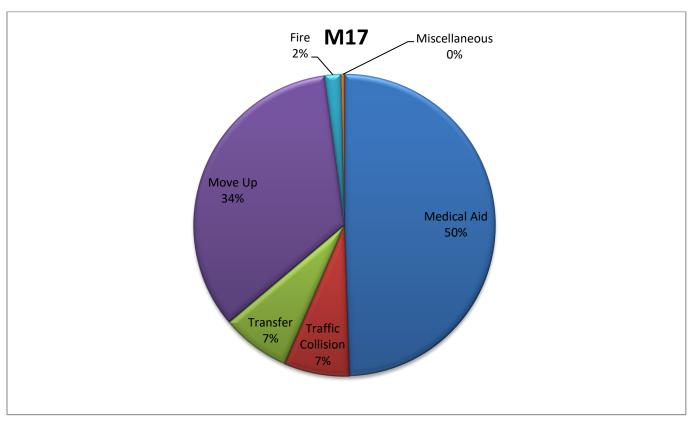
Fire- 5

Traffic Collision- 8

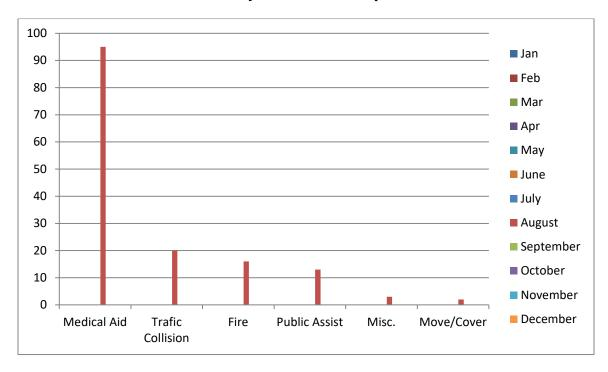
Transfer- 13

Misc- 3

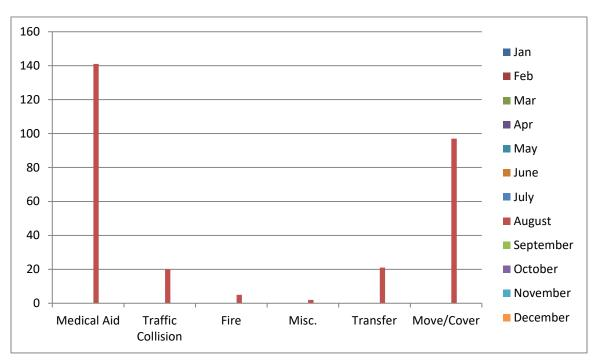




E17 Yearly Statistics Comparison



M₁₇ Quarterly Statistics Comparison





Station 19 Run Review December 2020

ENGINE 19: 67 Total Calls

Medical Aid- 43

Fire- 10

Traffic Collision- 6

Public Assist- 8

Misc- 8

Move/Cover - 8

MEDIC 19: 250 Total Calls

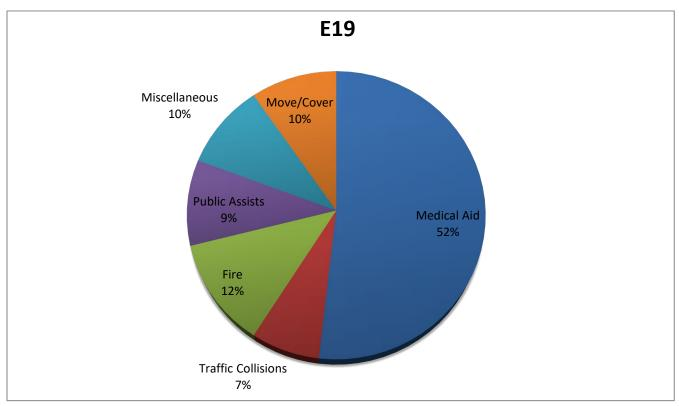
Medical Aid- 104

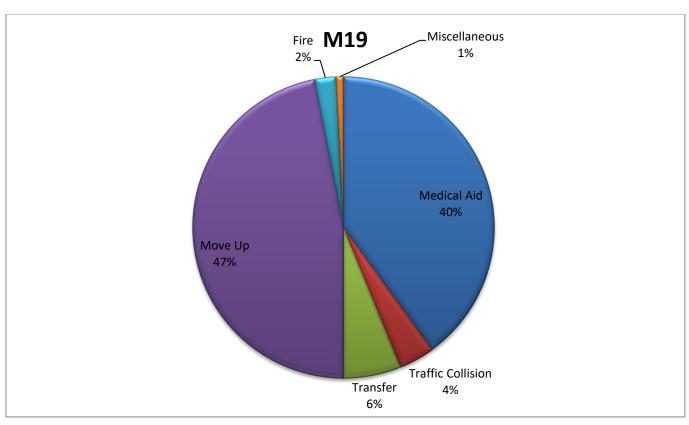
Fire- 6

Traffic Collision- 8

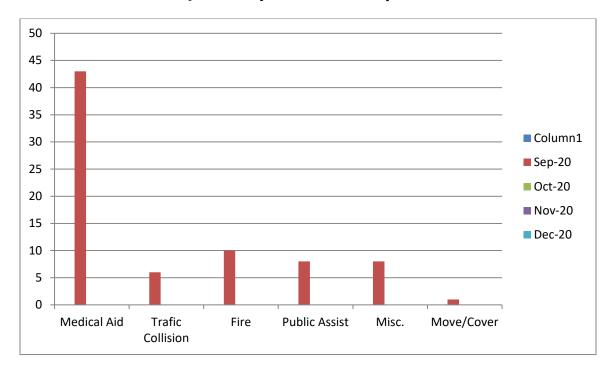
Transfer- 16

Misc- 2

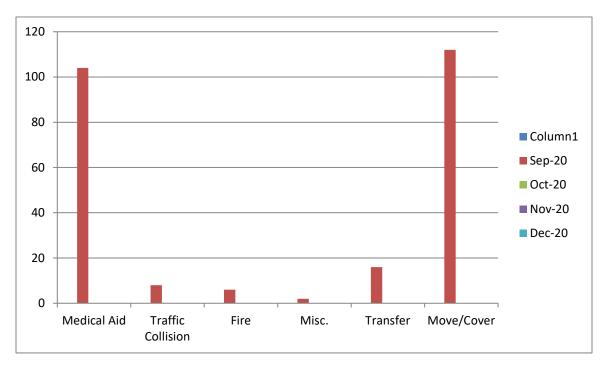




E19 Monthly Statistics Comparison



M19 Monthly Statistics Comparison





Station 21 Run Review December 2020

: 80 Total Calls **ENGINE 21**

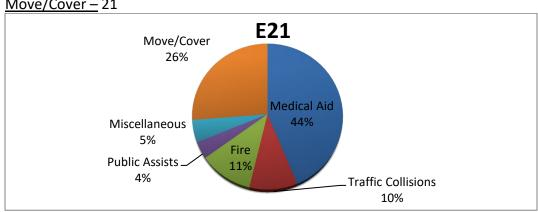
Medical Aid-35

Fire- 9

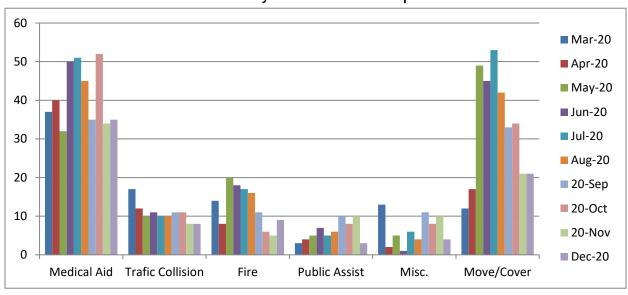
Traffic Collision-8 Public Assist- 3

Misc- 4

Move/Cover - 21



E21 Monthly Statistics Comparison





Downtown Placerville Station 25 Run Review December 2020

ENGINE 25: 274 Total Calls

Medical Aid- 199

Fire- 11

Traffic Collision- 18
Public Assist- 18

Misc- 26

Move/Cover - 2

MEDIC 25: 319 Total Calls

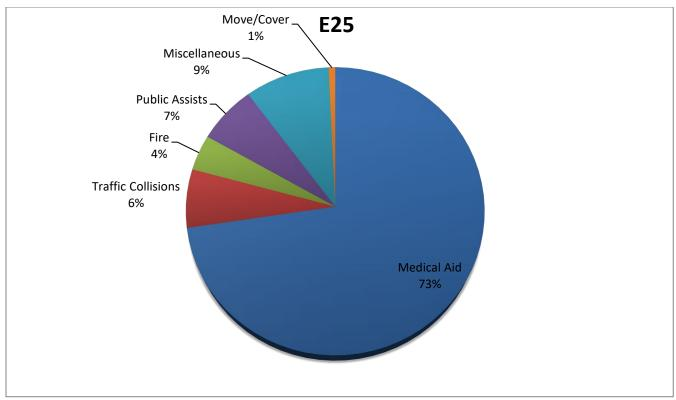
Medical Aid- 234

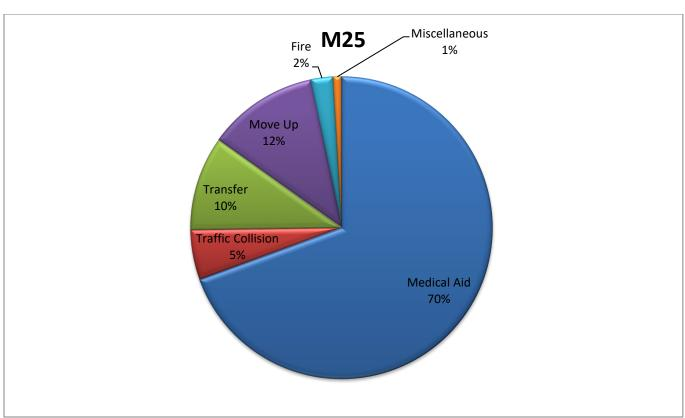
Fire- 8

Traffic Collision- 18

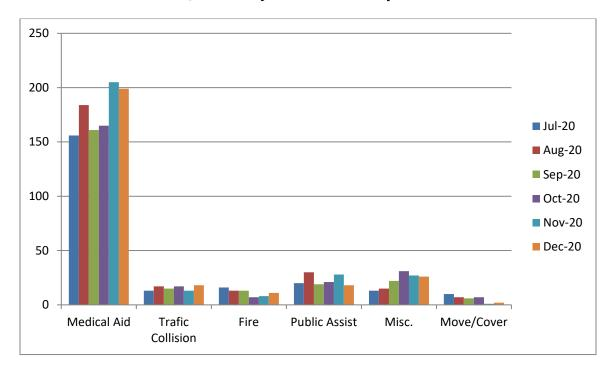
Transfer- 34

Misc- 3

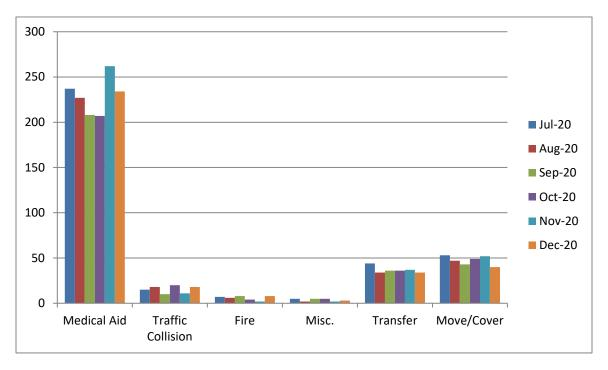




E25 Monthly Statistics Comparison



M25 Monthly Statistics Comparison





Station 28 Run Review December 2020

ENGINE 28: Total Calls - 109

Medical Aid- 69

Fire- 8

Traffic Collision- 7

Public Assist- 5

Misc- 9

Move/Cover - 11

MEDIC 28: Total Calls - 305

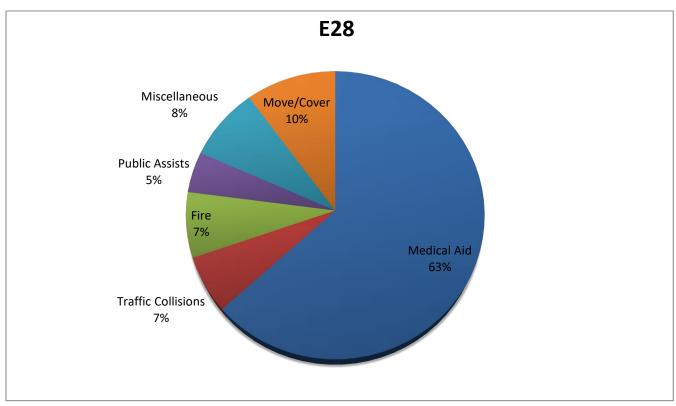
Medical Aid- 169

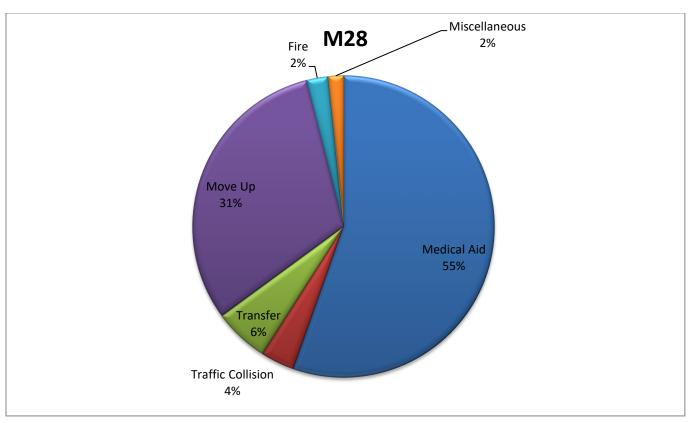
Fire- 7

Traffic Collision- 11

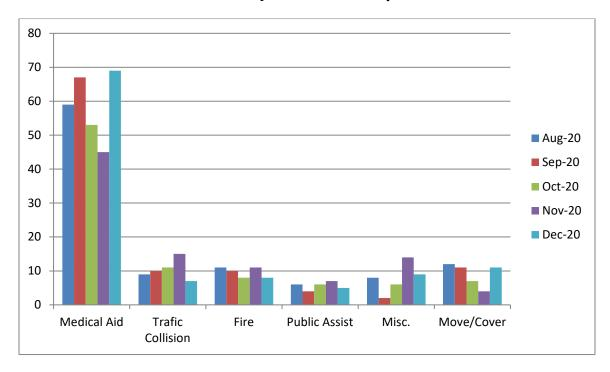
Transfer- 18

Misc- 5

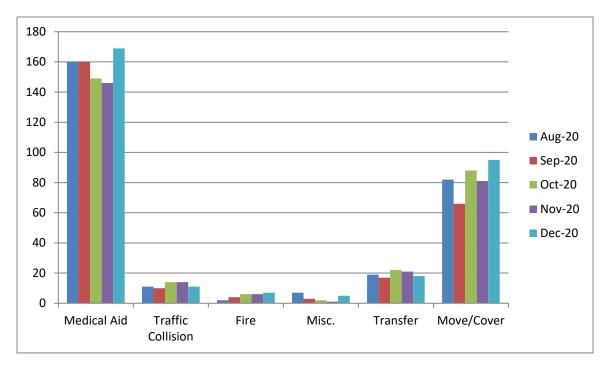




E28 Monthly Statistics Comparison



M28 Monthly Statistics Comparison





Station 72 Run Review December 2020

ENGINE 72: 46 Total Calls

Medical Aid- 22

Fire- 2

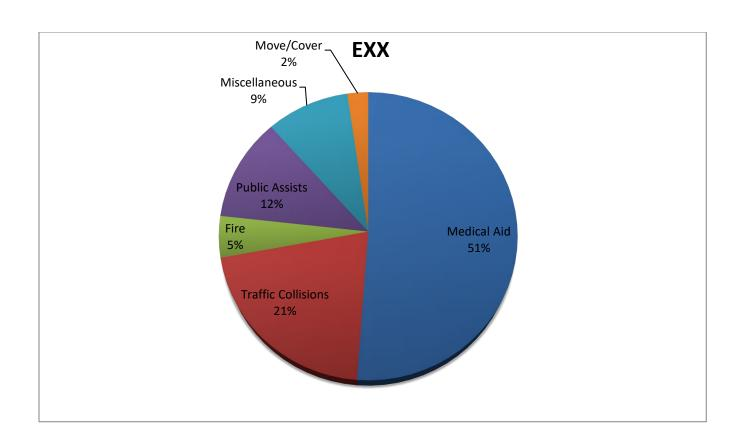
Traffic Collision- 9

Public Assist- 5

Misc- 4

Move/Cover - 2

CQI Statistics: 6/6 – 100%



E Quarterly Statistics Comparison

