

#### Total Calls June 2021

## 675 Total Calls

Medical Aid- 410

<u>Fire-</u> 76

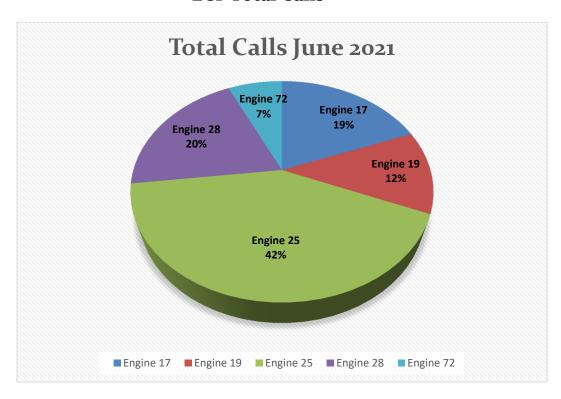
Traffic Collision- 60

Public Assist- 43

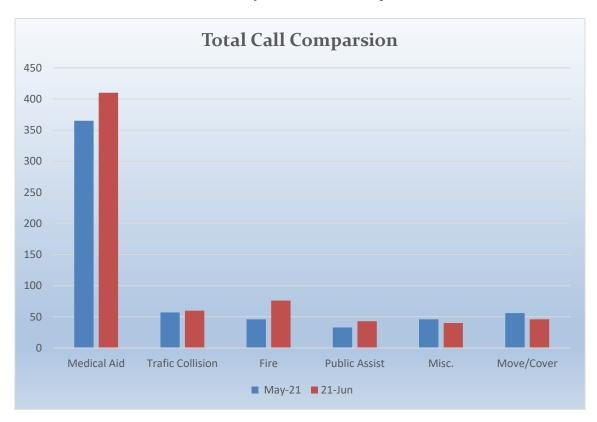
<u>Misc-</u> 40

Move/Cover - 46

#### **ECF Total Calls**



# **ECF Monthly Statistics Comparison**





#### Station 17 Run Review June 2021

**ENGINE 17:** 129 Total Calls

Medical Aid- 80

Fire- 23

Traffic Collision- 14

Public Assist- 7

Misc- 0

Move/Cover - 5

MEDIC 17: 266 Total Calls

Medical Aid- 116

<u>Fire-</u> 13

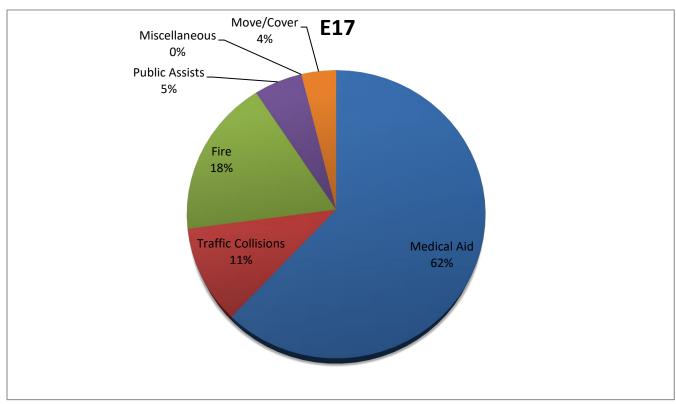
Traffic Collision- 7

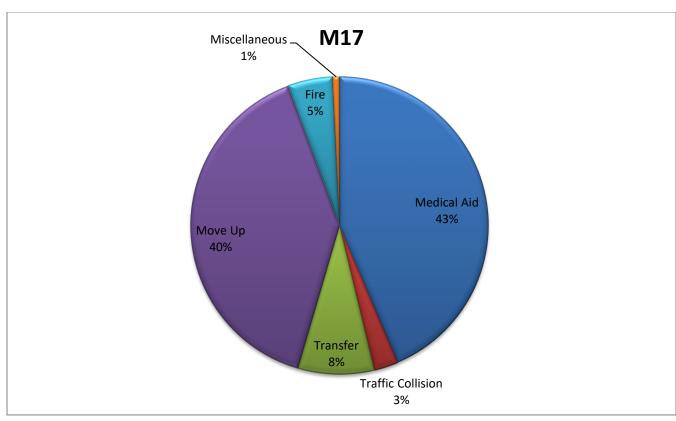
Transfer- 22

Misc- 2

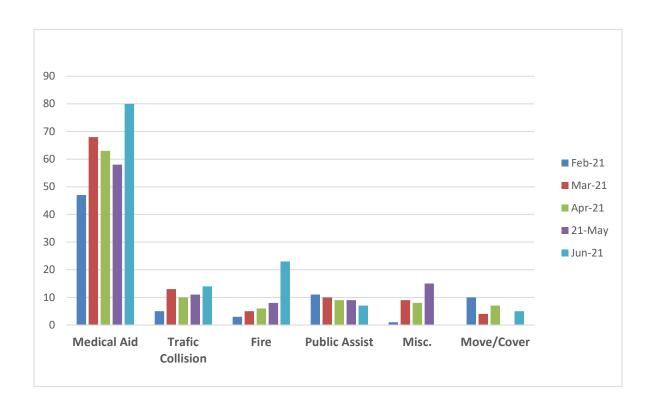
Move/Cover - 106

CQI Statistics: 107-total, 97 complete.

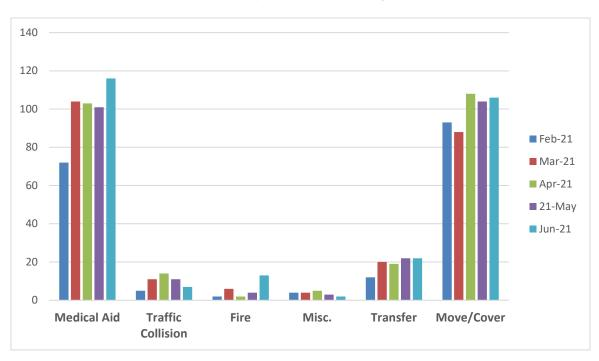




## **E17 Monthly Statistics Comparison**



## **M17 Monthly Statistics Comparison**





### Station 19 Run Review June 2021

**ENGINE 19:** 83 Total Calls

Medical Aid- 38

Fire- 7

Traffic Collision-9

Public Assist- 5

Misc- 8

Move/Cover - 15

MEDIC 19: 126 Total Calls

Medical Aid- 103

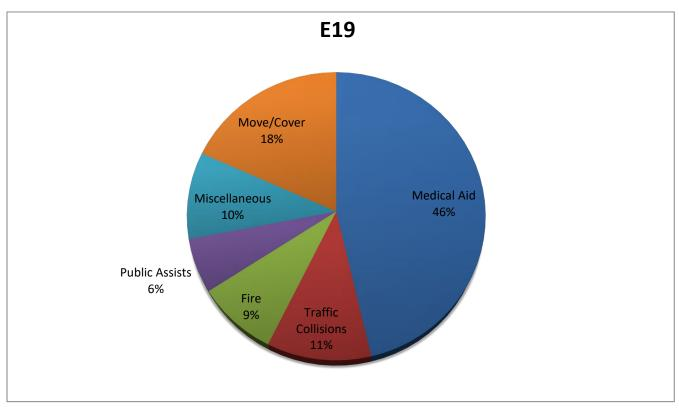
Fire- 2

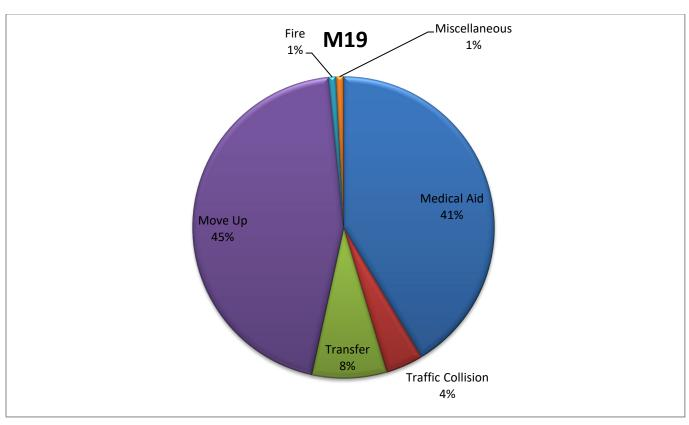
Traffic Collision- 10

Transfer- 20

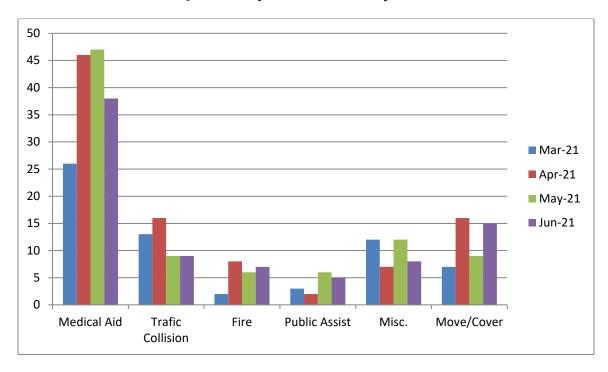
Misc- 2

Move/Cover - 112

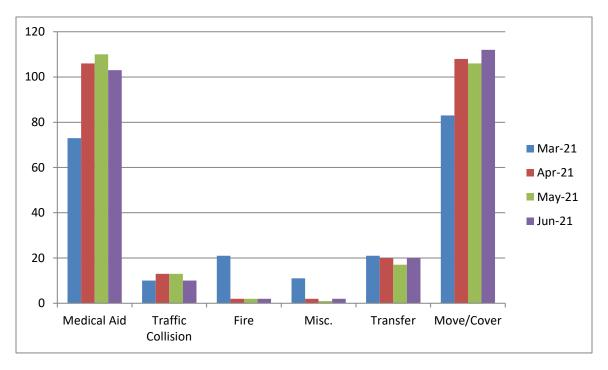




## **E19 Monthly Statistics Comparison**



## M<sub>19</sub> Monthly Statistics Comparison





### Station 25 Run Review June 2021

**ENGINE 25:** 282 Total Calls

Medical Aid- 201

<u>Fire-</u> 20

Traffic Collision- 14

Public Assist- 23

Misc- 19

Move/Cover - 5

MEDIC 25: 282 Total Calls

Medical Aid- 255

Fire- 8

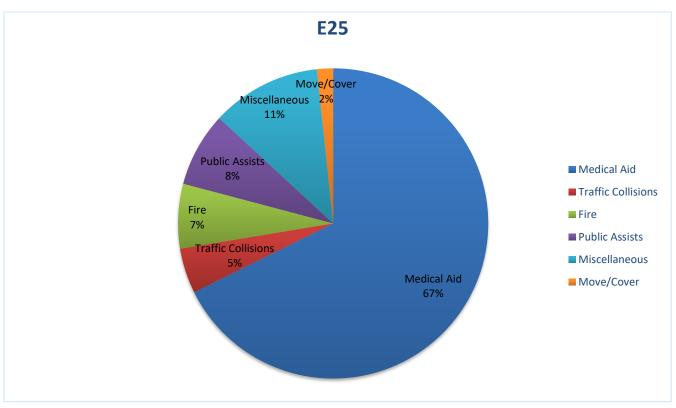
Traffic Collision- 16

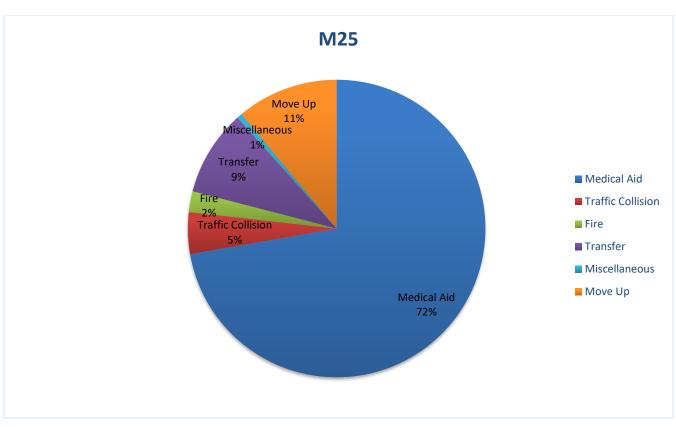
Transfer- 33

Misc-2

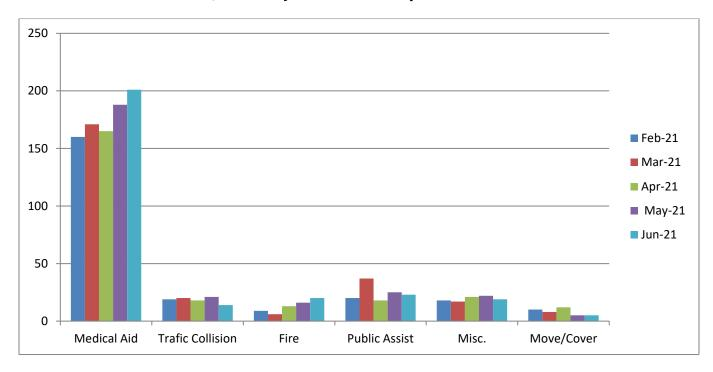
Move/Cover - 39

**CQI Statistics:** 212/220 – 96%

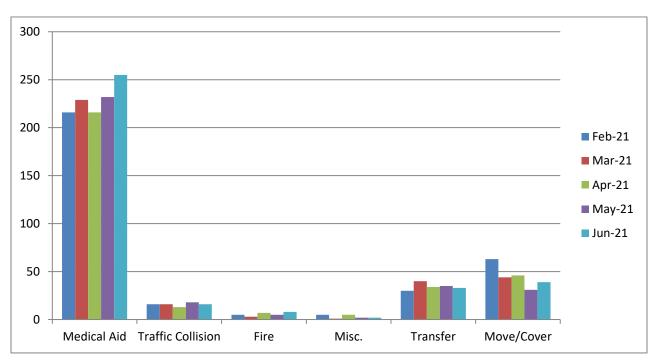




## **E25 Monthly Statistics Comparison**



## **M25 Monthly Statistics Comparison**





#### Station 28 Run Review June 2021

**ENGINE 28:** 135 Total Calls

Medical Aid- 62

Fire- 21

Traffic Collision- 17

Public Assist- 6

Misc- 9

Move/Cover - 20

MEDIC 28: 280 Total Calls

Medical Aid- 160

Fire- 6

**Traffic Collision-** 14

Transfer- 20

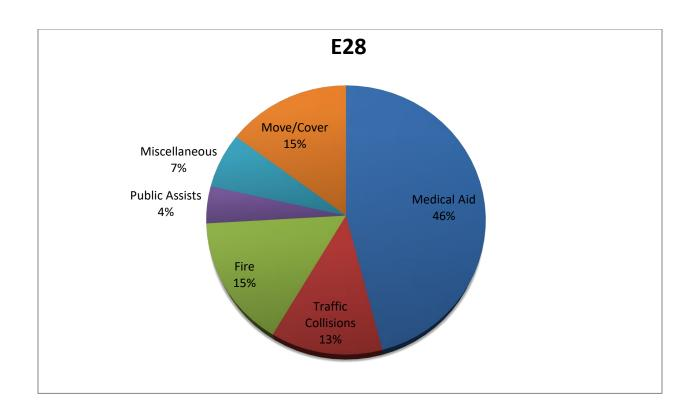
Misc- 2

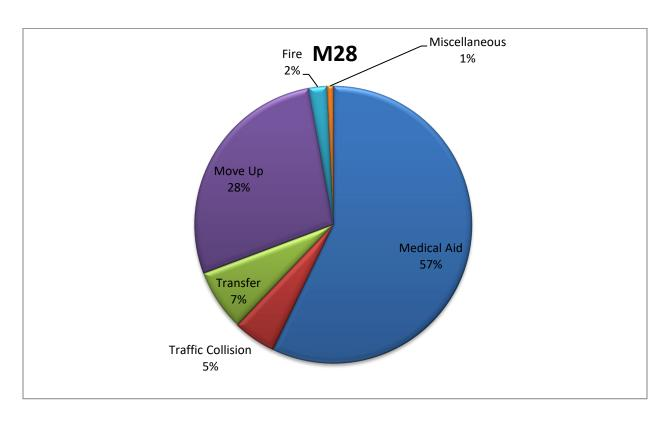
Move/Cover - 78

#### **CQI Statistics:**

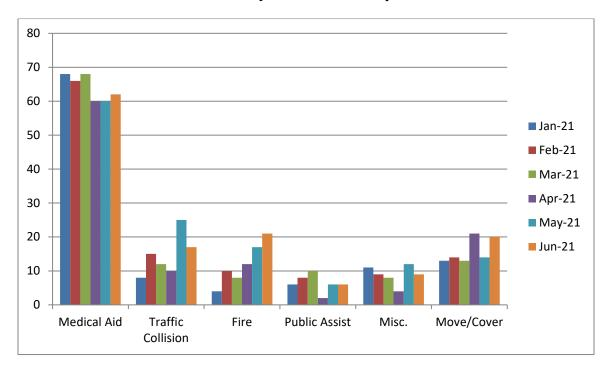
M28: 118/126 - 93.6%

<u>E28</u>: 4/9 – 44.4%

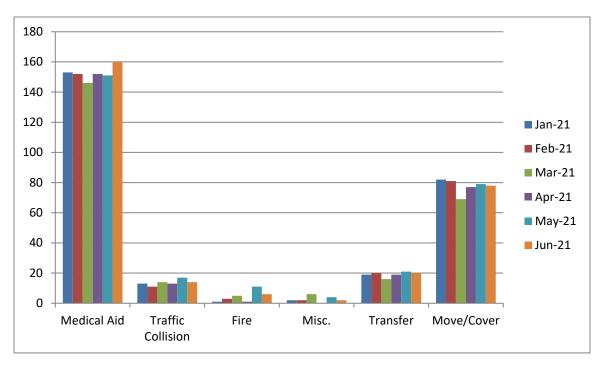




## **E28 Monthly Statistics Comparison**



## **M28 Monthly Statistics Comparison**





#### Station 72 Run Review June

**ENGINE 72:** 47 Total Calls

Medical Aid- 29

Fire- 5

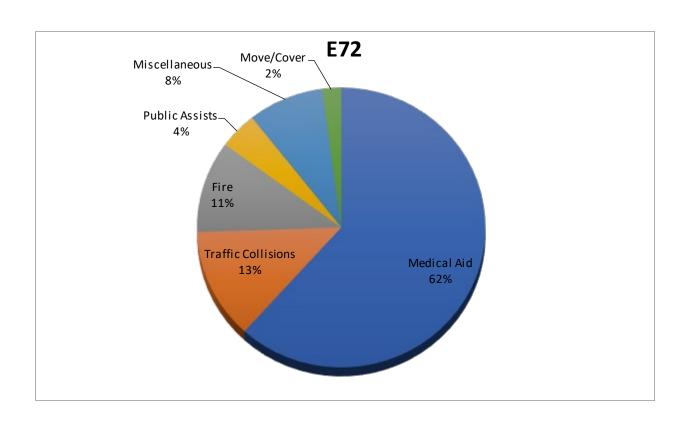
Traffic Collision- 6

Public Assist- 2

Misc- 4

Move/Cover - 1

**CQI Statistics:** 8/8 – 100%



**E72 Monthly Statistics Comparison** 

