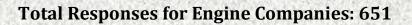
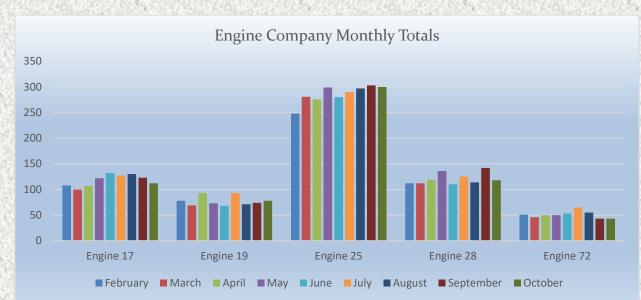
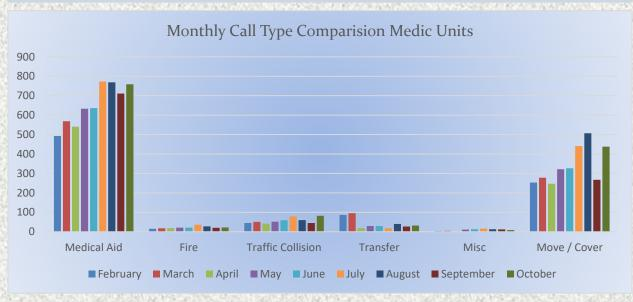


### Monthly Run Statistics and Call Break Down – October 2022 Engine Companies and Medic Units









900

# El Dorado County Fire Protection District

## **Total Responses for Medic Units: 1,341**



# Monthly Call Type Comparision Medic Units

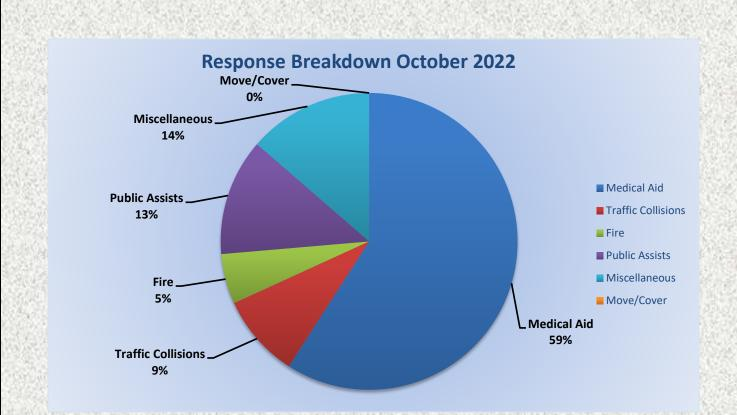




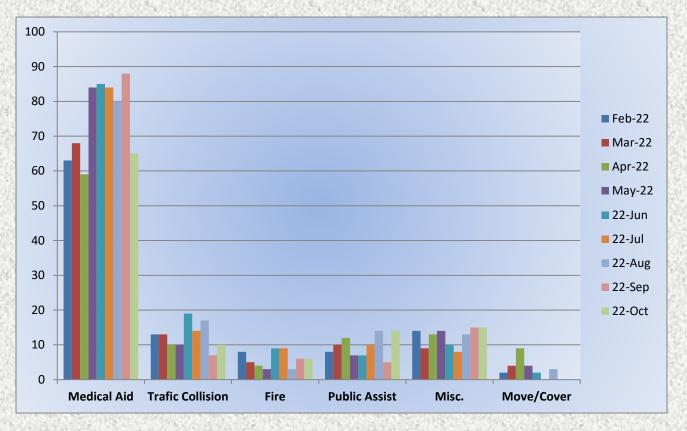
Station 17 Run Review October 2022

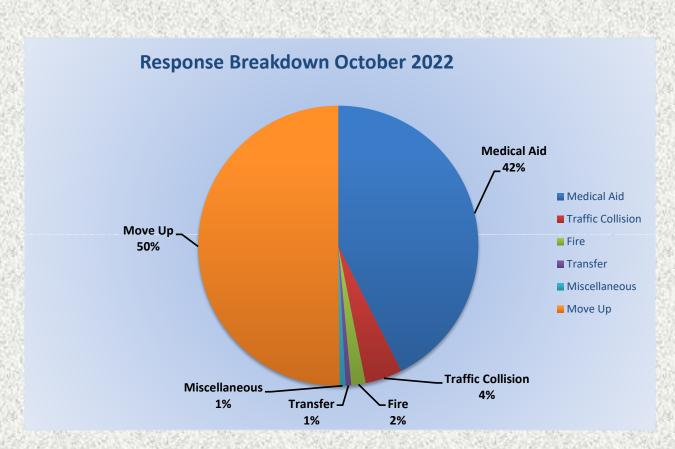
ENGINE 17: 112 Total Calls Medical Aid- 65 Fire- 6 Traffic Collision- 10 Public Assist- 14 Misc.- 15 Move/Cover - 2

MEDIC 17: 303 Total Calls <u>Medical Aid-</u> 129 <u>Fire-</u> 5 <u>Traffic Collision-</u> 13 <u>Transfer-</u> 2 <u>Misc-2</u> <u>Move/Cover -</u> 152

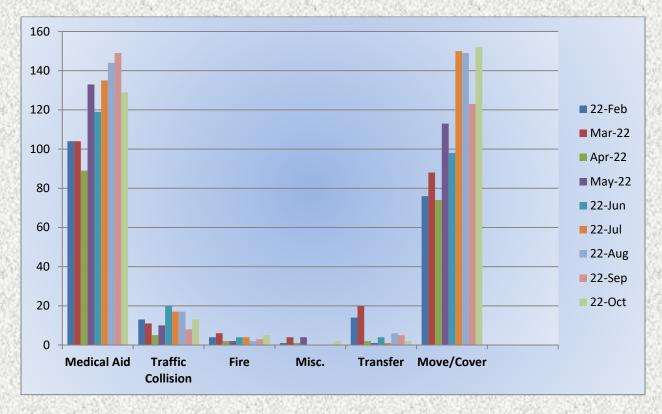


# **E17 Monthly Statistics Comparison**





M17 Monthly Statistics Comparison

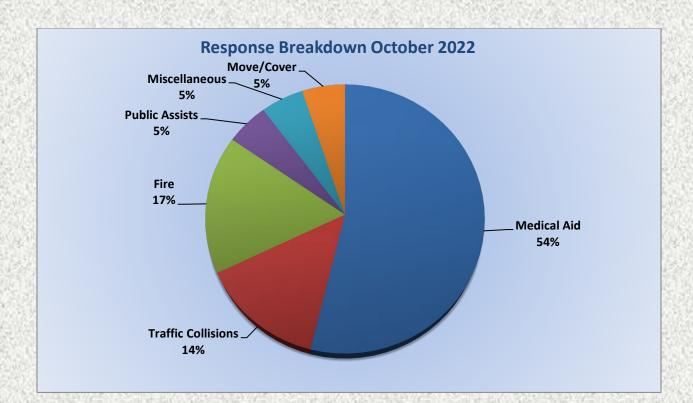




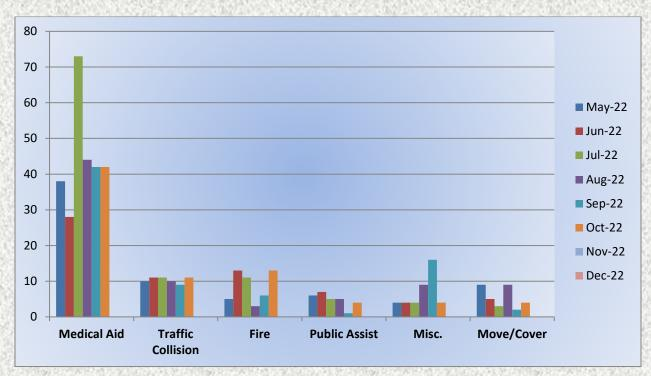
Station 19 Run Review October 2022

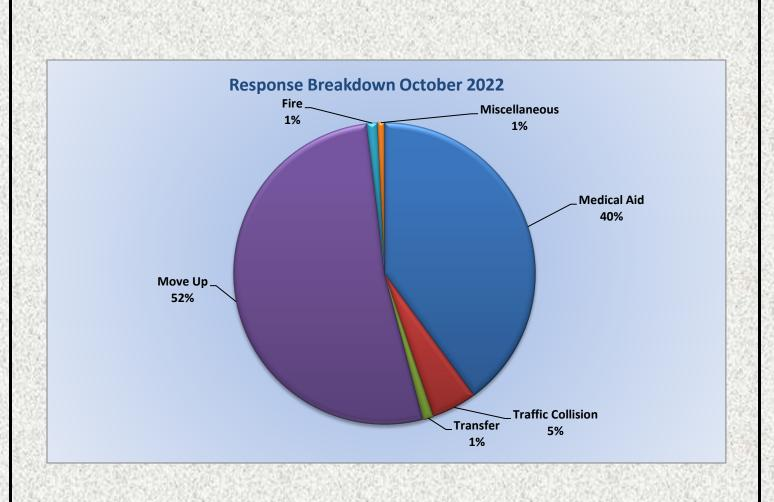
ENGINE 19: 78 Total Calls <u>Medical Aid -</u> 42 <u>Fire -</u> 13 <u>Traffic Collision -</u> 11 <u>Public Assist -</u> 4 <u>Misc. -</u> 4 <u>Move/Cover -</u> 4

MEDIC 19: 269 Total Calls <u>Medical Aid-</u> 107 <u>Fire-</u> 3 <u>Traffic Collision-</u> 13 <u>Transfer-</u> 3 <u>Misc.-</u> 3 <u>Move/Cover -</u> 140

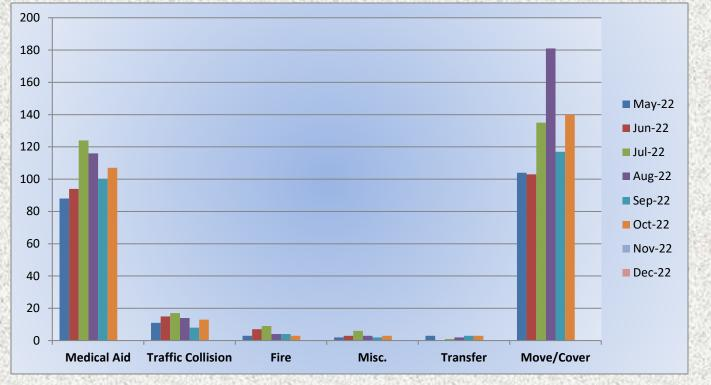


# **E19 Monthly Statistics Comparison**





M19 Monthly Statistics Comparison

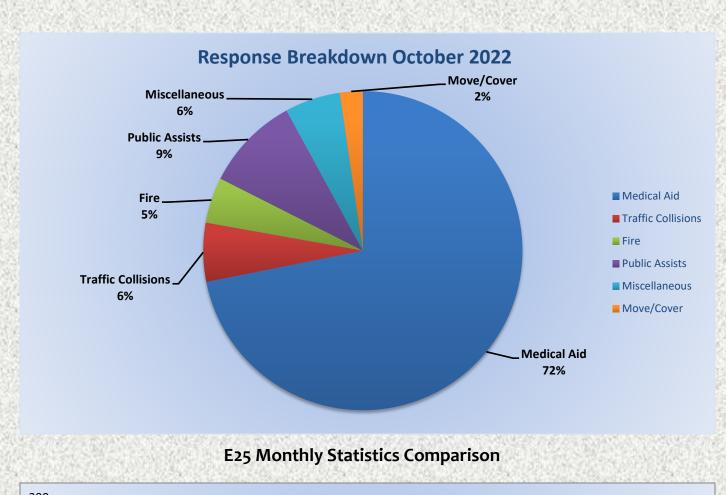


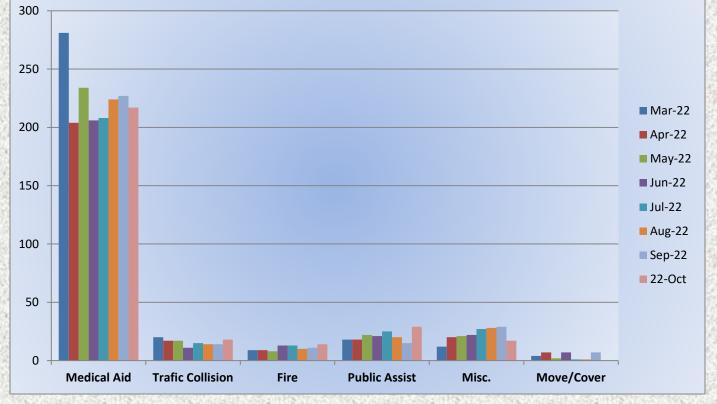


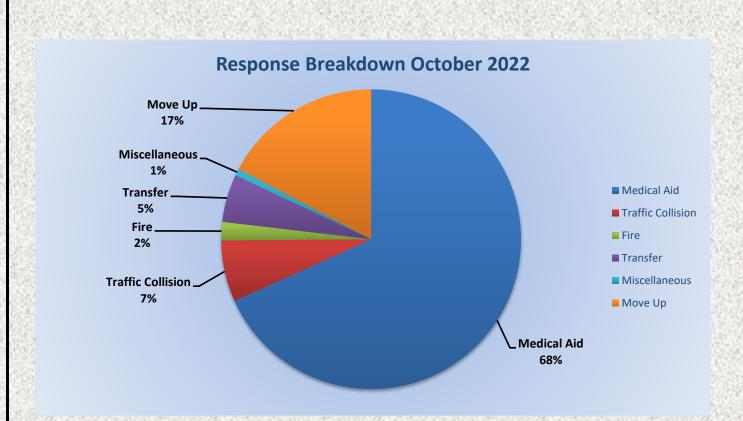
#### Station 25 Run October Review 2022

ENGINE 25: 300 Total Calls <u>Medical Aid-</u> 217 <u>Fire-</u> 14 <u>Traffic Collision-</u> 18 <u>Public Assist-</u> 29 <u>Misc-</u> 17 Move/Cover - 5

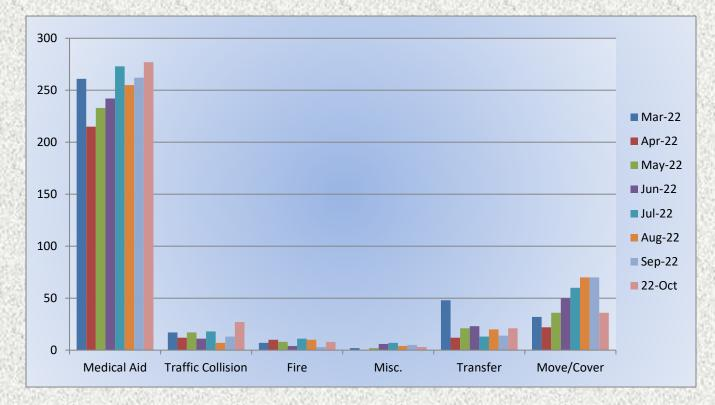
MEDIC 25: 372 Total Calls <u>Medical Aid-</u> 277 <u>Fire-</u> 8 <u>Traffic Collision-</u> 27 <u>Transfer-</u> 21 <u>Misc-</u> 3 <u>Move/Cover -</u> 36







M25 Monthly Statistics Comparison

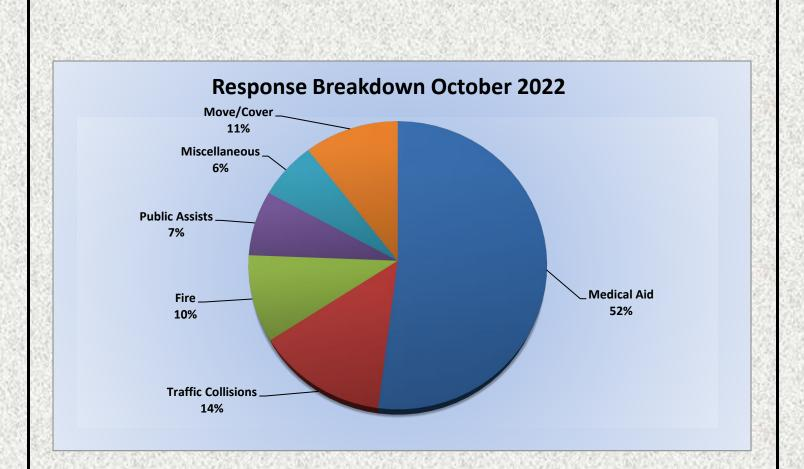




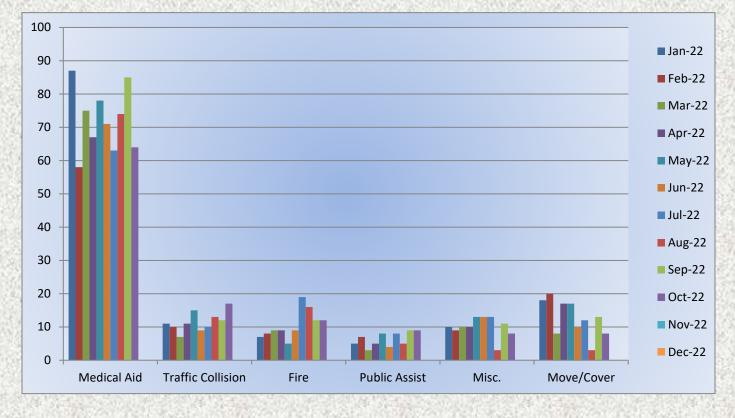
Station 28 Run Review October 2022

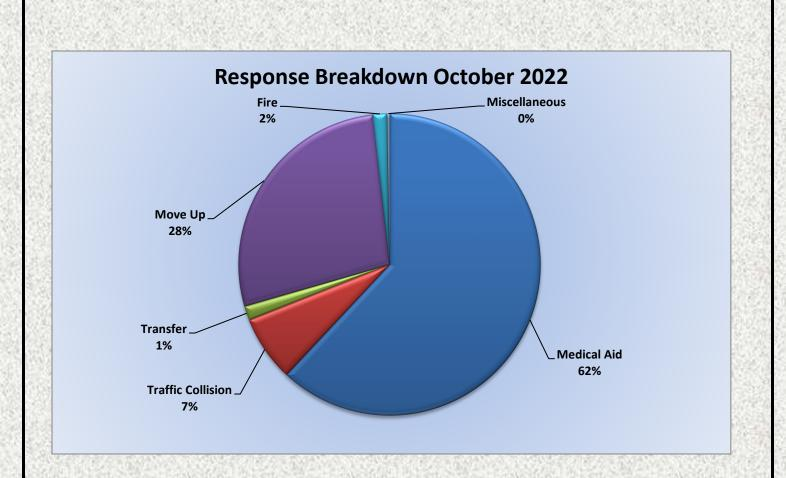
ENGINE 28: 118 Total Calls <u>Medical Aid -</u> 64 <u>Fire -</u> 12 <u>Traffic Collision -</u> 17 <u>Public Assist -</u> 9 <u>Misc -</u> 8 <u>Move/Cover -</u> 8

MEDIC 28: 397 Total Calls <u>Medical Aid-</u> 246 <u>Fire-</u> 6 <u>Traffic Collision-</u> 28 <u>Transfer-</u> 6 <u>Misc-</u> 1 <u>Move/Cover -</u> 110

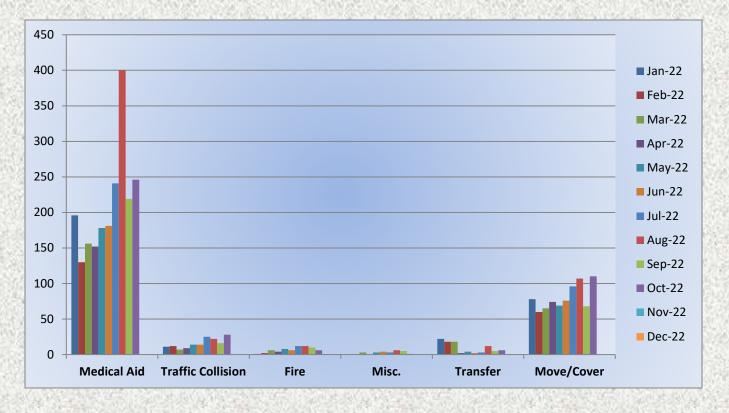


# E28 Monthly Statistics Comparison





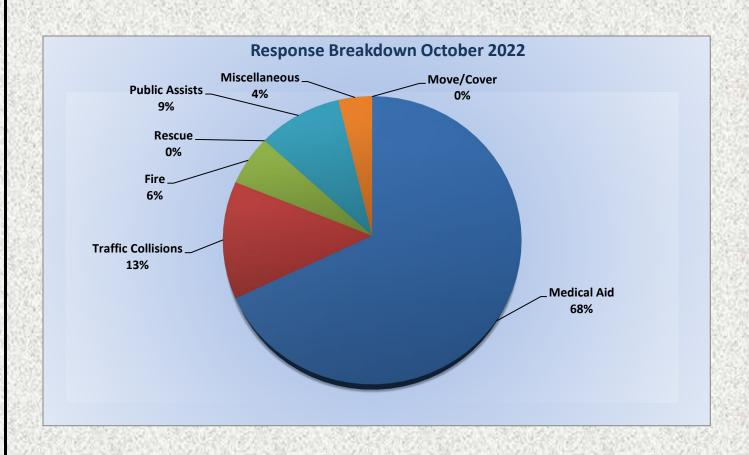
Medic 28 Monthly Statistics Comparison



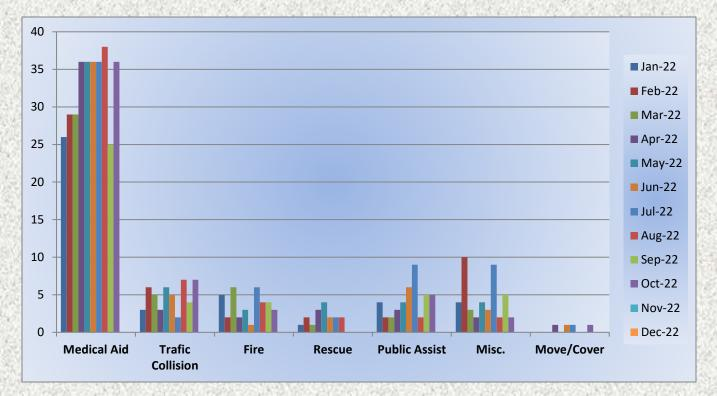


Station 72 Run Review October 2022

ENGINE 72: 43 Total Calls <u>Medical Aid-</u> 36 <u>Fire-</u> 3 <u>Traffic Collision-</u> 7 <u>Rescues-</u> 0 <u>Public Assist-</u> 5 <u>Misc-</u> 2 <u>Move/Cover -</u> 1



**E72 Monthly Statistics Comparison** 





Station 25 Run Statistics October 2022



ENGINE 25: 300 Total Calls Medical Aid- 217 Fire- 14 Traffic Collision- 18 Public Assist - 29 Misc - 17 Move/Cover – 5





MEDIC 25: 372 Total Calls Medical Aid- 277 Fire- 8 Traffic Collision- 27 Transfer - 21 Misc.- 3 Move/Cover - 36



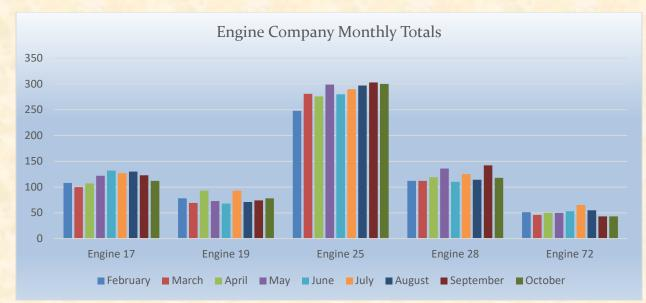


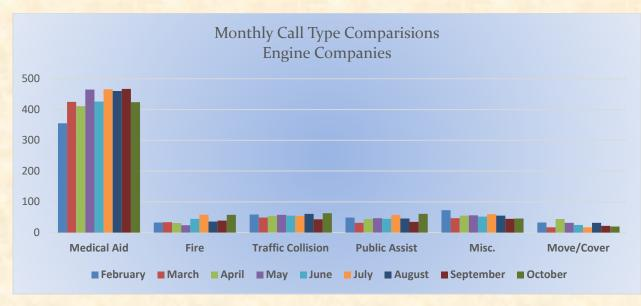




Monthly Run Statistics and Call Break Down – October 2022 Engine Companies and Medic Units

#### Total Responses for Engine Companies: 651



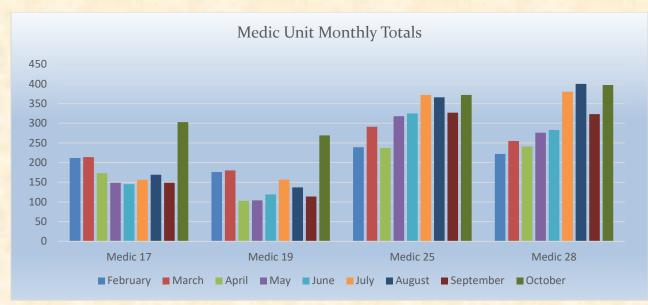


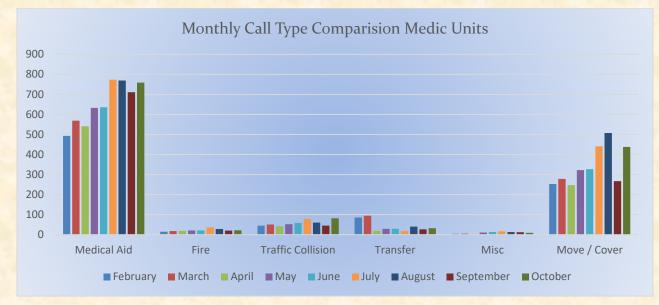






Total Responses for Medic Units: 1341

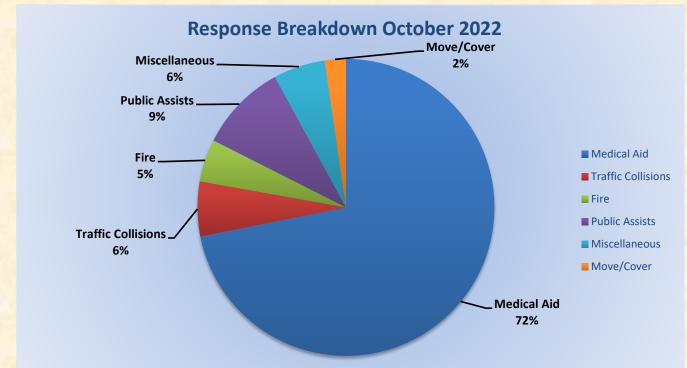


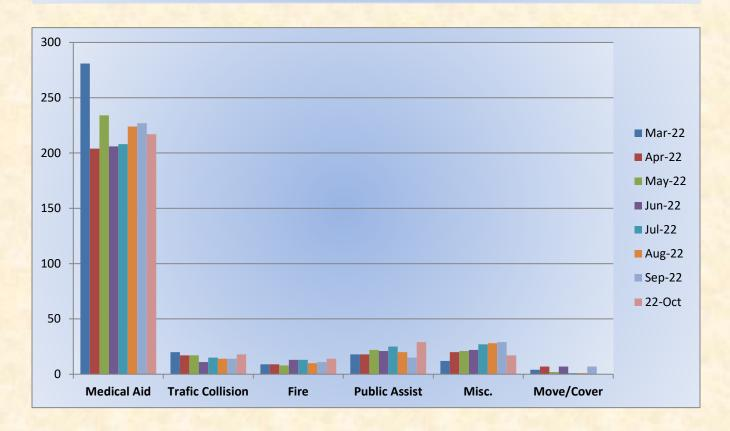




#### **Engine 25 Monthly Statistics Comparison**







FIRE

### **Medic 25 Monthly Statistics Comparison**



