

#### Station 17 Run Review October 2020

**ENGINE 17:** 125 Total Calls

Medical Aid- 76

Fire- 9

Traffic Collision- 13

Public Assist- 14

Misc- 7

Move/Cover - 6

MEDIC 17: 269 Total Calls

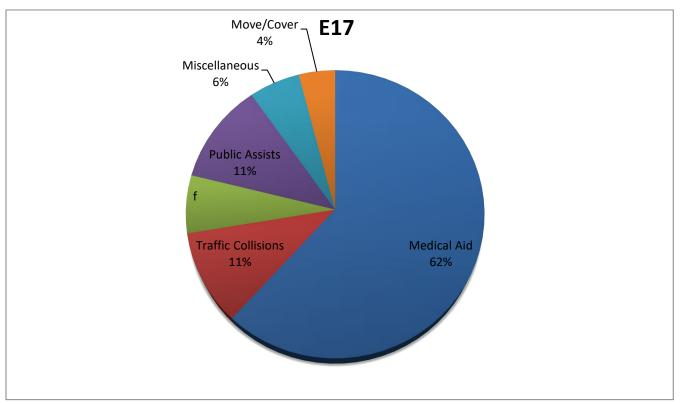
Medical Aid- 132

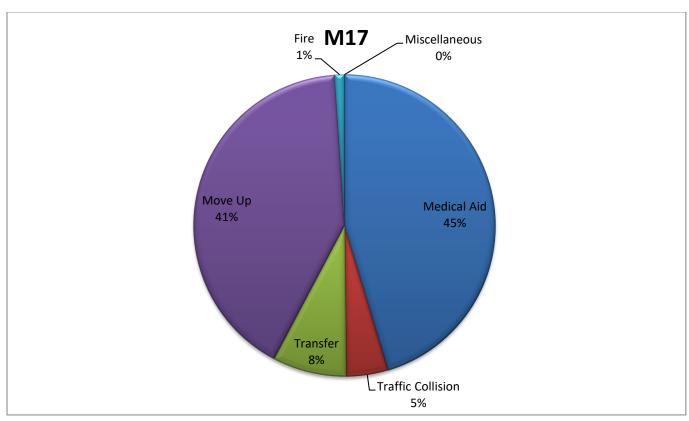
Fire- 3

Traffic Collision- 13

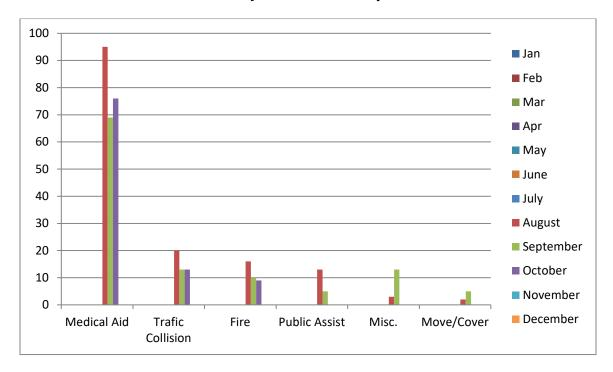
Transfer- 23

Misc- 0

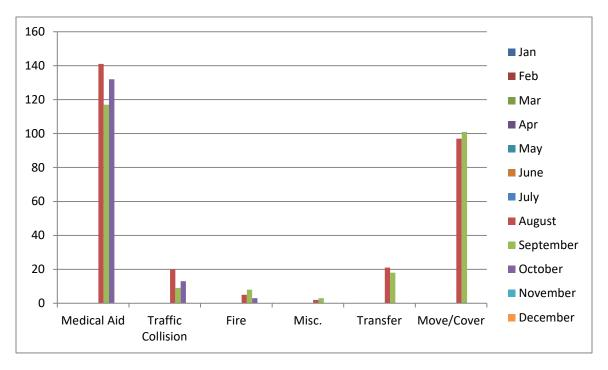




#### **E17 Yearly Statistics Comparison**



### M<sub>17</sub> Quarterly Statistics Comparison





#### Station 19 Run Review October 2020

ENGINE 319: 63 Total Calls

Medical Aid- 38

Fire- 4

<u>Traffic Collision-</u> 9 <u>Public Assist-</u> 14

Misc- 7

Move/Cover - 5

MEDIC 19: 287 Total Calls

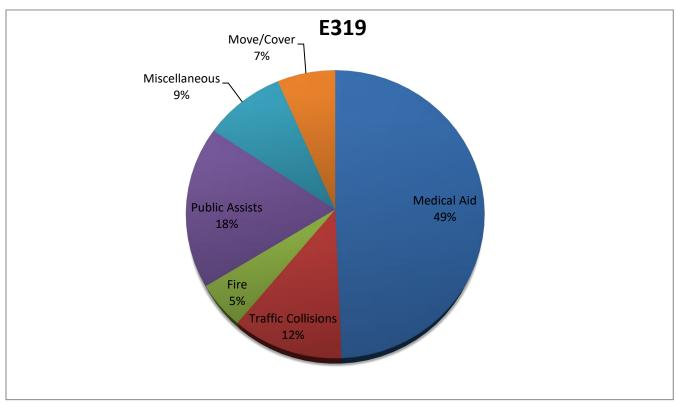
Medical Aid- 111

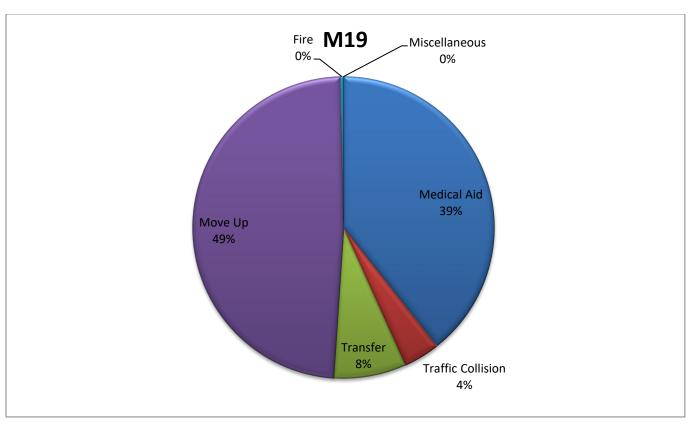
Fire- 1

Traffic Collision- 11

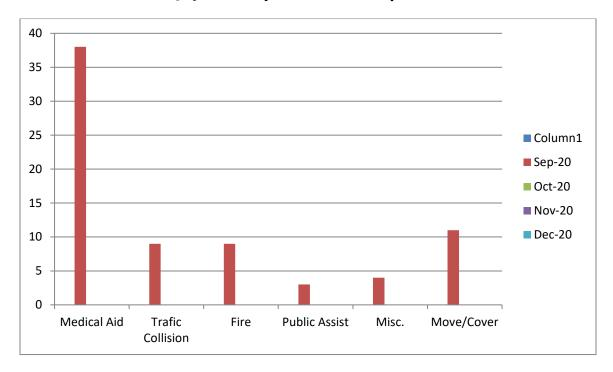
Transfer- 22

Misc- 0

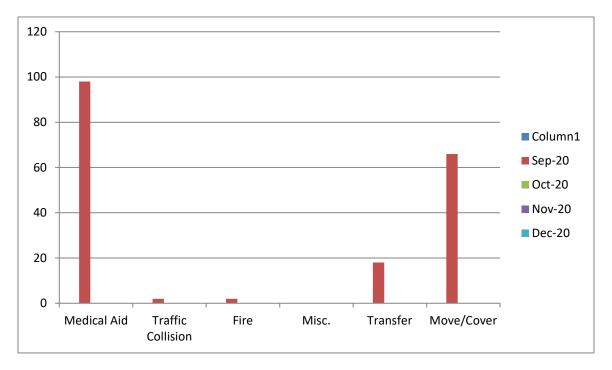




E319 Monthly Statistics Comparison



### **M19 Monthly Statistics Comparison**





#### Station 21 Run Review October 2020

**ENGINE 21**: 116 Total Calls

Medical Aid- 52

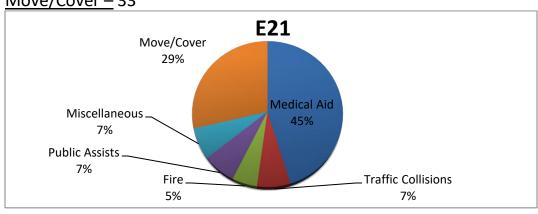
Fire- 6

**Traffic Collision-** 8

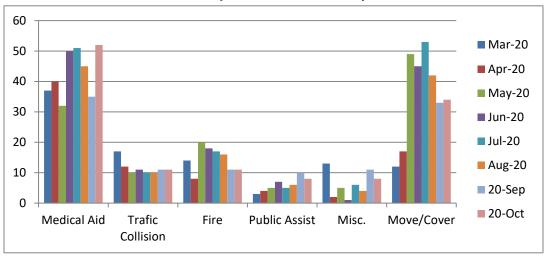
Public Assist- 8

Misc-8





### E21 Monthly Statistics Comparison





#### Downtown Placerville Station 25 Run Review October 2020

**ENGINE 25:** 248 Total Calls

Medical Aid- 165

Fire- 7

<u>Traffic Collision-</u> 17

Public Assist- 21

Misc- 31

Move/Cover - 7

MEDIC 25: 248 Total Calls

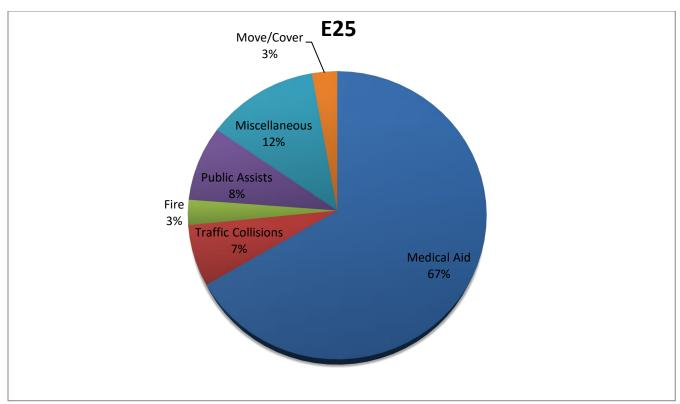
Medical Aid- 207

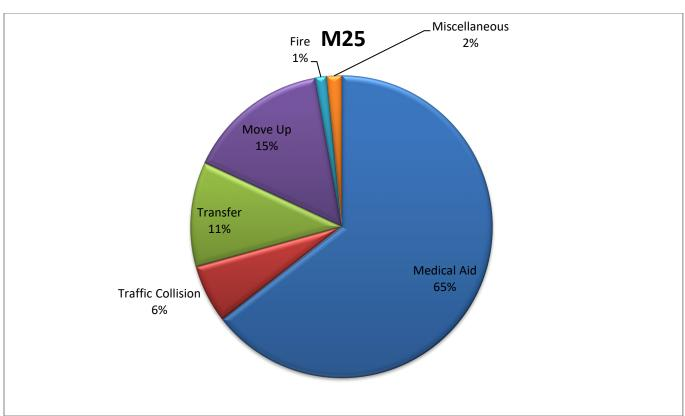
Fire- 4

Traffic Collision- 20

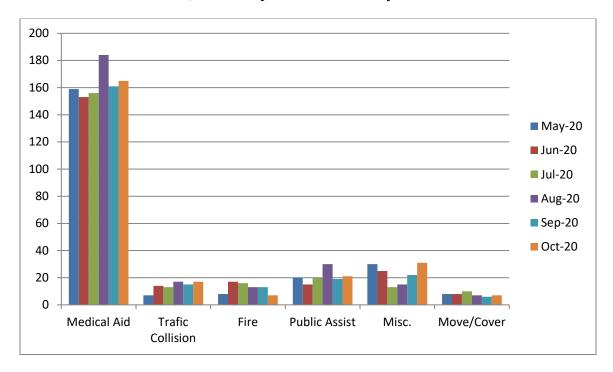
Transfer- 36

Misc- 5

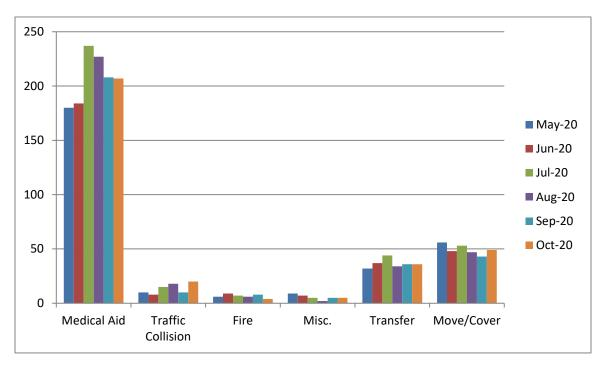




#### **E25 Monthly Statistics Comparison**



### **M25 Monthly Statistics Comparison**





#### Station 28 Run Review October 2020

**ENGINE 28:** 93 Total Calls

Medical Aid- 53

Fire- 8

Traffic Collision- 11

Public Assist- 6

Misc- 6

Move/Cover - 7

MEDIC 28: 267 Total Calls

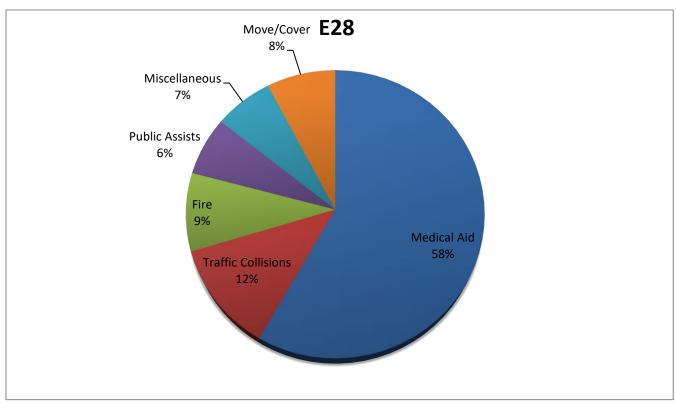
Medical Aid- 149

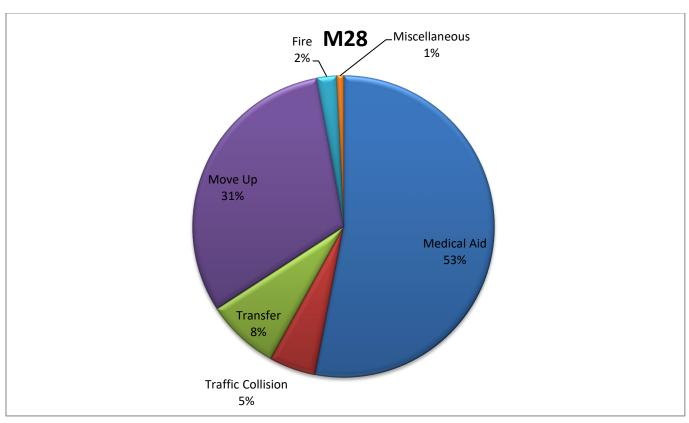
Fire- 6

Traffic Collision- 14

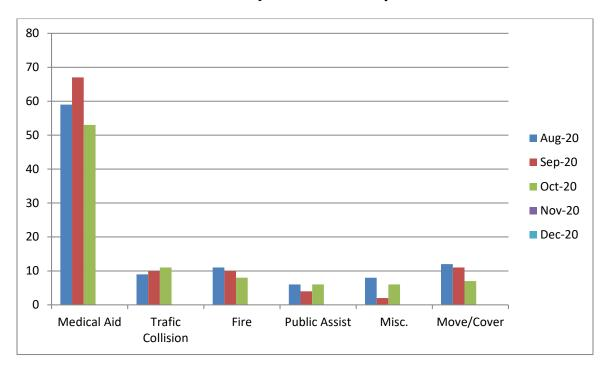
Transfer- 22

Misc- 2

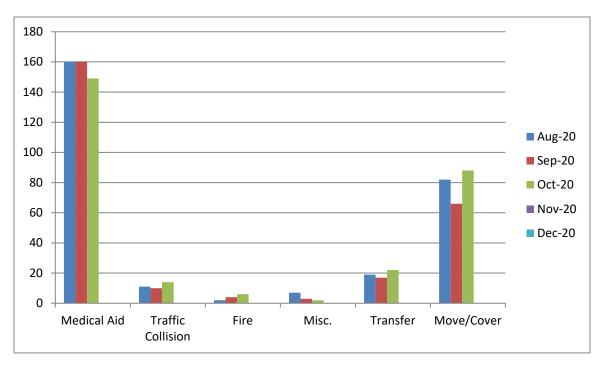




### **E28 Monthly Statistics Comparison**



### **M28 Monthly Statistics Comparison**





#### Station 72 October 2020 Run Review

**ENGINE 72:** 40 Total Calls

Medical Aid- 20

Fire- 2

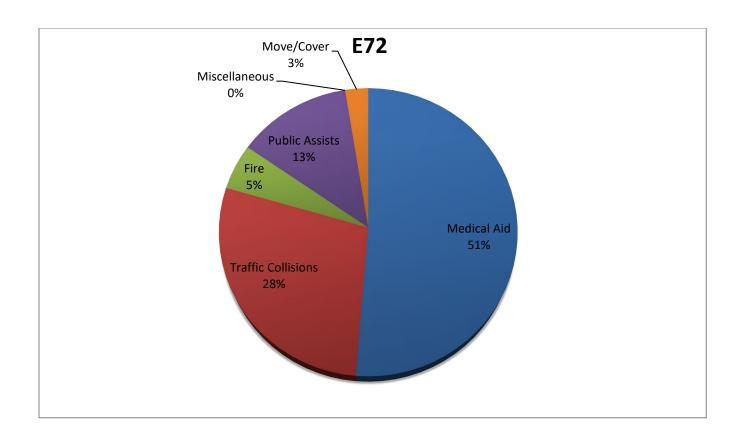
Traffic Collision- 11

Public Assist- 5

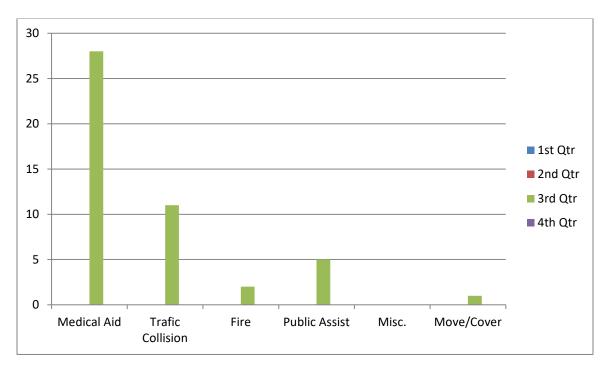
Misc- 0

Move/Cover - 1

**CQI Statistics:** 3/3 – 100%



**E72 October Runs** 



### **MXX Quarterly Statistics Comparison**

