

August 2023

Run Statistics – Engines & Medics



#### Engine Companies: Engine 17: 112

Engine 19: 90 Engine 25: 302 Engine 28: 128 Engine 72: 40 **Total Responses: 672**  Medic Units: Medic 17: 119 Medic 19: 123 Medic 25: 297 Medic 28: 235 Medic 49: 276 Total Responses: 1,050





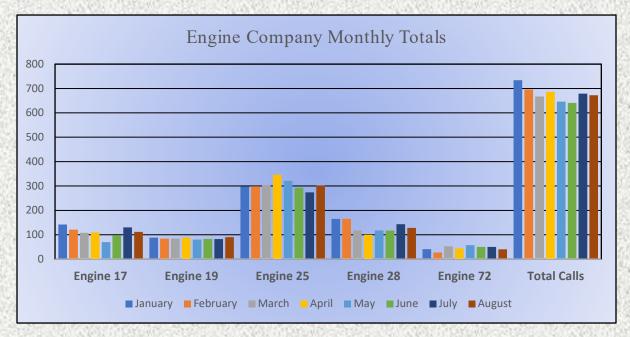


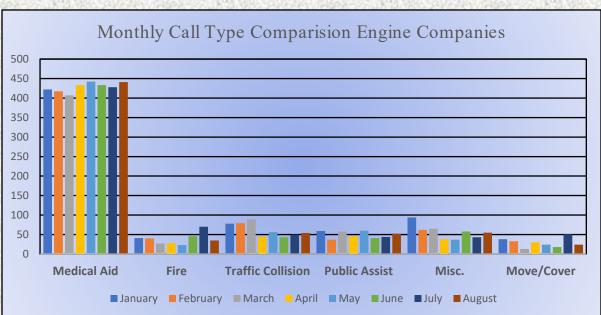


# El Dorado County Fire

## **Protection District**

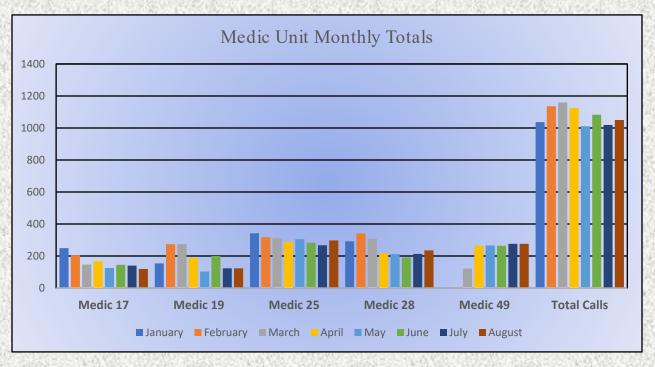
### Monthly Run Statistics and Call Break Down August 2023 Engine Companies and Medic Units

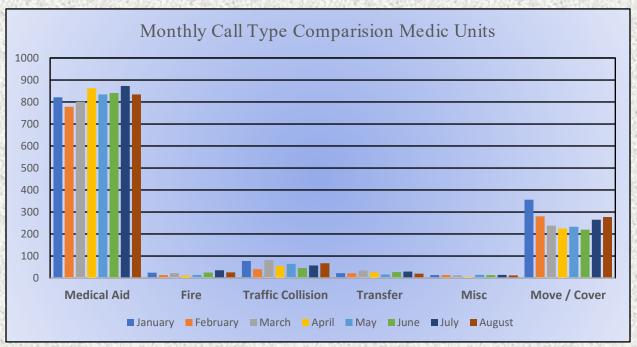






Monthly Run Statistics and Call Break Down August 2023 Engine Companies and Medic Units







Station 25 Run Statistics August 2023



ENGINE 25: 302 Total Calls Medical Aid- 224 Fire- 13 Traffic Collision- 10 Public Assist - 24 Misc. - 20 Move/Cover - 3 MEDIC 25: 297 Total Calls Medical Aid- 249 Fire- 9 Traffic Collision- 10 Transfer - 8 Misc.- 5 Move/Cover - 22





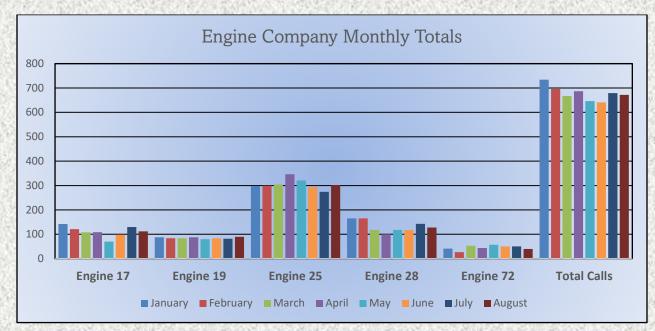


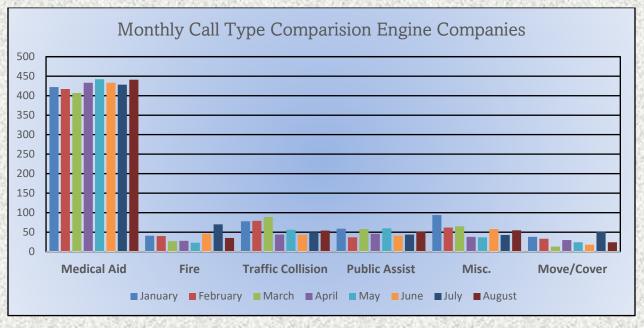




#### Monthly Run Statistics and Call Break Down August 2023 Engine Companies and Medic Units

## **Total Responses for Engine Companies: 672**



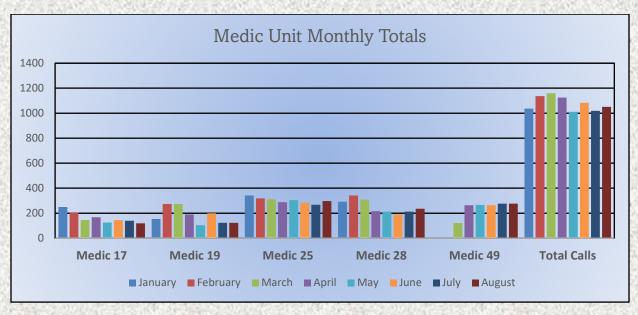


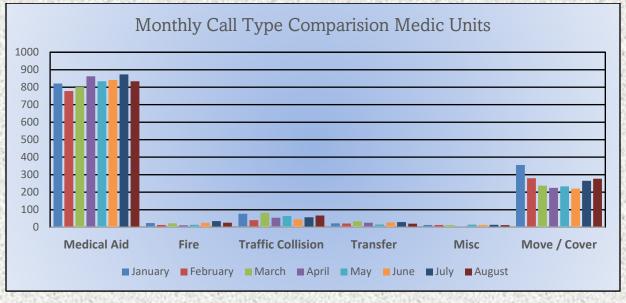






Total Responses for Medic Units: 1,050

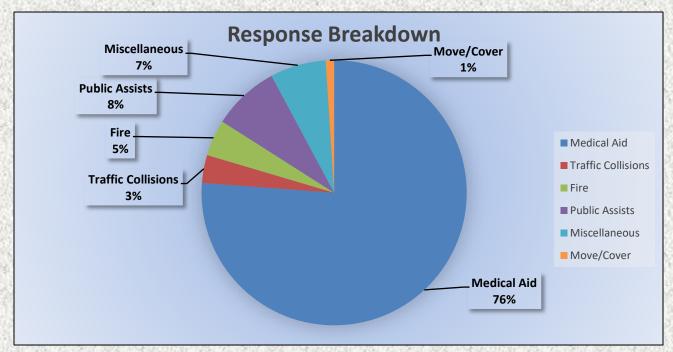


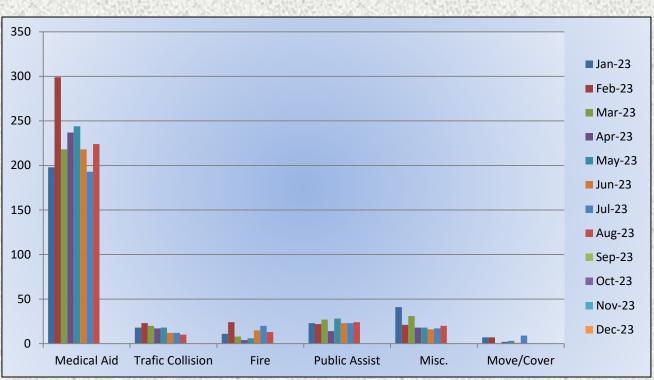


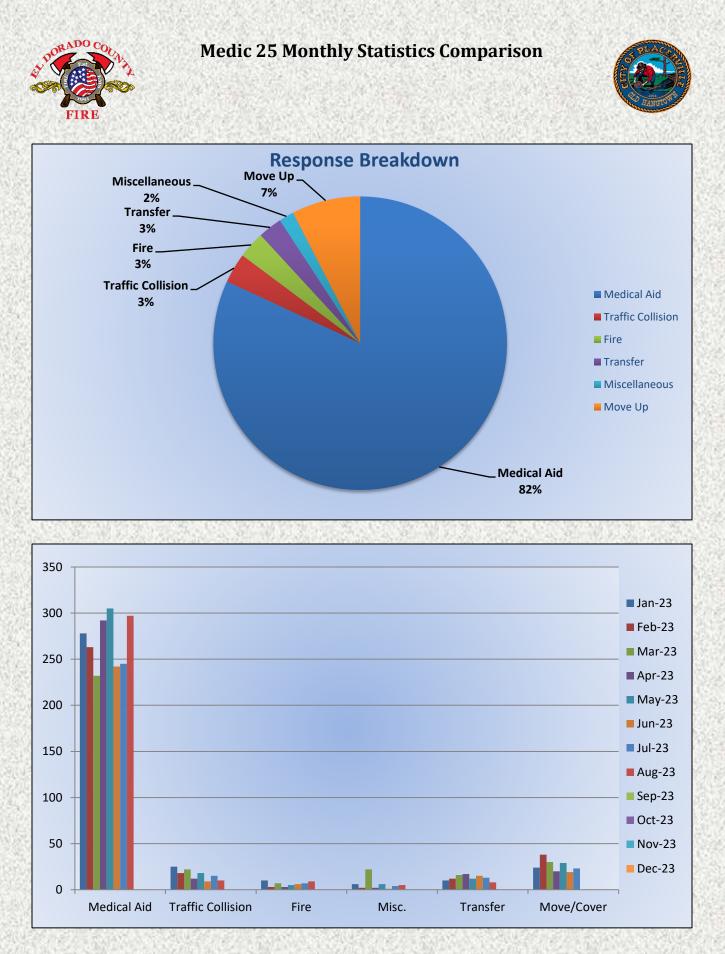


#### **Engine 25 Monthly Statistics Comparison**







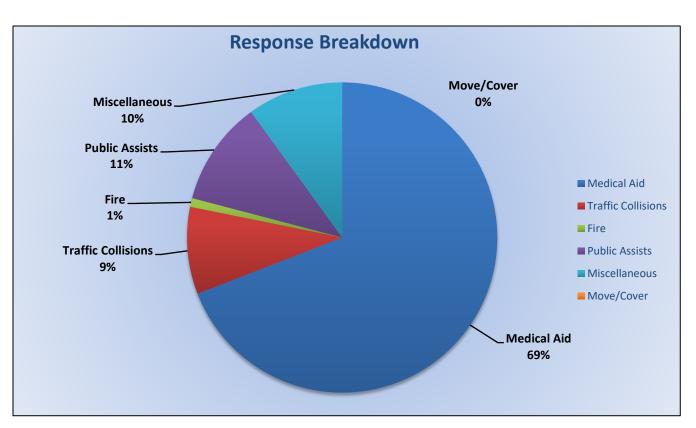




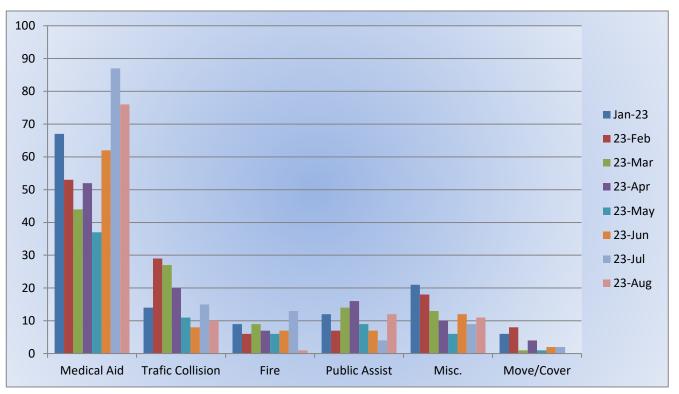
## Station 17 Run Review August 2023

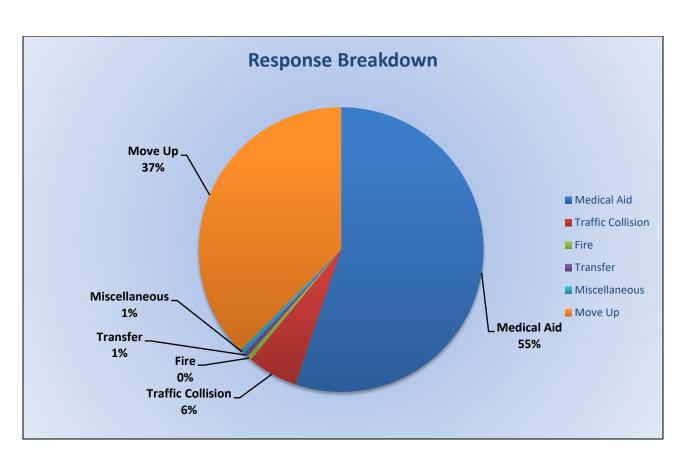
#### ENGINE 17: 112 Total Calls <u>Medical Aid-</u> 76 <u>Fire-</u> 1 <u>Traffic Collision-</u> 10 <u>Public Assist-</u> 12 <u>Misc-</u> 11 <u>Move/Cover -</u> 0

MEDIC 17: 119 Total Calls <u>Medical Aid</u>- 106 <u>Fire-</u> 1 <u>Traffic Collision-</u> 11 <u>Transfer-</u> 1 <u>Misc-</u> 1 <u>Move/Cover -</u> 70

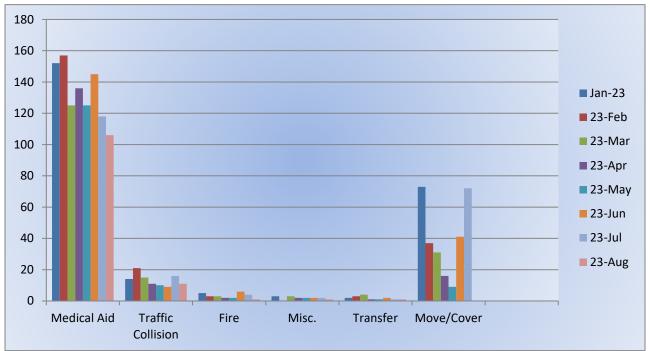


E17 Monthly Statistics Comparison







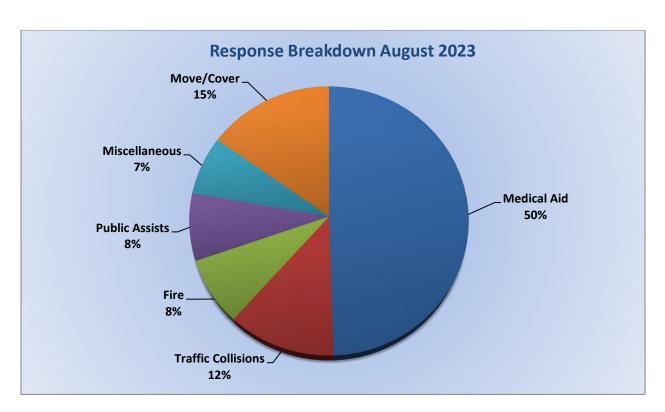




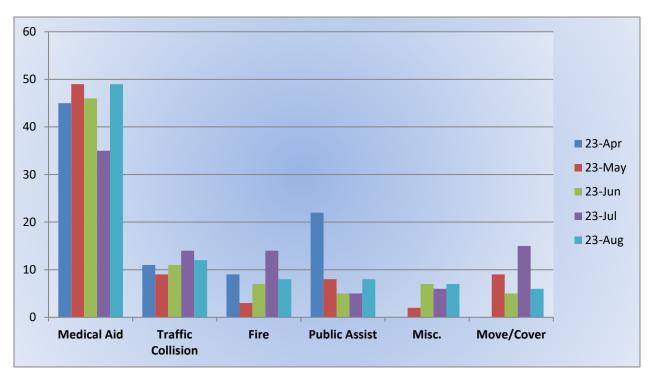
## Station 19 Run Review August 2023

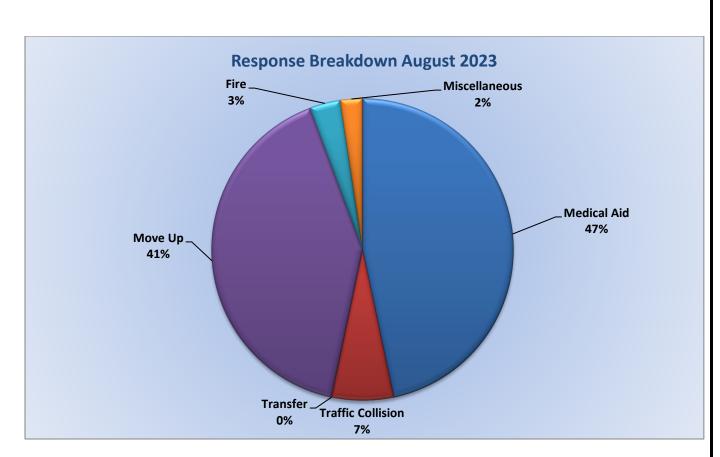
ENGINE 19: 90 Total Calls <u>Medical Aid -</u> 49 <u>Fire -</u> 8 <u>Traffic Collision - 12</u> <u>Public Assist -</u> 8 <u>Misc. -</u> 7 <u>Move/Cover -</u> 6

MEDIC 19: 123 Total Calls <u>Medical Aid-</u> 99 <u>Fire-</u> 7 <u>Traffic Collision-</u> 14 <u>Transfer-</u> 0 <u>Misc.-</u> 5 <u>Move/Cover -</u> 87

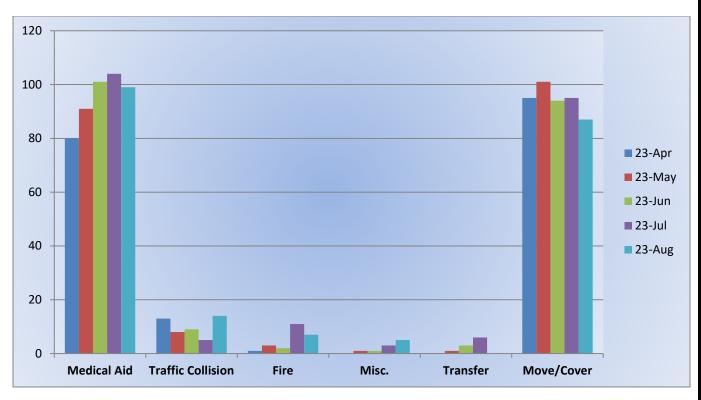


## E19 Monthly Statistics Comparison







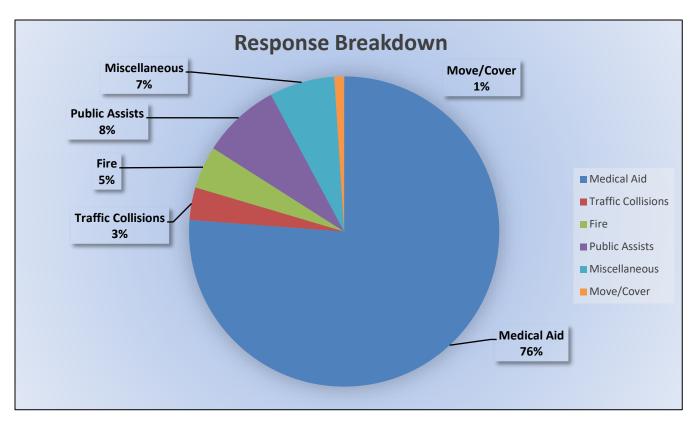




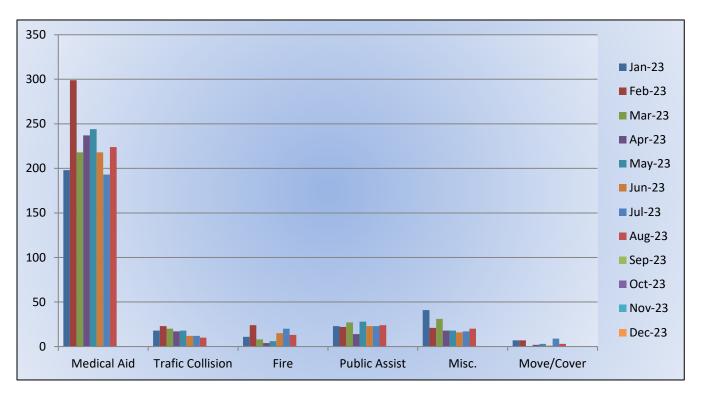
## Station 25 Run Review August 2023

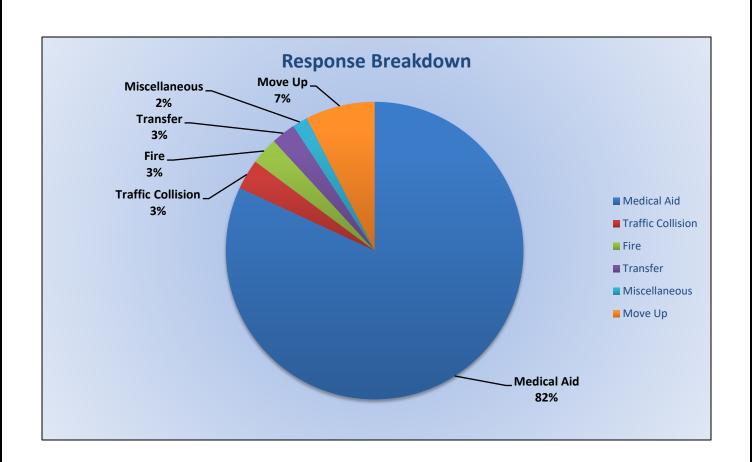
#### ENGINE 25: 302 Total Incidents <u>Medical Aid-</u> 224 <u>Fire-</u> 13 <u>Traffic Collision-</u> 10 <u>Public Assist-</u> 24 <u>Misc-</u> 20 <u>Move/Cover -</u> 3

#### MEDIC 25: 297 Total Incidents <u>Medical Aid-</u> 249 <u>Fire-</u> 9 <u>Traffic Collision-</u> 10 <u>Transfer-</u> 8 <u>Misc-</u>5 <u>Move/Cover –</u> 22

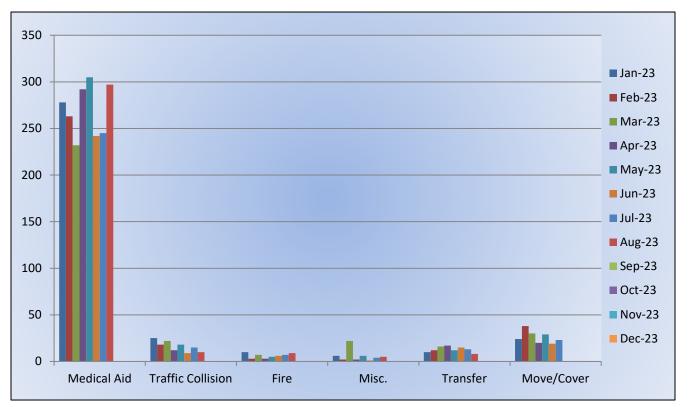


E25 Monthly Statistics Comparison





M25 Monthly Statistics Comparison

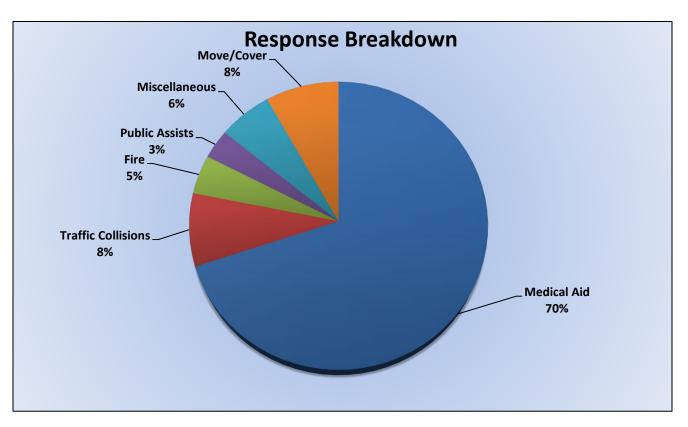




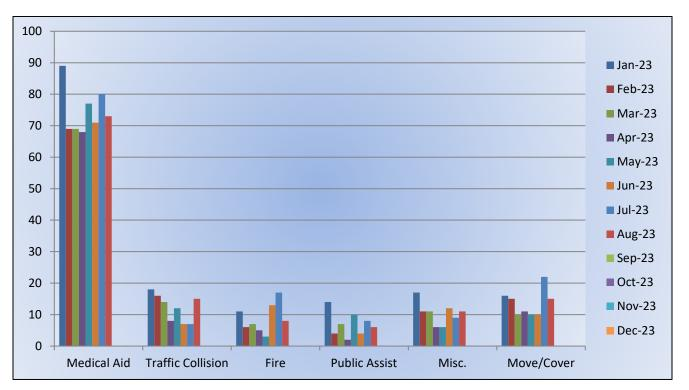
## Station 28 Run Review August 2023

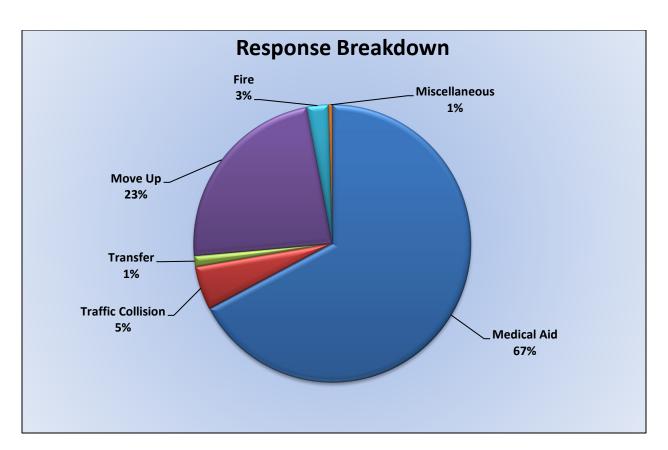
ENGINE 28: 128 Total Calls <u>Medical Aid -</u> 73 <u>Fire -</u> 8 <u>Traffic Collision -</u> 15 <u>Public Assist -</u> 6 <u>Misc -</u> 11 <u>Move/Cover -</u> 15

MEDIC 28: 235 Total Calls <u>Medical Aid-</u> 158 <u>Fire-</u> 6 <u>Traffic Collision-</u> 12 <u>Transfer-</u> 3 <u>Misc-</u> 1 <u>Move/Cover –</u> 55

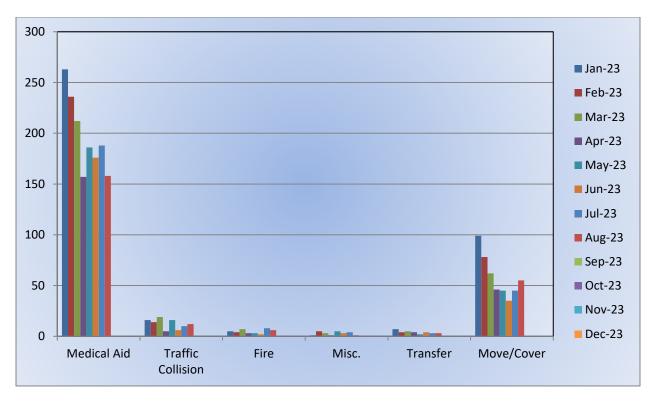


E28 Monthly Statistics Comparison





M28 Monthly Statistics Comparison





## Station 72 and Medic 49 Run Review August 2023

#### ENGINE 72: 40 Total Calls

Medical Aid – 19

<u>Fire</u> – 5

<u>Traffic Collision</u> – 7

<u>Pubilc Assist</u> – 2

<u>Misc</u> – 6

Move/Cover - 0

MEDIC 49: 276 Total Calls

Medical Aid – 222

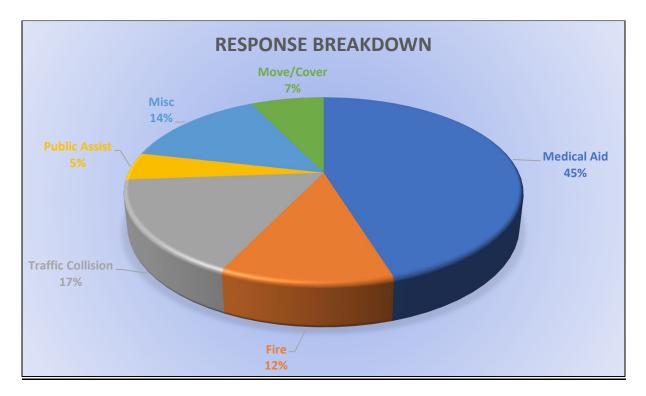
<u>Fire</u> – 3

Traffic Collision – 20

<u>Transfer</u> – 8

<u>Misc</u> – 0

Move/Cover – 43



E72 Monthly Statistics Comparison

