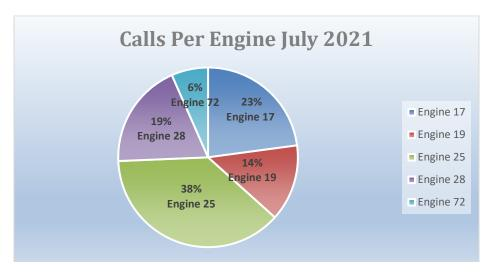
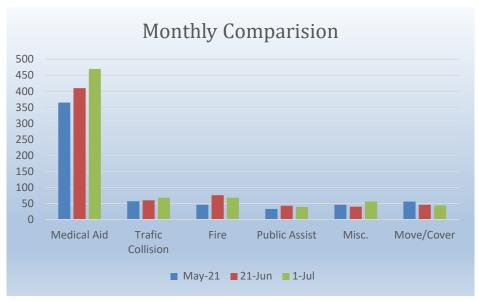


### Total Calls July 2021

#### 675 Total Calls

Medical Aid- 470 Fire- 68 Traffic Collision- 68 Public Assist- 39 Misc- 56 Move/Cover - 44







#### Station 17 Run Review July 2021

**ENGINE 17:** 156 Total Calls

Medical Aid- 95

Fire- 25

Traffic Collision- 23

Public Assist- 6

Misc- 5

Move/Cover - 2

MEDIC 17: 286 Total Calls

Medical Aid-127

<u>Fire-</u> 12

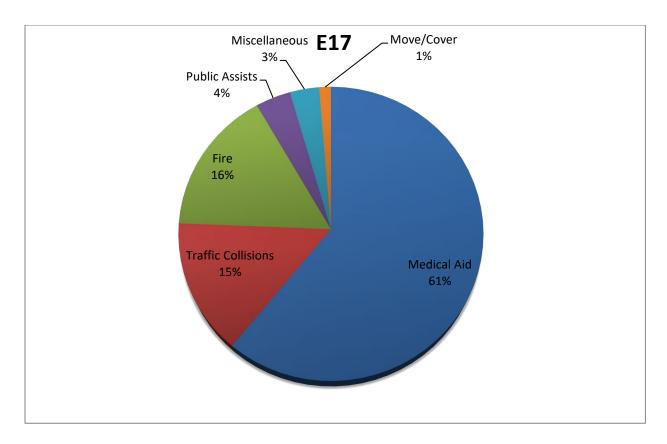
Traffic Collision- 21

Transfer- 18

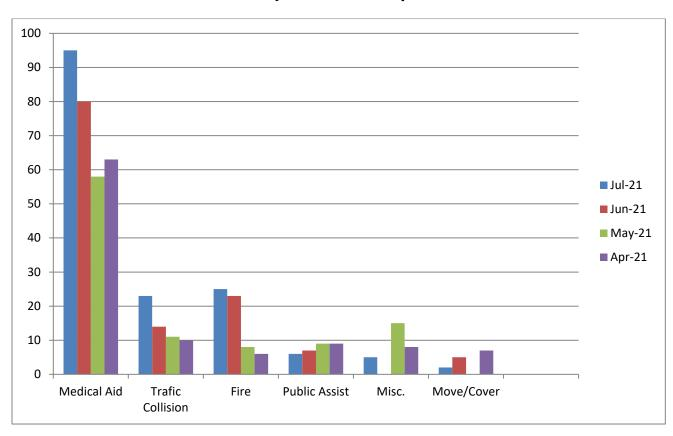
Misc- 4

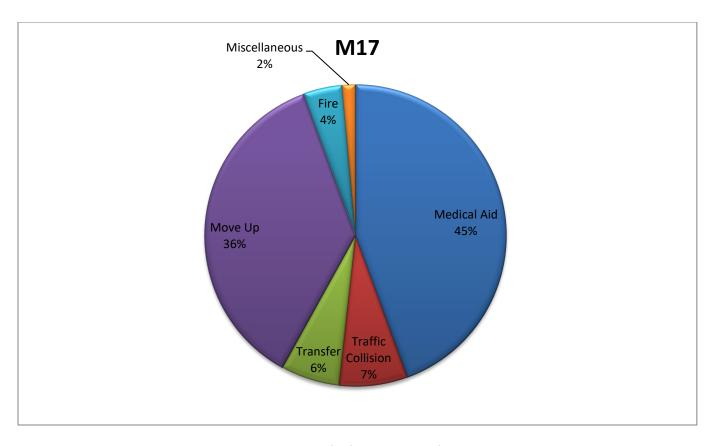
Move/Cover - 104

**CQI Statistics:** Pending, standby

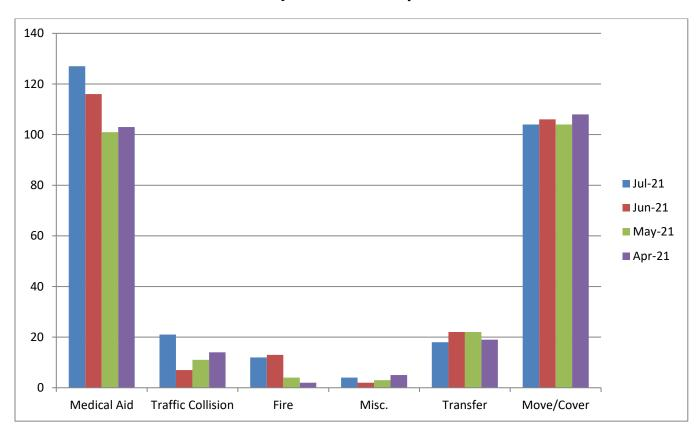


**E17 Monthly Statistics Comparison** 





M<sub>17</sub> Monthly Statistics Comparison





#### Station 19 Run Review July 2021

**ENGINE 19:** 95 Total Calls

Medical Aid- 94

Fire- 13

Traffic Collision- 12

Public Assist- 5

Misc- 11

Move/Cover - 11

MEDIC 19: 127 Total Calls

Medical Aid- 113

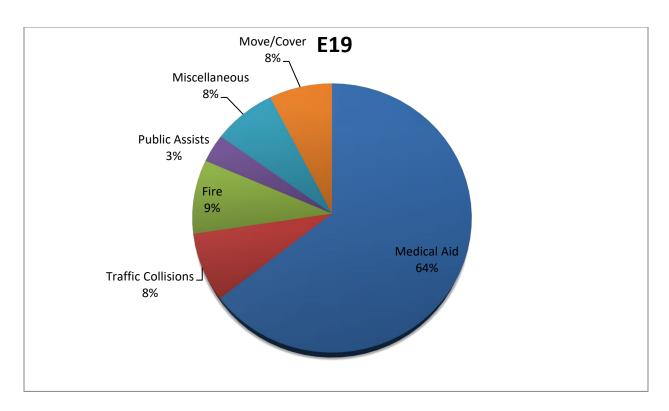
Fire- 3

Traffic Collision- 10

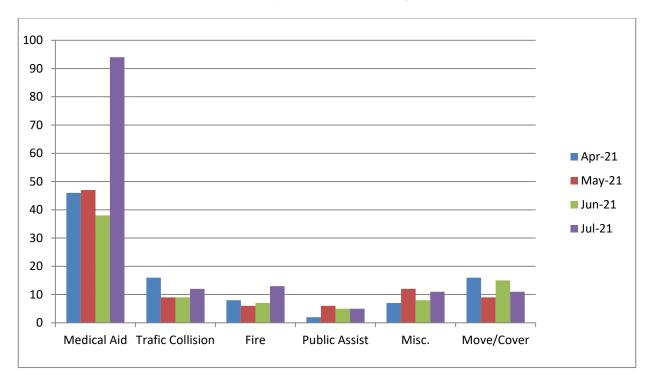
Transfer- 21

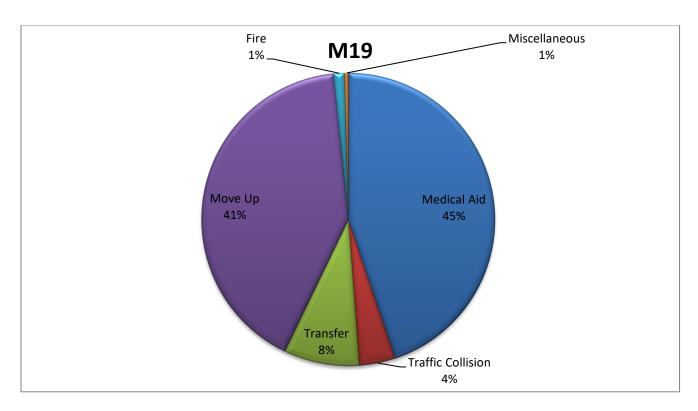
Misc- 1

Move/Cover - 104

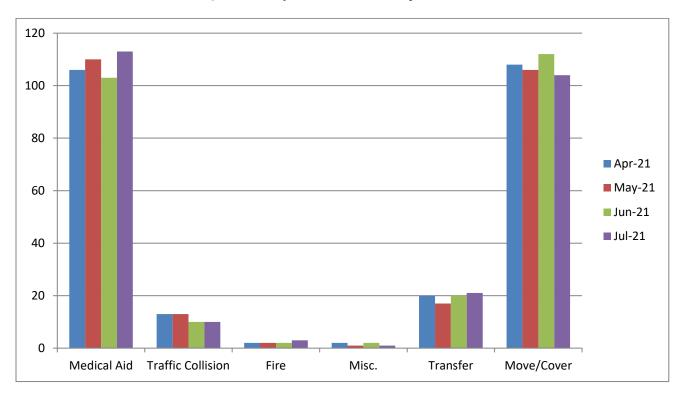


**E19 Monthly Statistics Comparison** 





M<sub>19</sub> Monthly Statistics Comparison





#### Station 25 Run Review July 2021

**ENGINE 25:** 257 Total Calls

Medical Aid- 181

<u>Fire-</u> 10

Traffic Collision- 16

Public Assist- 18

Misc- 27

Move/Cover - 5

MEDIC 25: 360 Total Calls

Medical Aid- 256

Fire- 7

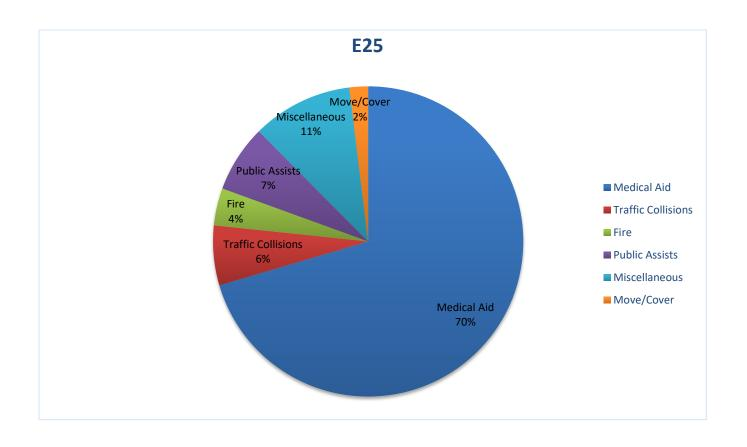
Traffic Collision- 16

Transfer- 36

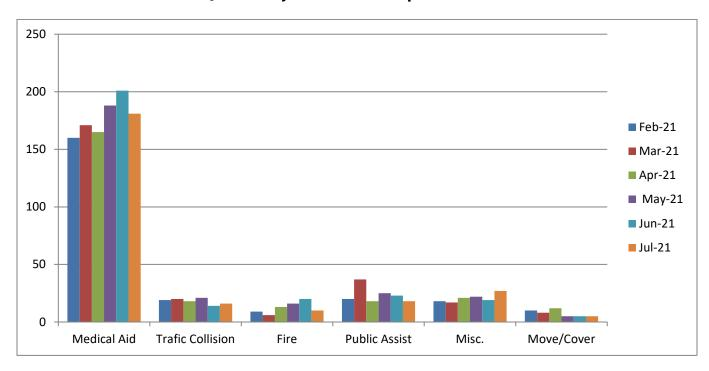
Misc-4

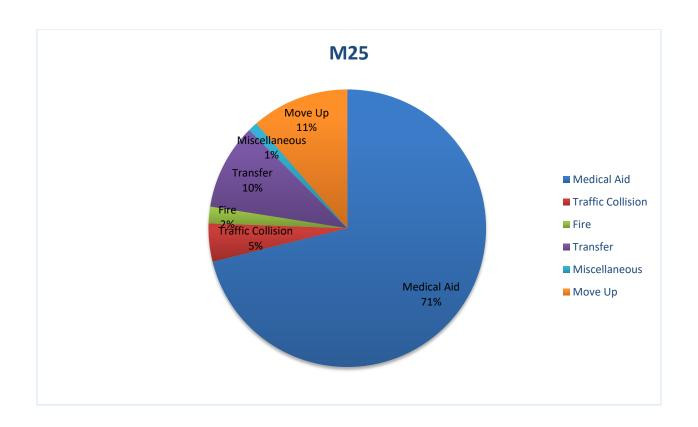
Move/Cover - 41

**CQI Statistics:** 180/227 – 80%

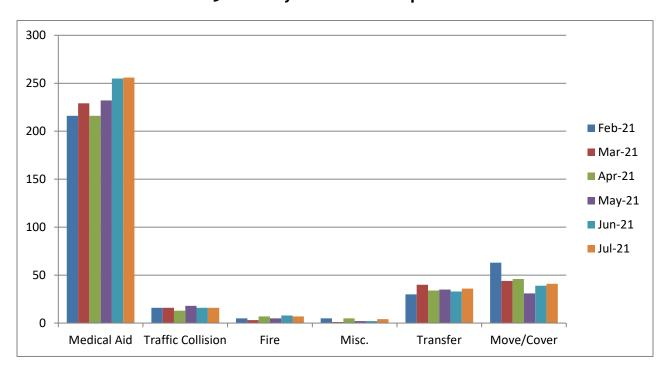


### **E25 Monthly Statistics Comparison**





### M<sub>25</sub> Monthly Statistics Comparison





#### Station 28 Run Review July 2021

**ENGINE 28:** 130 Total Calls

Medical Aid- 76

Fire- 14

Traffic Collision- 6

Public Assist- 4

Misc- 9

Move/Cover - 21

MEDIC 28: 291 Total Calls

Medical Aid- 169

<u>Fire-</u> 10

**Traffic Collision-** 14

Transfer- 22

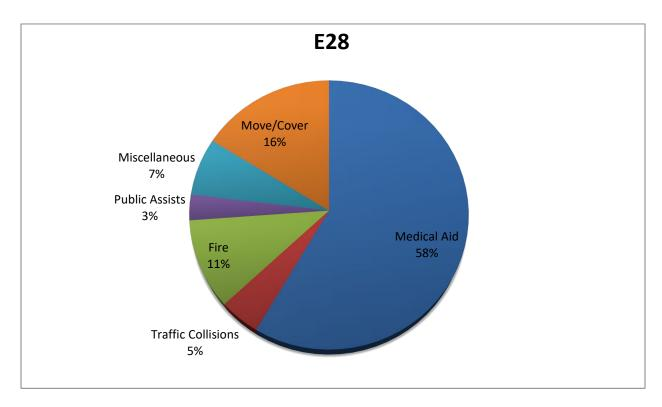
Misc- 2

Move/Cover - 91

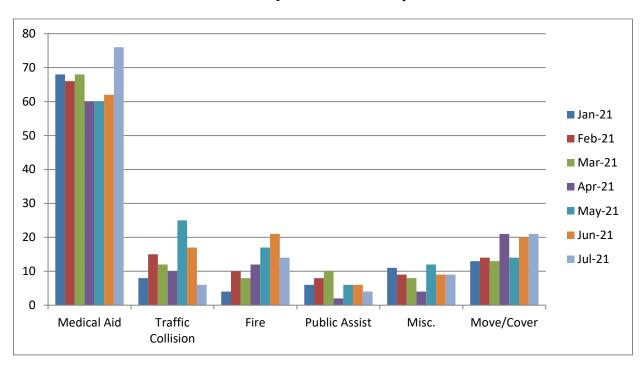
#### **CQI Statistics:**

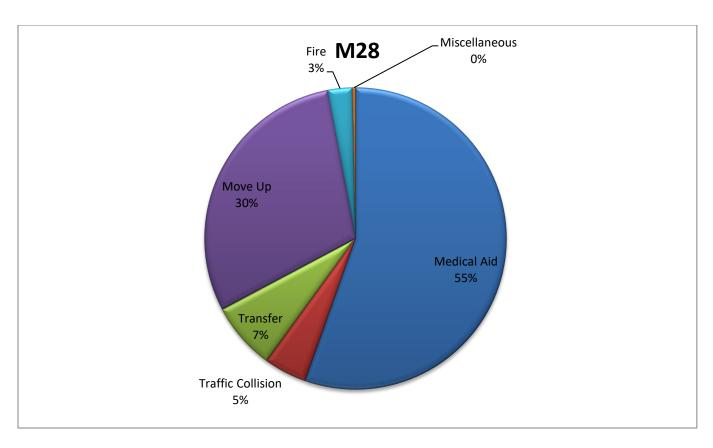
<u>M28</u>: 110/126 – 87%

E28: 9/11-81%

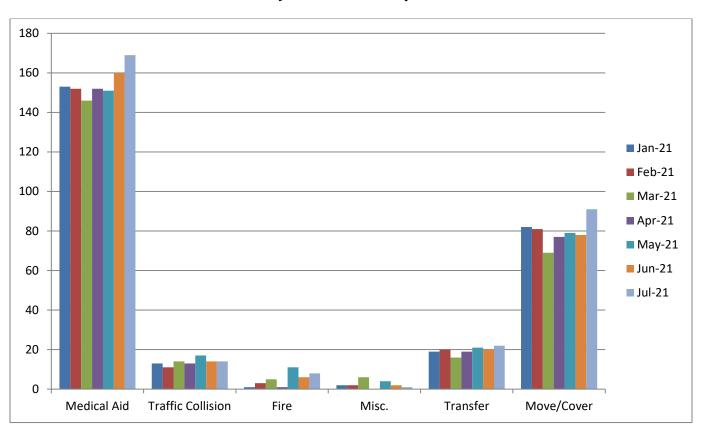


**E28 Monthly Statistics Comparison** 





M<sub>2</sub>8 Monthly Statistics Comparison





#### Station 72 Run Review July

**ENGINE 72:** 45 Total Calls

Medical Aid- 24

Fire- 6

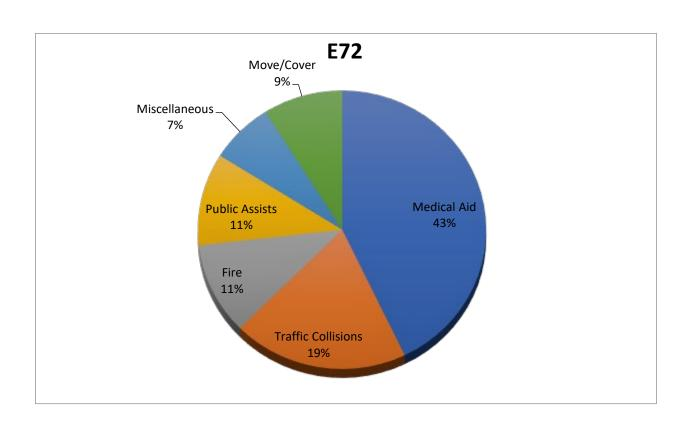
Traffic Collision- 11

Public Assist- 6

Misc- 4

Move/Cover - 5

**CQI Statistics: 2**/2 – 100%



**E72 Monthly Statistics Comparison** 

