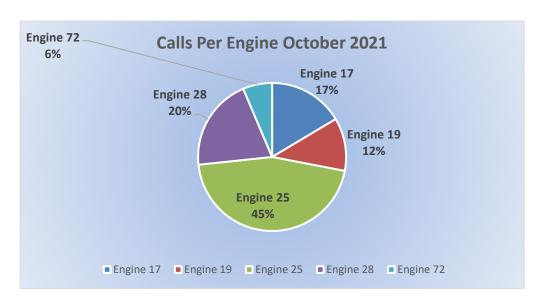
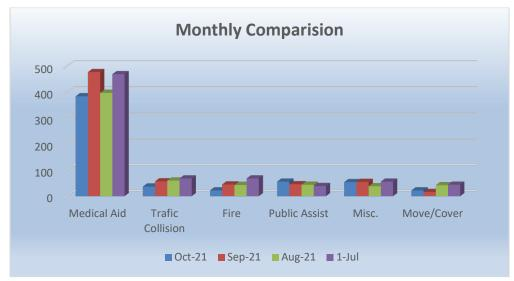


#### Total Calls October 2021

## 632Total Calls

Medical Aid- 398 Fire- 43 Traffic Collision- 60 Public Assist- 44 Misc- 38 Move/Cover - 42







### Station 17 Run Review October 2021

**ENGINE 17:** 98 Total Calls

Medical Aid- 74

Fire- 1

Traffic Collision- 2

Public Assist- 8

Misc- 11

Move/Cover - 2

MEDIC 17: 239 Total Calls

Medical Aid (Including Traffic Collisions)- 117

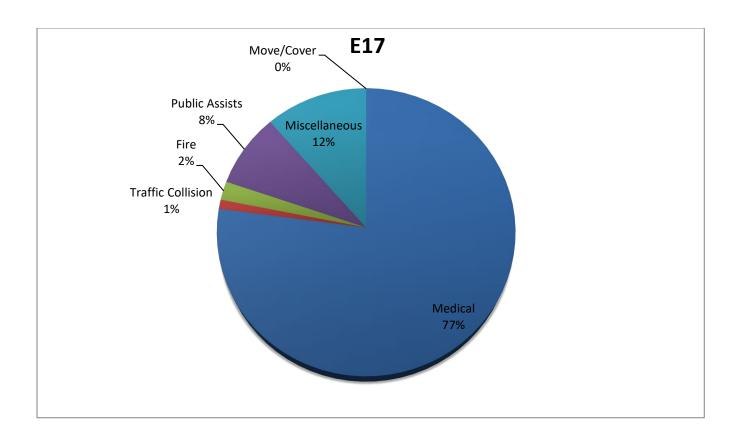
Fire- 2

Transfer- 14

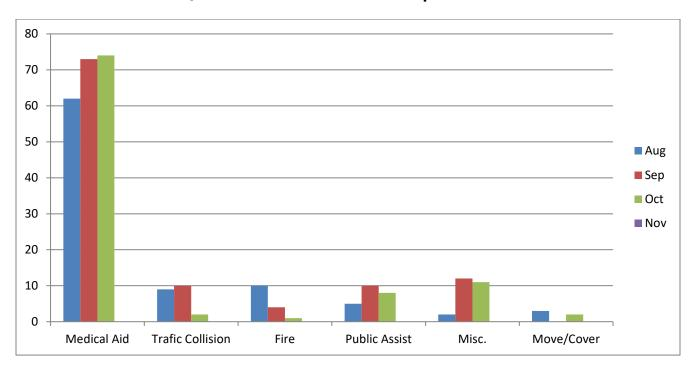
Misc- 1

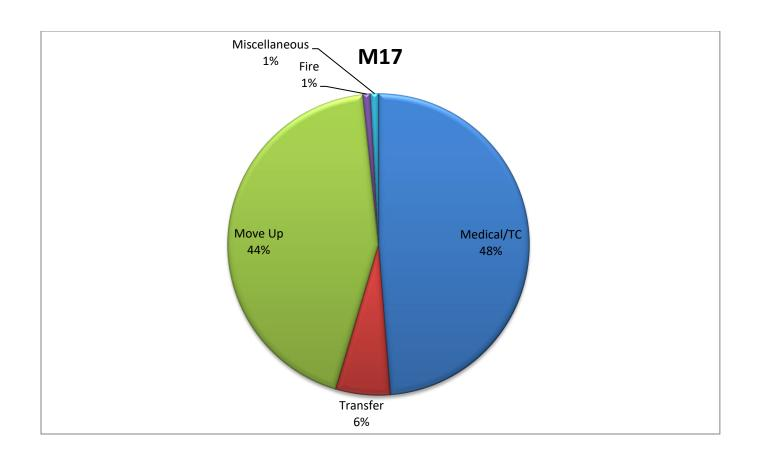
Move/Cover - 105

**CQI Statistics:** 117/117 – 100%

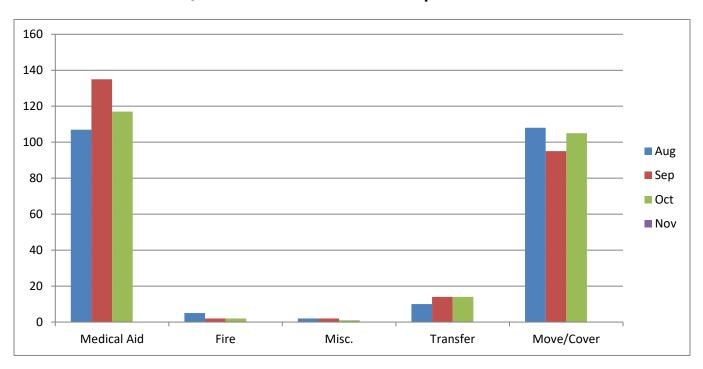


E17 October 2021 Statistics Comparison





## M<sub>17</sub> October 2021 Statistics Comparison





## Station 19 Run Review October 2021

**ENGINE 19:** 69 Total Calls

Medical Aid- 43

Fire- 2

Traffic Collision- 7

Public Assist- 7

Misc-10

Move/Cover - 0

MEDIC 19: 221 Total Calls

Medical Aid- 95

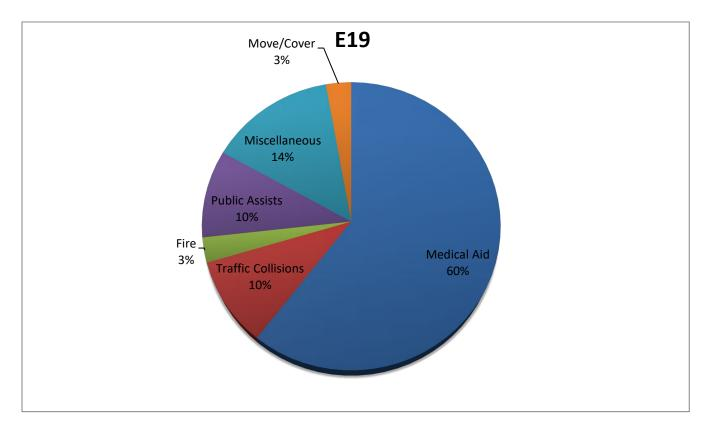
Fire- 3

**Traffic Collision-** 6

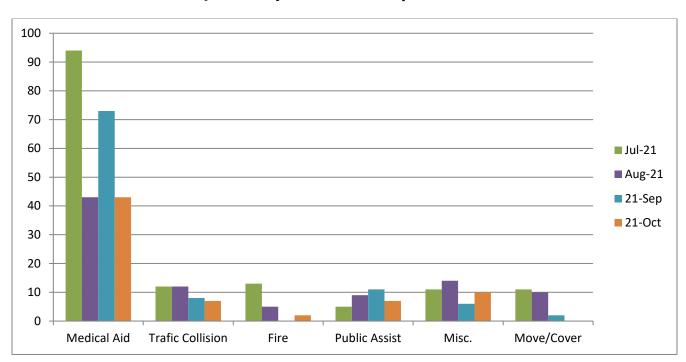
Transfer- 16

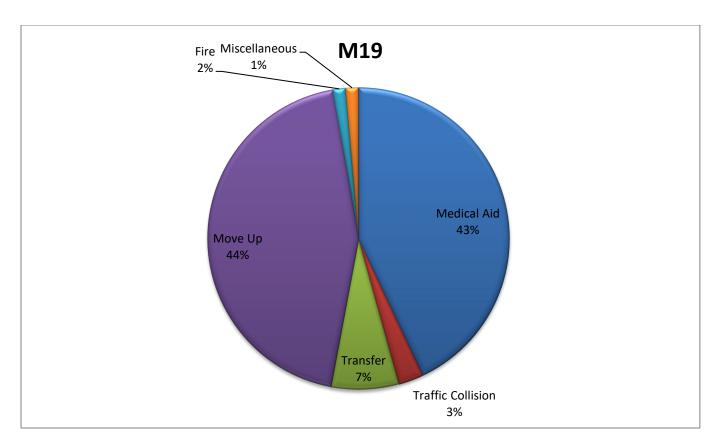
Misc- 3

Move/Cover - 98

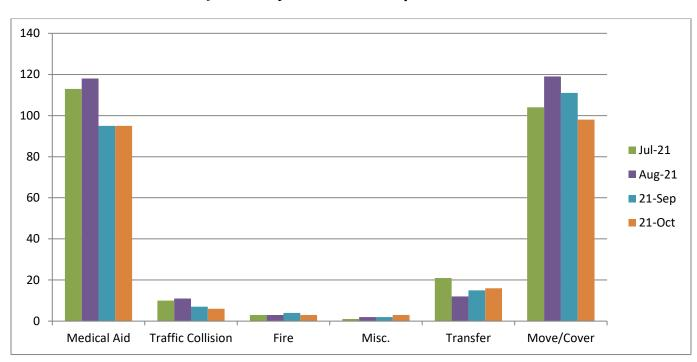


**E19 Monthly Statistics Comparison** 





M<sub>19</sub> Monthly Statistics Comparison





## October 25 Run Review

**ENGINE 25:** 270 Total Calls

Medical Aid- 190

Fire- 5

Traffic Collision- 9

Public Assist- 23

Misc- 20

Move/Cover - 0

MEDIC 25: 305 Total Calls

Medical Aid- 202

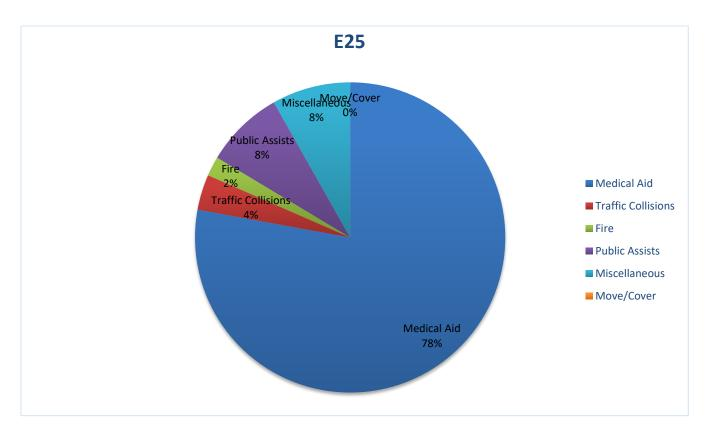
Fire- 5

Traffic Collision- 9

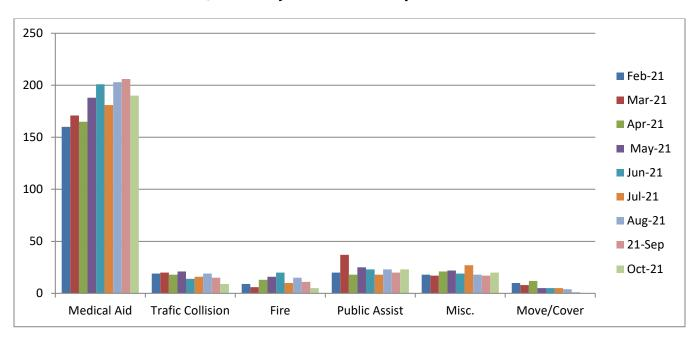
Transfer- 34

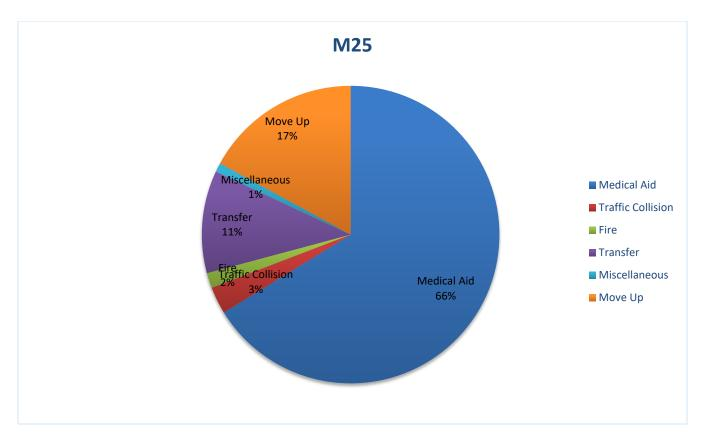
Misc-3

Move/Cover - 52

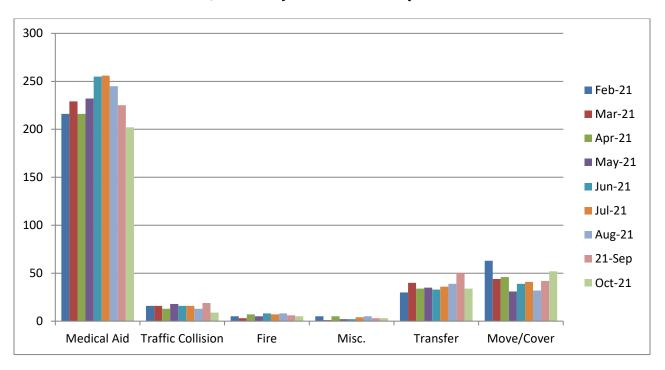


**E25 Monthly Statistics Comparison** 





**M25 Monthly Statistics Comparison** 





#### Station 28 Run Review Oct 2021

ENGINE 28: 121 Total Calls

Medical Aid- 52

Fire- 12

<u>Traffic Collision-</u> 18

Public Assist- 13

Misc- 12

Move/Cover - 9

MEDIC 28: 163 Total Calls

Medical Aid- 139

Fire- 5

**Traffic Collision-** 16

Transfer- 16

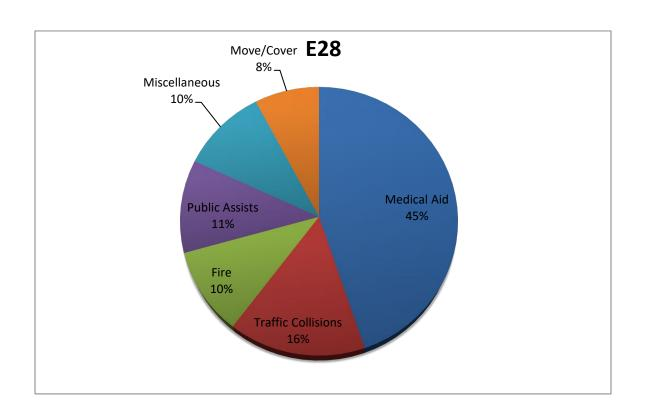
Misc- 2

Move/Cover - 79

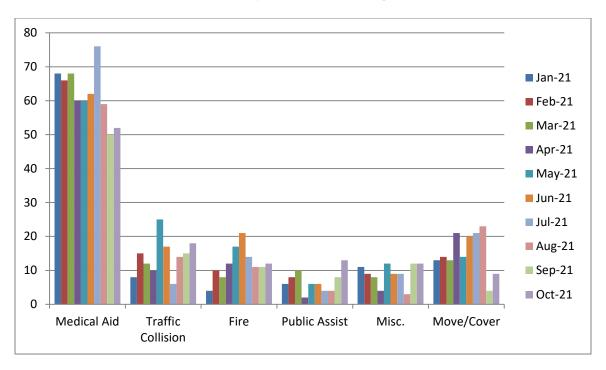
#### **CQI Statistics:**

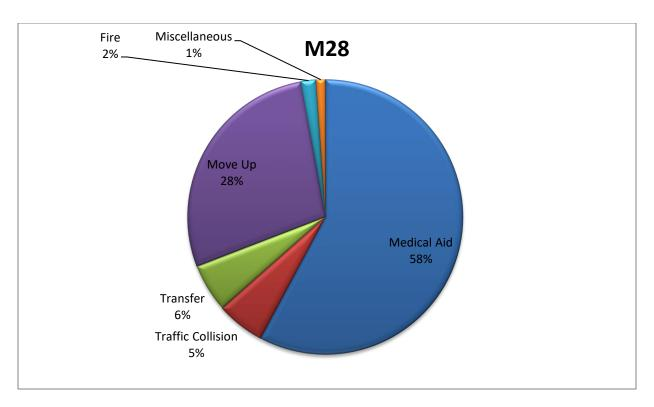
<u>M28</u>: 109/109 – 100%

E28: 4/4-100%

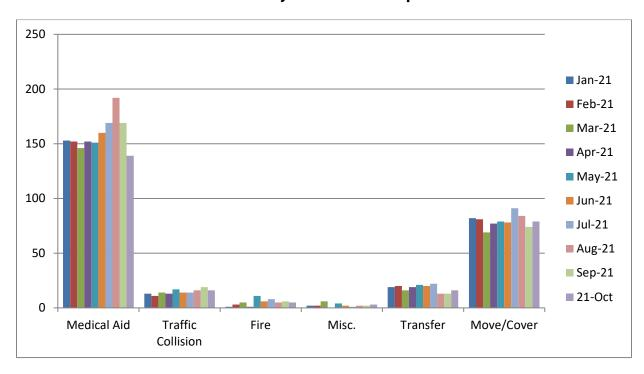


## **E28 Monthly Statistics Comparison**





M<sub>2</sub>8 Monthly Statistics Comparison





# El Dorado County Fire Protection District

#### Station 72 Run Review October

**ENGINE 72:** 38 Total Calls

Medical Aid- 26

Fire- 2

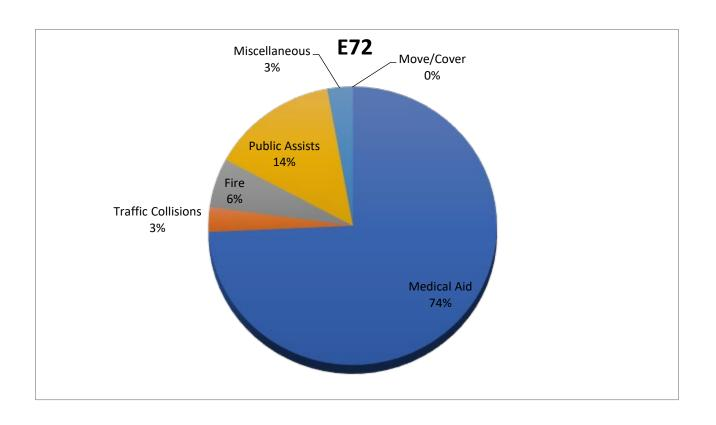
Traffic Collision- 1

Public Assist- 5

Misc- 1

Move/Cover - 0

**CQI Statistics:** 4/4- 100%



**E72 Monthly Statistics Comparison** 

