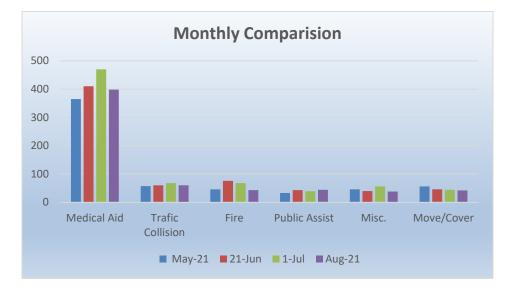


Total Calls August 2021

<u>632Total Calls</u>

Medical Aid- 398 Fire- 43 Traffic Collision- 60 Public Assist- 44 Misc- 38 Move/Cover - 42





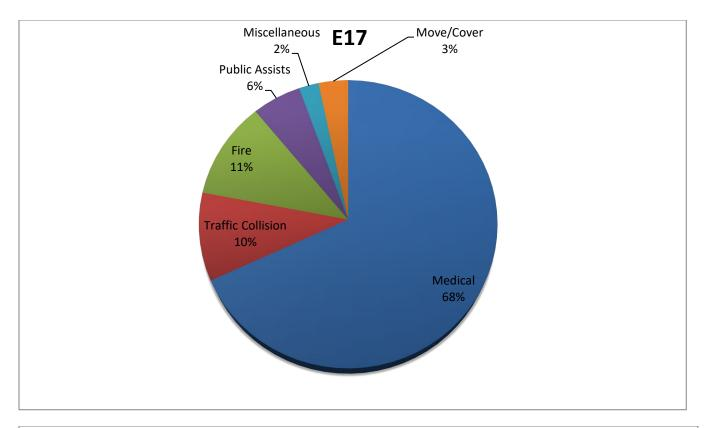


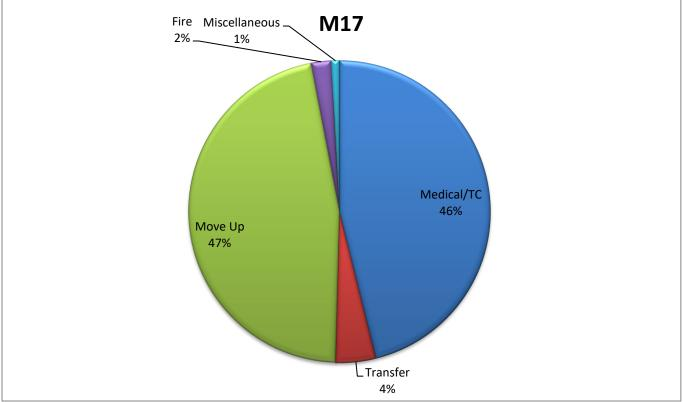
Station 17 Run Review August 2021

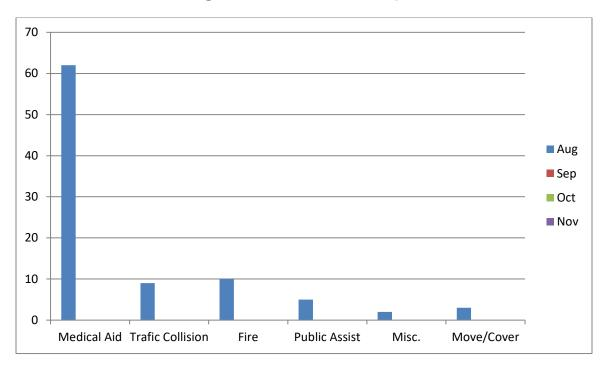
ENGINE 17: 91 Total Calls <u>Medical Aid-</u> 62 <u>Fire-</u> 10 <u>Traffic Collision-</u> 9 <u>Public Assist-</u> 5 <u>Misc-</u> 2 <u>Move/Cover - 3</u>

MEDIC 17: 232 Total Calls <u>Medical Aid (Including Traffic Collisions)</u>- 107 <u>Fire-</u> 5 <u>Transfer-</u> 10 <u>Misc-</u> 2 <u>Move/Cover -</u> 108

CQI Statistics: 80/80 – 100%

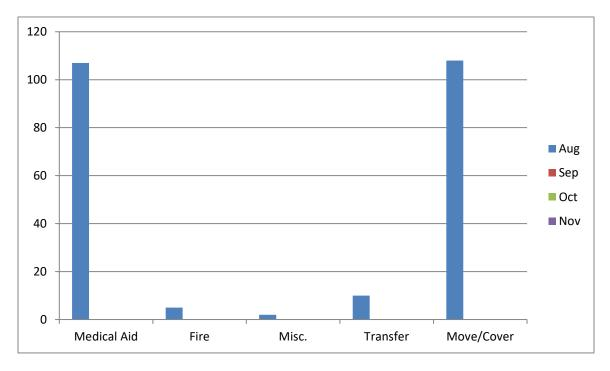






E17 August 2021 Statistics Comparison

M17 August 2021 Statistics Comparison

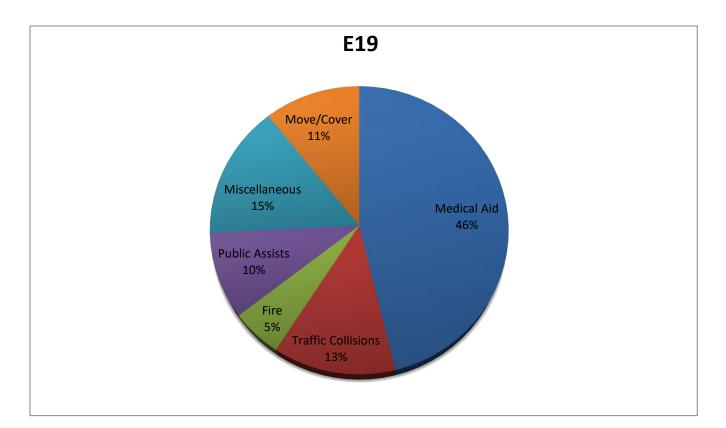


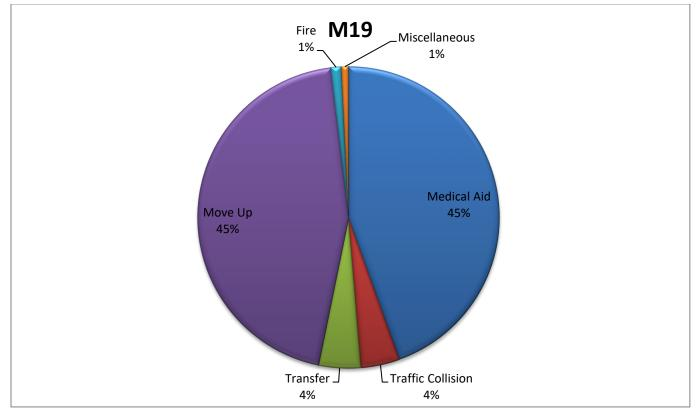


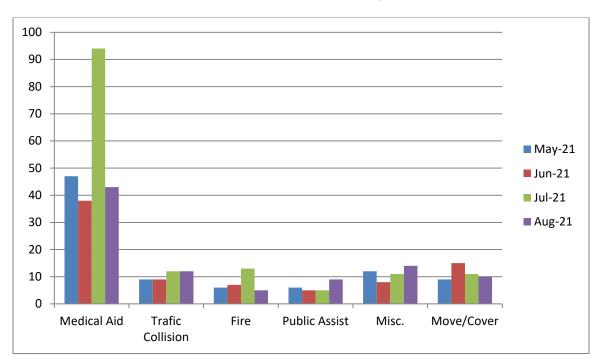
Station 19 Run Review August 2021

ENGINE 19: 91 Total Calls <u>Medical Aid-</u> 43 <u>Fire-</u> 5 <u>Traffic Collision-</u> 12 <u>Public Assist-</u> 9 <u>Misc-</u> 14 <u>Move/Cover -</u> 10

MEDIC 19: 137 Total Calls <u>Medical Aid-</u> 118 <u>Fire-</u> 3 <u>Traffic Collision-</u> 11 <u>Transfer-</u> 12 <u>Misc-</u> 2 <u>Move/Cover -</u> 119

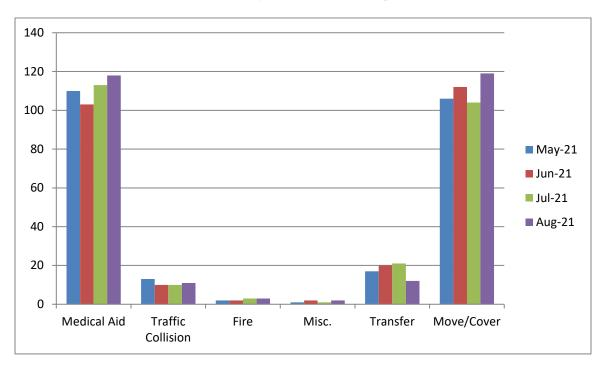






E19 Monthly Statistics Comparison

M19 Monthly Statistics Comparison

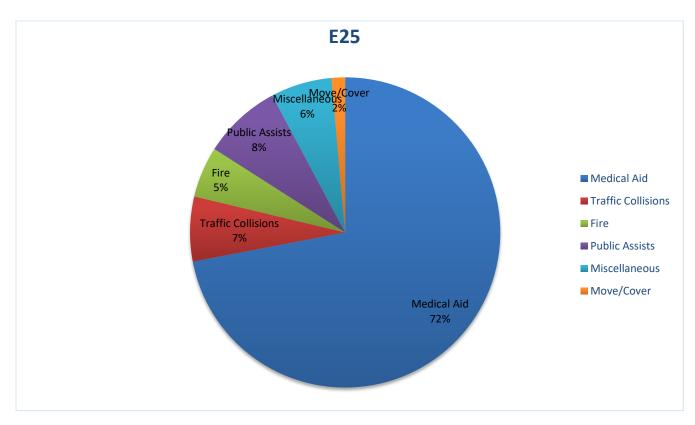


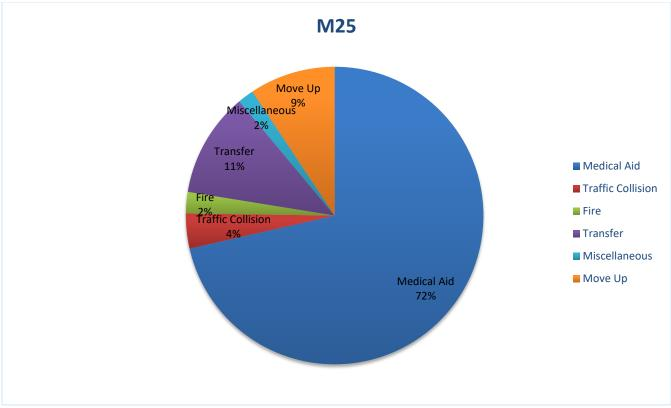


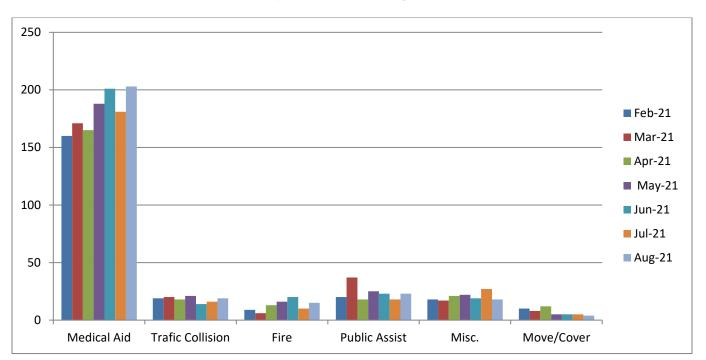
Station 25 Run Review August 2021

ENGINE 25: 282 Total Calls <u>Medical Aid-</u> 203 <u>Fire-</u> 15 <u>Traffic Collision-</u> 19 <u>Public Assist-</u> 23 <u>Misc-</u> 18 <u>Move/Cover -</u> 4

MEDIC 25: 330 Total Calls <u>Medical Aid-</u> 245 <u>Fire-</u> 8 <u>Traffic Collision-</u> 13 <u>Transfer-</u> 39 <u>Misc-6</u> <u>Move/Cover -</u> 32

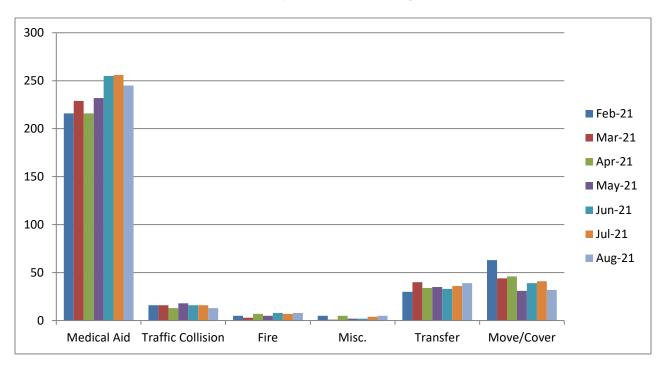






E25 Monthly Statistics Comparison

M25 Monthly Statistics Comparison





Station 28 Run Review August 2021

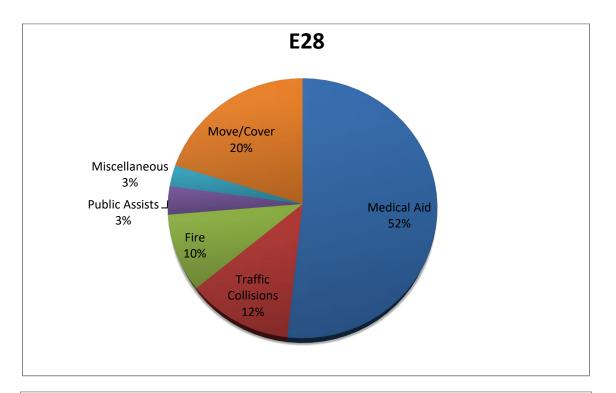
ENGINE 28: 123 Total Calls <u>Medical Aid-</u> 59 <u>Fire-</u> 11 <u>Traffic Collision-</u> 14 <u>Public Assist-</u> 4 <u>Misc-</u> 3 <u>Move/Cover -</u> 23

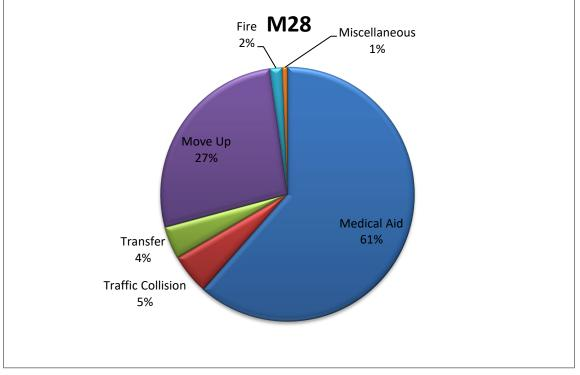
MEDIC 28: 202 Total Calls <u>Medical Aid-</u> 192 <u>Fire-</u> 5 <u>Traffic Collision-</u> 16 <u>Transfer-</u> 13 <u>Misc-</u> 2 <u>Move/Cover -</u> 84

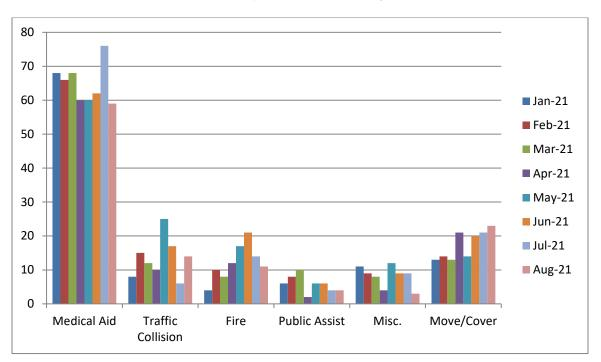
CQI Statistics:

<u>M28</u>: 107/124 - 86%

E28: 4/11-36%

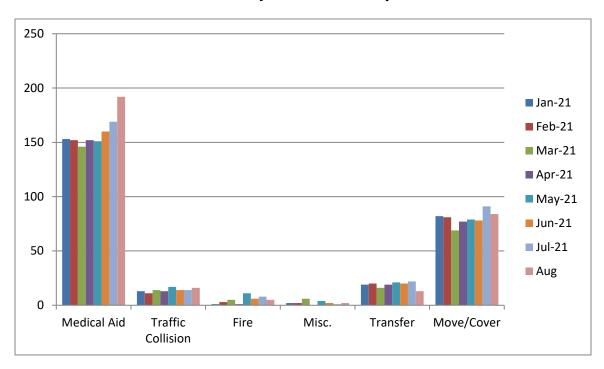






E28 Monthly Statistics Comparison

M28 Monthly Statistics Comparison

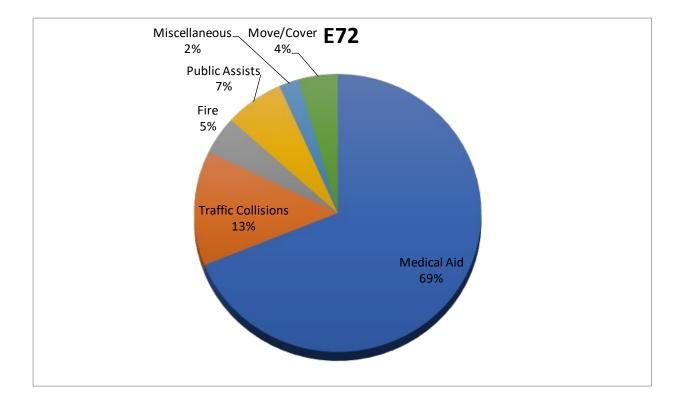




Station 72 Run Review August

ENGINE 72: 45 Total Calls <u>Medical Aid-</u> 31 <u>Fire-</u> 2 <u>Traffic Collision-</u> 6 <u>Public Assist-</u> 3 <u>Misc-</u> 1 <u>Move/Cover -</u> 2

CQI Statistics: 4/4- 100%



E72 Monthly Statistics Comparison

