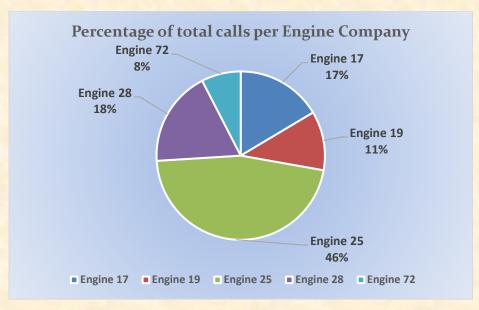
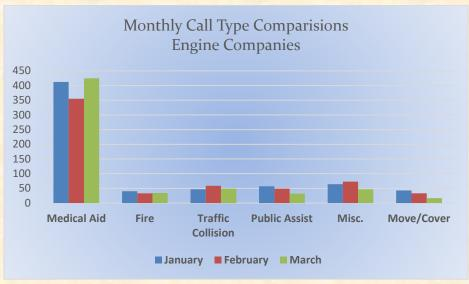


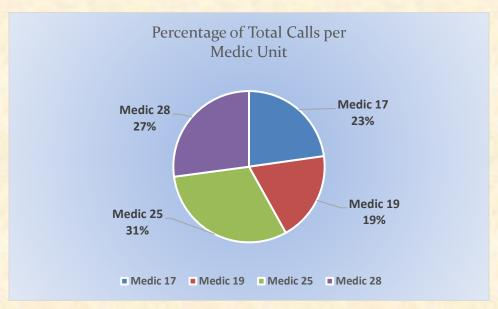
#### Monthly Run Statistics and Call Break Down – March 2022 Engine Companies and Medic Units

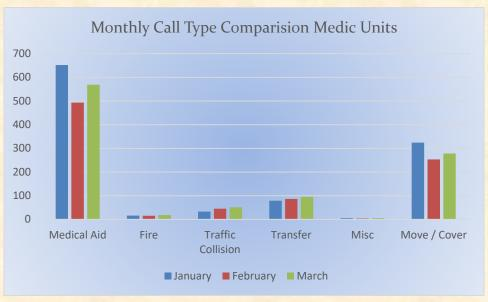
Total Responses for Engine Companies: 608





# Total Responses for Medic Units: 940







#### Station 17 Run Review March 2022

**ENGINE 17:** 100 Total Calls

Medical Aid- 66

Fire- 3

**Traffic Collision-9** 

Public Assist- 7

Misc.- 14

Move/Cover - 1

MEDIC 17: 214 Total Calls

Medical Aid- 84

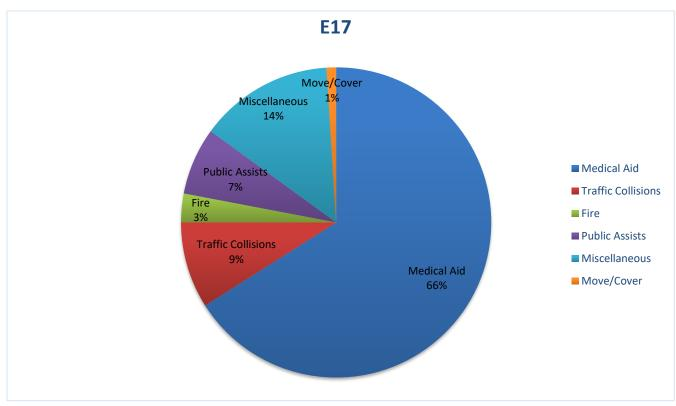
Fire- 2

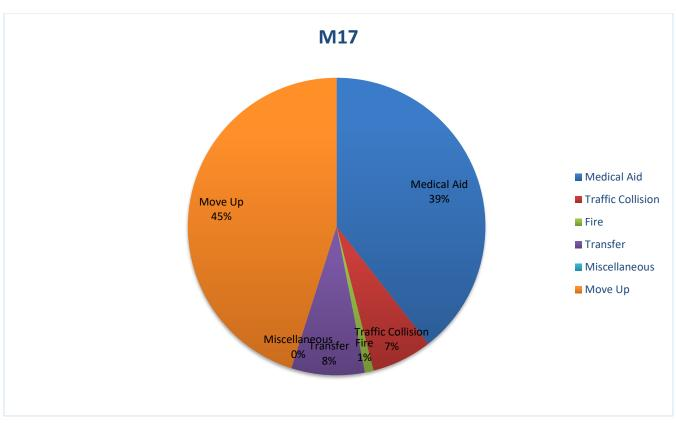
**Traffic Collision-** 14

Transfer- 17

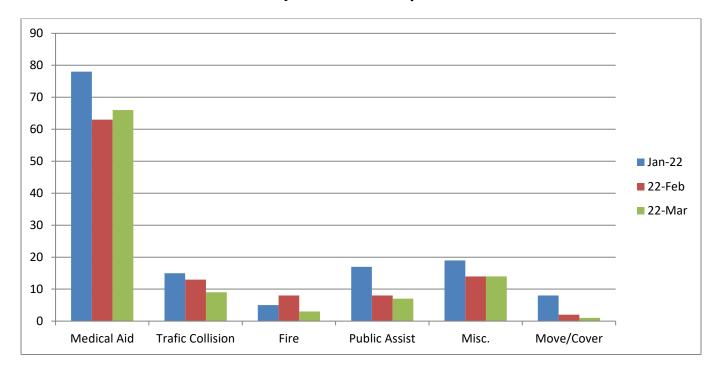
Misc-0

Move/Cover - 97

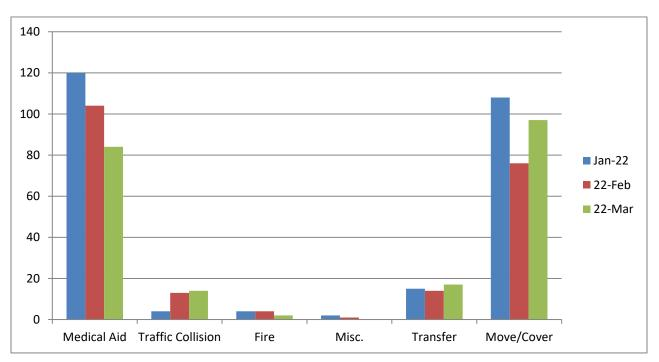




## **E17 Monthly Statistics Comparison**



## M<sub>17</sub> Monthly Statistics Comparison





#### Station 19 Run Review March 2022

**ENGINE 19:** 69 Total Calls

Medical Aid - 40

<u>Fire</u> - 7

Traffic Collision - 8

Public Assist - 2

Misc - 8

Move/Cover - 4

MEDIC 19: 180 Total Calls

Medical Aid - 68

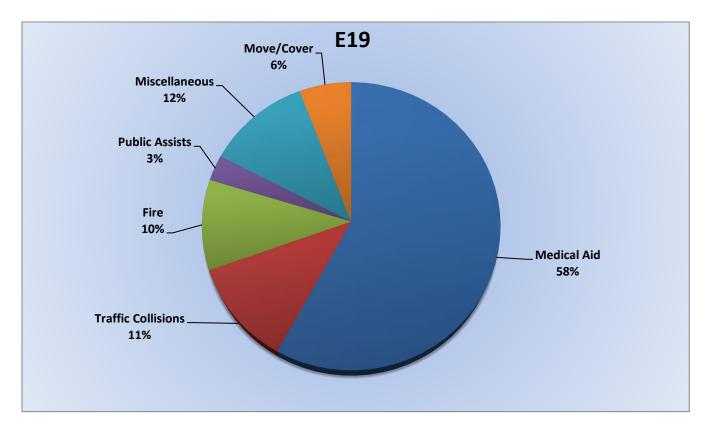
<u>Fire</u> - 3

Traffic Collision - 13

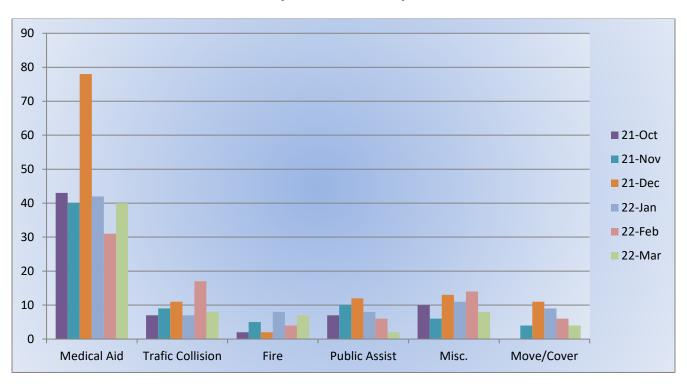
Transfer- 12

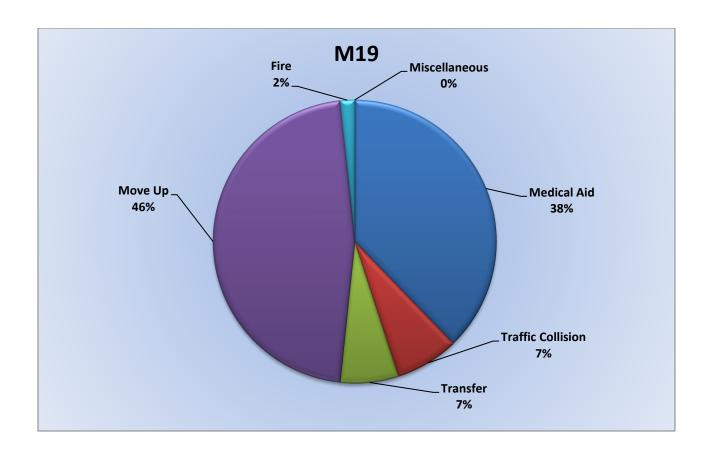
Misc - 0

Move/Cover - 84

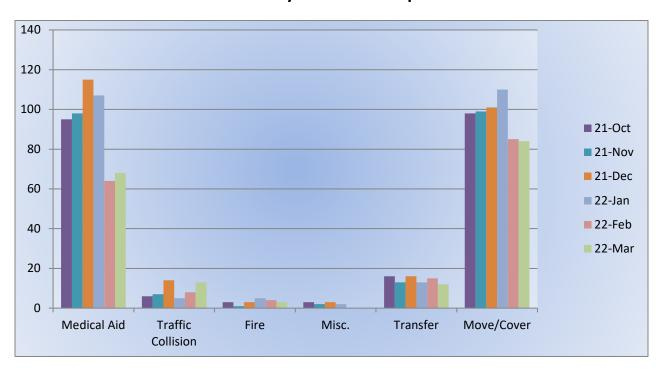


**E19 Monthly Statistics Comparison** 





### **M19 Monthly Statistics Comparison**





#### Station 25 Run Review March 2022

ENGINE 25: 281 Total Calls

Medical Aid- 215

Fire- 9

<u>Traffic Collision-</u> 20

Public Assist- 18

Misc- 12

Move/Cover - 4

MEDIC 25: 291 Total Calls

Medical Aid- 261

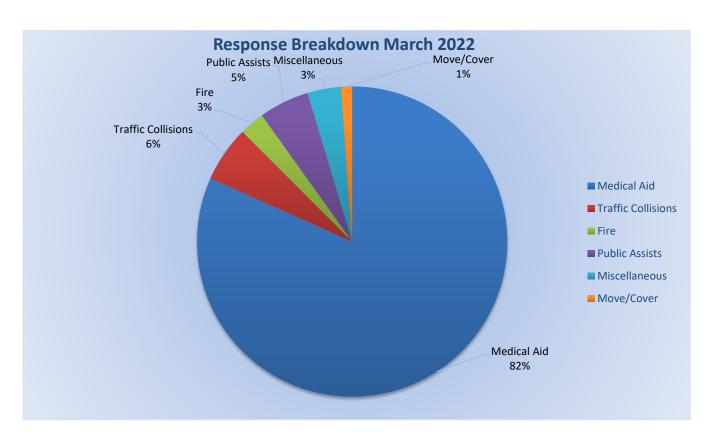
Fire- 7

Traffic Collision- 17

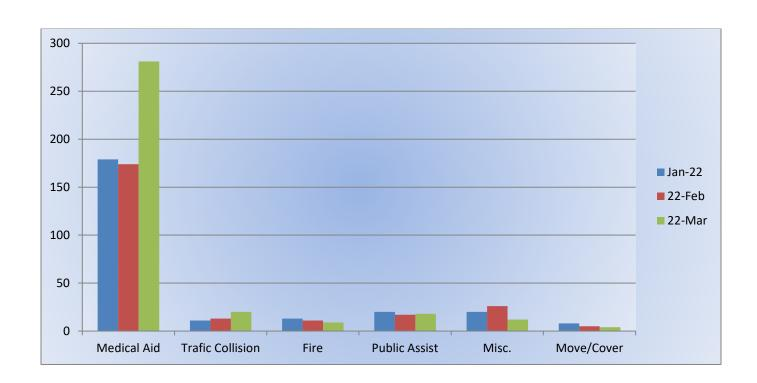
Transfer- 48

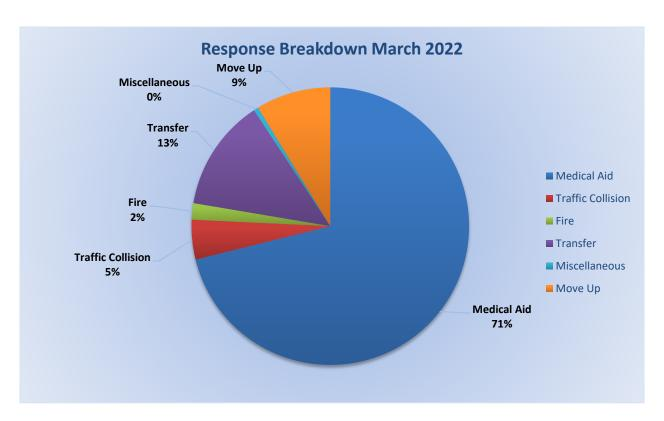
Misc- 2

Move/Cover - 32

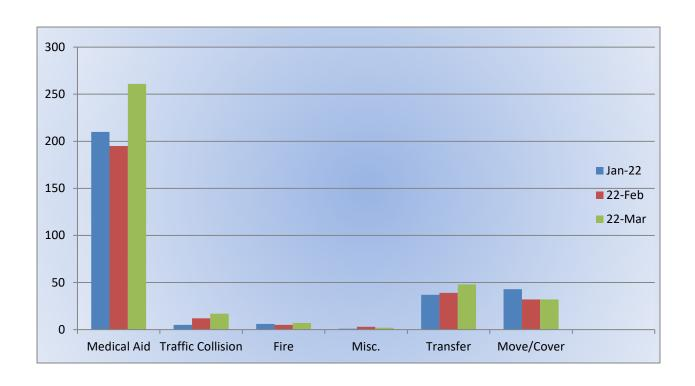


**Engine 25 Monthly Statistics Comparison** 





**M25 Monthly Statistics Comparison** 





#### Station 28 Run Review March 2022

**ENGINE 28:** 112 Total Calls

Medical Aid - 75

Fire - 9

Traffic Collision - 7

Public Assist - 3

Misc - 10

Move/Cover - 8

MEDIC 28: 255 Total Calls

Medical Aid- 156

Fire- 6

**Traffic Collision-** 7

Transfer- 18

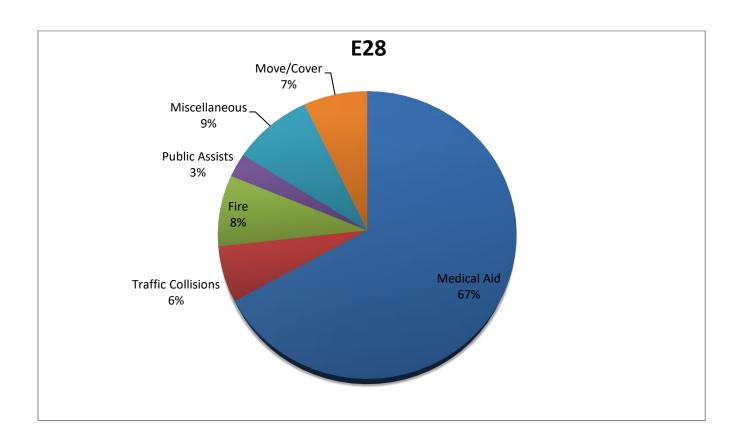
Misc- 3

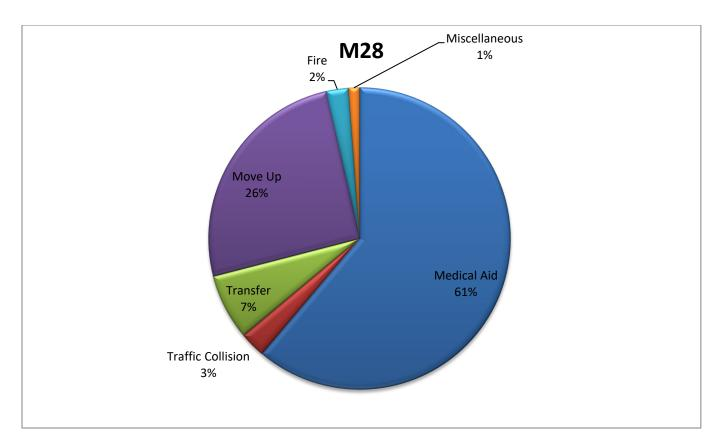
Move/Cover - 65

#### **CQI Statistics:**

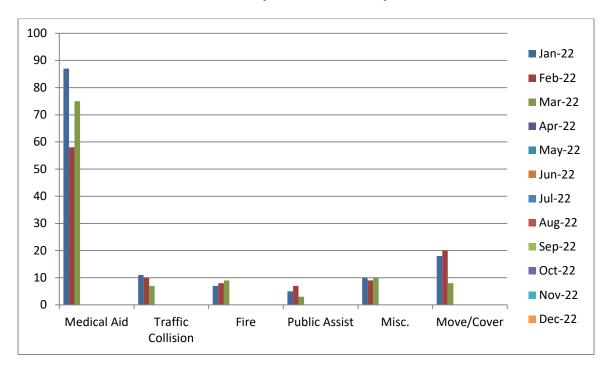
M28: 119/119 - 100%

E28: 5/5-100%

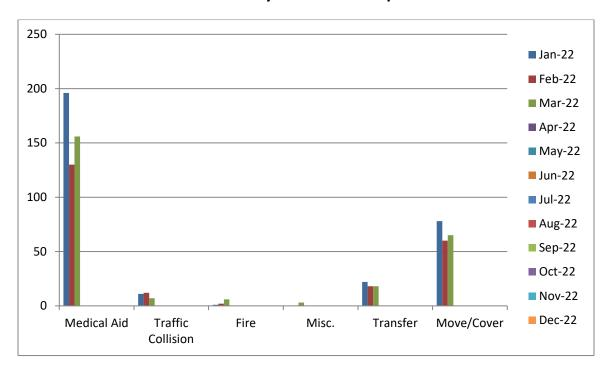




**E28 Monthly Statistics Comparison** 



### **M28 Monthly Statistics Comparison**





#### Station 72 Run Review March 2022

**ENGINE 72:** 46 Total Calls

Medical Aid- 29

Fire- 6

**Traffic Collision-** 5

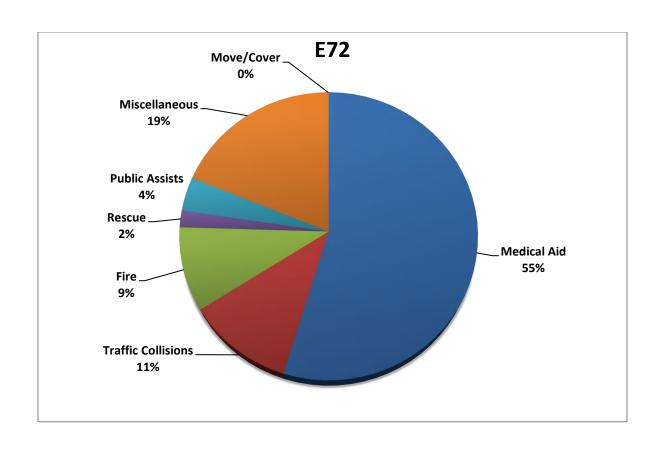
Rescues- 1

Public Assist- 2

Misc- 3

Move/Cover - 0

**CQI Statistics:** 6/6 – 100%



#### **E72 Monthly Statistics Comparison**

